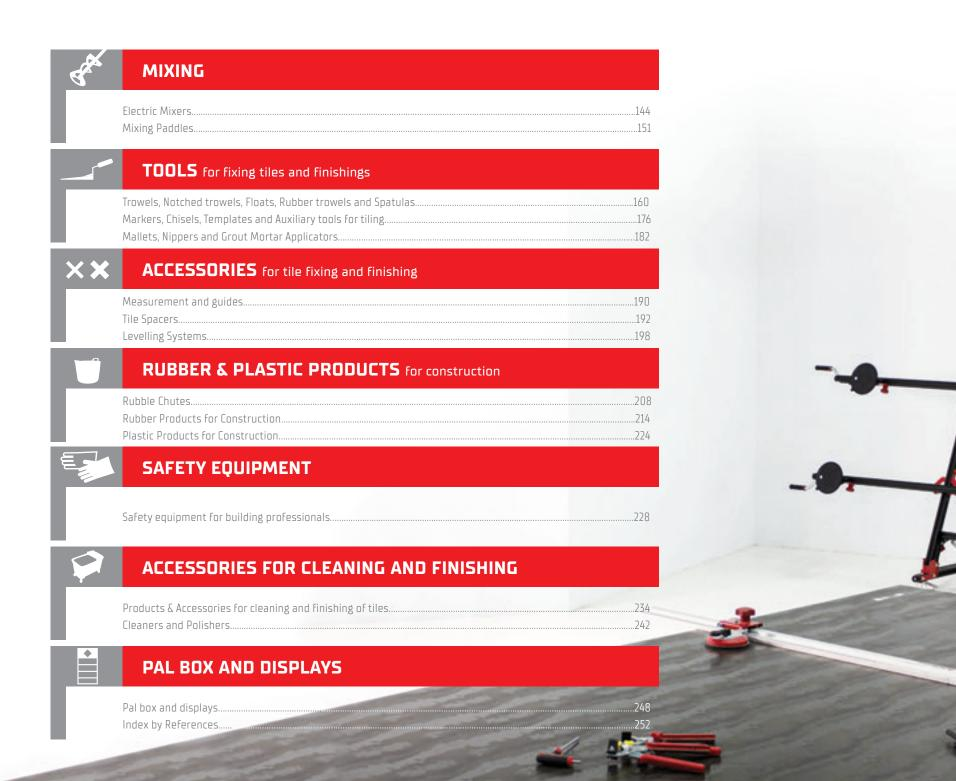





	ABOUT RUBI GROUP	
	Introduction	04
	MANUAL TILE CUTTING	
	Manual Tile Cutters	60
	SLAB SYSTEM. Cutting and handling large-sized tile	
Г	Cutting large tile	74
	ELECTRIC TILE CUTTING	
	Electric cutters and mitre saws Circular Saw and Vacuum Cleaner	
$\odot$	DIAMOND BLADES	
Г	Dry cutting diamond blades Wet cutting diamond blades	
	DRILLING	
Г	Tools for drilling ceramic tile, stoneware, marble, granite and other materials	126
	GRINDING & POLISHING	
Г	Grinding wheels and blades	





# BUILDING THE FUTURE TOGETHER





1ST WORKSHOP
RUBI. BARCELONA



NEW HEADQUARTERS **RUBÍ, BARCELONA** 

1982



RUBI ITALIA I**TALIA** 

1990



RUBI FRANCE FRANCIA



RUBI GROUP TIMELINE

Right from the start, the RUBI Group has had a clear international focus which is reflected in the continuous expansion of the brand around the world.

1951

1962

FIRST FACTORY
RUBÍ, BARCELONA



1984

RUBI PORTUGAL **PORTUGAL** 



1996

NEW WAREHOUSES RUBI, BARCELONA



1999

RUBITOOLS USA **EEUU** 



The RUBI Group was founded in Rubí, Barcelona, thanks to the invention of the first manual cutter for hydraulic mosaic tiles by the Boada brothers in 1951. This new tool, which was given the name RUBI, served as a launch pad for the development of a solid business group specialising in the design, manufacture and distribution of machinery and tools for cutting, installing and maintaining ceramic tiles.

Today the RUBI brand has a presence in more than 120 countries, thanks to an important network of subsidiaries and branches all over the world.

Our mission is to provide outstanding solutions for construction professionals, through the design, manufacture and distribution of tools and equipment, which ensure maximum efficiency, cost-effectiveness and safety for optimal ceramic tile laying, thereby maintaining the identity of the Boada brothers as well as our own corporate legacy so that we can all build a better future together.



RUBI DEUTSCHLAND ALEMANIA



REINO UNIDO & IRLANDA



RUBI POLSKA **POLONIA** 



RUBI CANADA CANADA



GERMANS BOADA MEXICO SA DE CV **MÉXICO** 



2000 2005 2006 2013 2016

2001

PRODUCTION AND LOGISTICS CENTRE TARRAGONA, ESPAÑA



SUZHOU RUBI TECHNOLOGIES

2005

CHINA



RUBI BENELUX BV. Benelux

2007



RUBI KANGURO SL ...

2014





# 70 YEARS OF EXPERIENCE

At the RUBI Group we are celebrating our 70th anniversary. It has been 70 years since the first approved patent for the invention of the manual cutter named the "RUBI® mosaic and tile cutter".

Over these 70 years both the brand and the RUBI Group have evolved in a multitude of ways:

From two brothers to more than 550 people and 11 subsidiaries all over the world.

From inventors to constant innovation, high-quality products and excellence.

From Rubí (Barcelona) to more than 120 countries across 5 continents.

From the first manual cutter in history to more than 1,000 products encompassing all five phases of tiling.








### **RUBI® PRODUCTS**

# CONSTANT TECHNOLOGICAL INNOVATION

As a leader in the tile installation tool sector, the RUBI Group is constantly developing new solutions in line with market trends and the needs of professionals, always placing the professional fitter at the centre of our strategy. With more than 50 patented products, the company has established itself as a clear technological leader thanks to its firm commitment to research, innovation and design. This technological capability ensures that RUBI's products help define the quality standards of the market.









1999



**SILVER TROPHY** TROPHÉE DU **BATIMAT DESIGN** POCKET MANUAL CUTTER



TS-PLUS MANUAL CUTTER



**SLIM CUTTER** 

2013

2010



**ZERO-DUST SYSTEM** TZ MANUAL FOR ELECTRIC CUTTERS **CUTTER** 

2016

2017



ADIFAD/FAD DELTA AWARD SELECTION TILE LEVEL QUICK



2020

2019

2001
ADIFAD HONOURABLE MENTION DELTA AWARD RUBIFLEX ERGONOMIC HANDLE

2001

**BRONZĘ TROPHY** TROPHÉE DU **BATIMAT DESIGN** ELECTRIC CUTTER DIAMANT ND-125

2005

2003



LEVELLING SYSTEM

TILE LEVEL

**ELECTRIC CUTTER DU-200 EVO** 

2016

2015



GROUT **SCRAPER** RUBISCRAPER



#### ADIFAD/FAD DELTA AWARD SELECTION TZ MANUAL CUTTER

2018

2018







The RUBI Group has three production centres: Alicante (Spain), Santa Oliva (Spain) and Suzhou (China). They are all equipped with the latest production and logistics technology to ensure that we obtain high-quality products and a shipping service which minimises delivery times.

The Santa Oliva centre is divided into four industrial units which hold the production lines, the quality and after-sales service departments, the automated warehouses and, finally, the picking and transport area.









# INTERNATIONAL DISTRIBUTION AND CUSTOMER SERVICE

RUBI IS RUBI ALL OVER THE WORLD

Our main production and logistics centre in Santa Oliva (Tarragona, Spain) covers a surface area of 27,000m² and is equipped with the most advanced technology for logistics management. Moreover, thanks to the innovative SRT centre (Suzhou, China) we guarantee the stock availability of our products throughout the different geographical areas in which we operate, meeting demanding service level ratios. Our after-sales service is in addition based on our wide technical service network. Thanks to this extensive network, we can offer an efficient and close-at-hand service. Our service standard ensures 24-hour technical assistance, by means of our official channels:







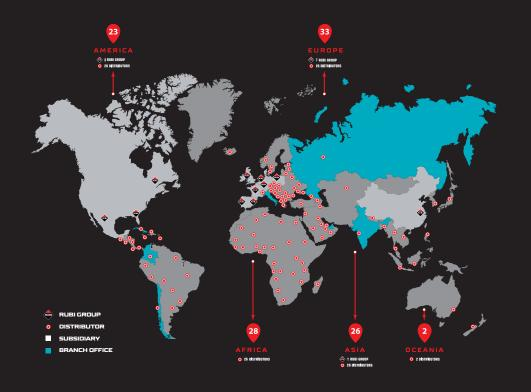
www.rubi.com

aftersales@rubi.com

+34 936 80 65 00







120.000 m<sup>2</sup> of facilities worldwide.

11 subsidiaries.

+120 countries.

58 patents.

+550 people on the RUBI Team.







### RUBI RUBI CLUB

The RUBI CLUB is the international meeting point for thousands of professionals from the world of ceramic tiles, with exclusive campaigns and incentives for tiling professionals.

The platform presents a whole range of content, services and utilities available in both the mobile app and desktop versions.

THE EXCLUSIVE PORTAL FOR TILING PROFESSIONALS







TURN YOUR TOOLS INTO CASH



EXCLUSIVE PROMOTIONS AND NEW DEVELOPMENTS



FREE PASSES TO TRADE FAIRS AND EVENTS





CERTIFIED TRAINING FOR RUBI
PRODUCTS



CONTESTS AND PRIZE DRAWS EXCLUSIVELY FOR MEMBERS

# RUBICLUE





DOWNLOAD
THE APP
AND START
ENJOYING
ALL IT HAS TO
OFFER

rubi.com













### **ACTIVE** LISTENING

TO THE NEEDS OF PROFESSIONALS At RUBI we have spent 70 years helping building professionals around the world in their day-to-day tasks, accompanying them and providing them with the necessary tools to make their work safer, more efficient and more cost-effective.

RUBI is therefore committed to developing and updating our communication channels with the end users and suppliers in order to identify their needs, collect their suggestions and resolve their queries.






















### TRAINING

# A FUNDAMENTAL PILLAR OF RUBI'S VALUE PROPOSITION



FOLLOW US ON OUR YOUTUBE CHANNEL TO SEE ALL THE TRAINING VIDEOS

The RUBI Team is committed to training tiling professionals with the aim of enabling them to carry out their work with maximum safety and efficiency. For this reason, our Product Training team provides training all over the world every year and we receive hundreds of professionals every year at the Construction Training School located in the Santa Oliva logistics centre (Tarragona, Spain). We actively collaborate with schools and professional associations throughout the world with the aim of professionalising the sector through training courses.

In addition, we are committed to internal training as a cornerstone for promoting the professional and personal development of our teams in highly competitive markets and international environments.









### OUR GOAL

## BETTER PROFESSIONALS. BETTER SPACES.

The RUBI Group works with a sustainable development model, which respects the environment and prioritises equal opportunities. Therefore, in line with the Group's "Better professionals. Better spaces" goal, we are committed to a range of social responsibility initiatives in accordance with the SDGs developed by UNESCO.

"Environmental and sustainability policies should be the obligation of the RUBI Team. Only in a fairer, more equal and more sustainable world can we continue growing and working together with society and our environment."

Josep Munné, General Manager at RUBI Group









# MANUAL TILE CUTTING

Manual tile cutters

Manual tile cutter accessories

Manual cutters for building materials







(o)

XX



### **SELECTION TABLE**





inch

61"

49 3/16"

36 <sup>5/8</sup>"

cm

155

125

TZ

TX-MAX



inch

61"

49 3/16"

36 <sup>5/8</sup>"

40"

28"

cm

155

125

93

102

71

TZ

ΤQ

TX-MAX

TR-MAGNET



cm

155

125

102

TZ

TP

ΤQ

BASIC

TX-MAX

TR-MAGNET

inch

61"

40"

28"



ш	
VE	
2	

PROFESSIONAL USE

OCCASIONAL USE

ADJUSTABLE FROM 0° - 45°

45°
FIXED 0° / 45°
LIVED 0 / 47

450
FIXED 0° / 45°
MINITING IIII

ADJUSTABLE FROM 0° - 45°

45°
FIXED 0° / 45°

FIXEU U° / 45°	
Aminimimimimi	
450	
113	
V	
FIXED 0° / 45°	
רד / טמואוו	

				_				
			TS-MAX	75	29"	TS-MAX	75	29"
			SPEED-MAGNET	92	36"	SPEED-MAGNET	92	36"
TZ	155	61"	TZ	155	61"	TZ	155	61"
TX-MAX	125	49 3/16"	TX-MAX	125	49 3/16"	TX-MAX	125	<b>49</b> 3/16"
TP	93	36 <sup>5/8</sup> "	TP	93	36 <sup>5/8</sup> "	TP	93	36 <sup>5/8</sup> "
TR-MAGNET	71	28"	TR-MAGNET	71	28"	TR-MAGNET	71	28"
TQ	102	40"	TQ	102	40"	TQ	102	40"
TS-MAX	75	29"	TS-MAX	75	29"	TS-MAX	75	29"
SPEED-MAGNET	92	36"	SPEED-MAGNET	92	36"	SPEED-MAGNET	92	36"
			SPEED-N	92	36"	SPEED-N	92	36"
			FAST	85	35"	FAST	85	35"
			STAR PLATINUM	63	24"	STAR PLATINUM	63	24"
			STAR	63	24"	STAR	63	24"
CDEED II		7/11	CDEED N			COPPO II		7.00
SPEED-N	92	36"	SPEED-N	92	36"	SPEED-N	92	36"
FAST	85	35"	FAST	85	35"	FAST	85	35"
STAR PLATINUM	65	26"	STAR PLATINUM STAR	63 63	24" 24"	STAR PLATINUM  STAR	63 63	24" 24"
			POCKET		20 1/16"	POCKET		20 1/16"
			PRACTIC	51 61	24 1/16"	PRACTIC	51 61	24 1/16"
			PRALIIL	01	24 1/10	PRACTIC	91	Z4 1/10





### **TECHNICAL SPECIFICATIONS**

	MAX	MAX 🔷	MAX			
T7	155 cm	110 x 110 cm	3-21 mm	1500 kg		33 kg
TZ	61 1/16"	<b>43</b> 5/16 <b>x 43</b> 5/16"	1/8-13/16"	3307 Lb	-	73 Lb
TX-MAX	125 cm	85 x 85 cm	3-21 mm	1200 kg		26 kg
I X-MAX	49 3/16"	<b>33</b> <sup>7/16</sup> <b>x 33</b> <sup>7/16</sup> "	1/8-13/16"	2646 Lb		57 Lb
TR-MAGNET	71 cm	50 x 50 cm	3-15 mm	800 kg		15,5 kg
I K-MAUNEI	27 15/16"	20 x 20"	1/8-9/16"	1764 Lb		34.2 Lb
TQ	102 cm	70 x 70 cm	5-15 mm	800 kg	16,8 kg	
ıų	40 3/16"	<b>27</b> <sup>9/16</sup> <b>x 27</b> <sup>9/16</sup> "	3/16 - 9/16"	1764 Lb	37 Lb	
TP-S	125 cm	85 x 85 cm	5-20 mm	1000 kg	15.9 kg	
IP-5	49 3/16"	<b>33</b> <sup>7/16</sup> <b>x 33</b> <sup>7/16</sup> "	3/16-13/16"	2205 Lb	35.1 Lb	
TP-T	125 cm	85 x 85 cm	5-20 mm	1000 kg	15.9 kg	_
IP-I	49 3/16"	<b>33</b> <sup>7/16</sup> <b>x 33</b> <sup>7/16</sup> "	3/16-13/16"	2205 Lb	35.1 Lb	
TS-MAX	75 cm	53 x 53 cm	6-15 mm	800 kg	_	15,1 kg
13-MAA	29 1/2"	<b>20</b> <sup>7/8</sup> x 20 <sup>7/8</sup> "	1/4-9/16"	1764 Lb		33.3 Lb
SPEED MAGNET	92 cm	65 x 65 cm	3-15 mm	800 kg	12 kg	16,5 kg
JPEED MAUREI	36 <sup>1/4</sup> "	25 <sup>9/16</sup> x 25 <sup>9/16</sup> "	1/8-9/16"	1764 Lb	26 Lb	36.4 Lb
SPEED-N	92 cm	65 x 65 cm	5-15 mm		11 kg	15.9 kg
JPEED-N	36 <sup>1/4</sup> "	<b>25</b> <sup>9/16</sup> <b>x 25</b> <sup>9/16</sup> "	3/16 - 9/16"		24 Lb	35 Lb
FAST	85 cm	60 x 60 cm	12 mm	_	7,5 kg	8.5 kg
IVOI	33 7/16"	24 x 24"	1/2"		16.5 Lb	18.7 Lb
STAR PLATINUM	65 cm	45 x 45 cm	12 mm	_	4,8 kg	6 kg
JIAK PLAHINUM	25 <sup>9/16</sup> "	<b>17</b> <sup>11/16</sup> <b>x17</b> <sup>11/16</sup> "	1/2"		10.6 Lb	13.2 Lb
STAR	63 cm	45 x 45 cm	12 mm		4,3 kg	6,5 kg
JIAK	25 9/16"	<b>17</b> <sup>11/16</sup> <b>x17</b> <sup>11/16</sup> "	1/2"		9.5 Lb	14.3 Lb
POCKET	51 cm	36 x 36 cm	12 mm		3.4 kg	3.9 kg
POCKEI	20 <sup>1/16</sup> "	<b>14</b> <sup>3/16</sup> <b>x14</b> <sup>3/16</sup> "	1/2"		7.5 Lb	8.6 Lb
PRACTIC	61 cm	43 x 43 cm	10 mm		4,9 kg	
PRACTIC	24 1/16"	<b>16</b> <sup>15/16</sup> <b>x16</b> <sup>15/16</sup> "	3/8"		10.8 Lb	
BASIC	61 cm	43 x 43 cm	10 mm		3,5 kg	
אוכאם	24 1/16"	<b>16</b> <sup>15/16</sup> <b>x16</b> <sup>15/16</sup> "	3/8"		7.7 Lb	

The information corresponds to the largest model of each machine.



##

**⊙** 

XX







### For intensive cutting of all types of ceramic and porcelain tiles.



- Powerful breaking system (up to 1.500 kg), operable with just one hand.
- 2 Accurate with soft slider movements.
- 3 Large cutting capacity, up to 21mm thickness. Ideal for large format tiles\*.
- Robust with a foldable structure for high strength and easy transportation.
- Excellent performance breaking system: Clean cuts with soft
- · Robust chassis, guides and breaking system.
- · Swivel square with central pivot for fast and accurate measurements in angle cutting.
- · Adjustable lateral stop for repetitive cuts.
- · Support base for excellent tile placement.
- Easy to transport: rubber wheels with bearings and handle.
- · Interchangeable scoring wheels ranging from 0 8mm -22mm.
- · Includes 0 8 mm SILVER and 0 22 mm EXTREME scoring wheels. Reinforced textile bag for transport and protection.
- · On models 1300/1550:
- -The reinforced textile bag of these models includes 2 built-in wheels.

	Accessories
Des	Ref. 18980 Maintenance Kit

























	REF		Ø			~~	Å		
TZ-850	17952	$\checkmark$	33 7/16"	24x24"	1/8-13/16"	3307 Lb	49.4 Lb	1	12
12 030	1/7JZ		85 cm	60x60 cm	3-21 mm	1500 kg	22.4 kg	1	
TZ-1020	17951	$\checkmark$	40 3/16"	27 9/16x27 9/16	1/8-13/16"	3307 Lb	54.2 Lb	1	12
12-1020			102 cm	70x70 cm	3-21 mm	1500 kg	24.6 kg	1	12
TZ-1300	17057	-1	51 3/16"	35 7/16x35 7/16'	1/8-13/16"	3307 Lb	66 Lb	1	9
17-1300	17953	V	130 cm	90x90 cm	3-21 mm	1500 kg	30 kg	1	9
T7-1550	17954	2/	61 1/16"	43 5/16x43 5/16	' 1/8-13/16"	3307 Lb	73 Lb	1	4
17-1330		٧	155 cm	110x110 cm	3-21 mm	1500 kg	33 kg	1	0

<sup>\*</sup>Some materials with a thickness greater than 15 mm may be difficult to cut manually due to physical characteristics, internal tensions and/or finish. We recommend making sample cuts to determine product compatibility and alternatively suggest cutting these types of material using an electric tile cutter.

































### **TX-MAX**



For professional cutting of all types of ceramic tile, ideal for porcelain stoneware and extruded stoneware.









TX-710 MAX TX-1020 MAX TX-1250 MAX

















	REF		<u> </u>	$\Leftrightarrow$		~	Å		
	17909	2/	27 15/16"	20x20"	1/8-13/16"	2646 Lb	29.3 Lb	1	10
		V	71 cm	50x50 cm	3-21 mm	1200 kg	13.3 kg	1	10
	17915	2/	40 3/16"	27 9/16x27 9/16"	1/8-13/16"	2646 Lb	42.8 Lb	1	10
		٧	102 cm	70x70 cm	3-21 mm	1200 kg	19.4 kg	1	10
	17021	2/	49 3/16"	33 7/16x33 7/16"	1/8-13/16"	2646 Lb	57 Lb	1	10
17921	1/921	٧	125 cm	85x85 cm	3-21 mm	1200 kg	26 kg	1	10


<sup>\*</sup> There are some materials over 15mm thick which, due to their physical properties, possible inner or surface tensions, are difficult to cut manually. It is recommended to make some sample cuts to determine the compatibility of the product.

- Highly precise scoring.
- 2 Entire system highly efficient.
- 3 Reinforced components. Heavy duty.
- 4 High breaking power (1,200 kg) MASTER POWER. One-handed operation.
- · Head with extra-long aluminium sliders with "self-lubricating" friction bearings.
- · Portable breaker with aluminium pressure pad, equipped with plastic protector to avoid marking delicate surfaces. Better visibility of the scoring and cutting zone.
- · The pressure pad is locked by a ratchet mechanism and is unlocked by the trigger, allowing one-handed scoring and breaking for faster use. Increases performance with both thin and thick materials.
- · Injected-aluminium base, reinforced with a central rib, for increased strength.
- · Floating tables and supplementary arms for large-size ceramic tile, increases cutting stability.
- · Rotating square, with central pivot point and lateral end stop. Greater precision in angle cuts.
- · Handle with soft grip for better ergonomics and comfort.
- Equipped with 0 8 mm SILVER and 0 22 mm EXTREME scoring wheels. Compatible with the entire plus line of scoring wheels.
- · Includes a carrying case (the 1250 model is equipped with wheels to transport the machine).

#### Accessories



Ref. 18980 Maintenance Kit

































### **TR-MAGNET**



Ideal for professional cutting of porcelain tiles and intensive cutting of ceramic tiles.



- Fast operating system with magnet, for one handed use.
- 2 Reinforced operating material. Increased breaking power.
- Revolving square with central pivot for fast and accurate measurements for cutting angles.
- 4 Floating base with shock absorber for better tile breaking.
- · Solid steel guides, Ø 20 mm, chrome-plated and rectified, with anti-corrosion treatment for increased torsional strength.
- · Multipoint breaker 800 kg of power.
- · Heavy-duty metal arms.
- · Handle reinforced with SOFT-GRIP.
- · Lateral end stop for making repetitive cuts.
- · Base extension for large sizes.
- · Two-layer base with shock-absorbing effect.
- · High-strength aluminium base.
- · Interchangeable scoring wheels from 6 to 22 mm.
- · With 0 10mm SILVER and 0 22mm EXTREME scoring wheels and carrying case included.

### Accessories Ref. 18980



Ref. 18980 Maintenance Kit



















	REF		17			~	Å		
TR-600 MAGNET	17905	V		16 9/16x16 9/16"				2	18
			60 cm	42x42 cm	3-15 mm	800 kg	13.9 kg		
TR-710 MAGNET	17906	2/	27 15/16"	20x20"	1/8-9/16"	1764 Lb	34.2 Lb	1	10
IR-710 MAUNET		V	71 cm	50x50 cm	3-15 mm	800 kg	15.5 kg	1	13































##























#### Ideal for professional cutting of porcelain stoneware and intensive cutting of glazed stoneware tiles.



TQ-66

- Single-guide head with 6 radial bearings for smoother, more precise sliding.
- 2 Self-adjusting bearing system (Patented). Does not require any adjustment by the user.
- Magnet System: The breaker can be locked and unlocked with one hand for faster use.
- 4 Rotating square, with central pivot point. Greater precision in angle cuts.
- · High precision.
- · Chrome-plated trapezoidal guide.
- · Rotating square, with central pivot point. More precise angle cuts.
- · Injected-aluminium base for greater robustness.
- · With lateral end stop for repetitive cuts and thin strips.
- · Equipped with 2 additional aluminium arms for large-sized ceramic or porcelain tiles (Model 102).
- · Handle with soft grip for better ergonomics and comfort.
- Equipped with 022 mm EXTREME scoring wheel. For ceramic tiles with rough or structured surfaces. Compatible with 022 mm scoring wheel (ref. 18914) for tiles with smooth surfaces.

#### Accessories Ref. 18980 Maintenance Kit





























	REF	<u> </u>			V	Å		
T0-66	14907	26"	18 1/8x18 1/8"	3/16-9/16"	1764 Lb	26 Lb	1	12
1Ų-00		66 cm	46x46 cm	5-15 mm	800 kg	12 kg	1	
TO 7F	14908	29 1/2"	20 7/8x20 7/8"	3/16-9/16"	1764 Lb	28 Lb	1	12
TQ-75		75 cm	53x53 cm	5-15 mm	800 kg	12.7 kg		
TO 102	149119	40 3/16"	27 9/16x27 9/16"	3/16-9/16"	1764 Lb	37 Lb	1	12
1Ų-1UZ		102 cm	70x70 cm	5-15 mm	800 kg	16.8 kg		
TQ-102								































### Ideal for high quality cutting of ceramic and porcelain tiles.



TP-102 S

- Guide system highly resistant to impacts resulting in longer product life.
- 2 Ergonomic handle with incorporated separator for greater speed and ease of use.
- 3 Swivel bracket with central pivot for fast and accurate measurements.
- 4 Long-lasting laser engraved square.
- · Reinforced pressure pad.
- $\cdot$  12 mm reinforced guide. Greater bending resistance and increased precision.
- · Lateral end stop for making repetitive precision cuts.
- · Two-layer base with shock-absorbing effect. Base extension for large sizes. Carrying handle. (TP-66-S and TP-75-S).
- · Assembly designed to be used by pushing the handle.
- · RUBIFLEX bi-material handle.
- · 0 22mm EXTREME scoring wheel included. (Ref. 01901)

	Accessories
the	Ref. 18980 Maintenance Kit





















	REF	Ø.			<b>&gt;</b>	Å		
TP-66 S	12954	26"	18 1/8x18 1/8"	3/16-13/16"	2205 Lb	25.4 Lb	1	12
IF 00 3	12734	66 cm	46x46 cm	5-20 mm	1000 kg	11.5 kg		12
TP-75 S	12956	29 1/2"	20 7/8x20 7/8"	3/16-13/16"	2205 Lb	26 Lb	1	12
	12730	75 cm	53x53 cm	5-20 mm	1000 kg	12 kg	1	12
TP-102 S	11900	40 3/16"	27 9/16x27 9/16"	3/16-13/16"	2205 Lb	39.2 Lb	1	12
IP-10Z 3	11900	102 cm	70x70 cm	5-20 mm	1000 kg	17.8 kg	1	12
TP-125 S	11973	49 3/16"	33 7/16x33 7/16"	3/16-13/16"	2205 Lb	54 Lb	1	12
17-123 3	119/3	125 cm	85x85 cm	5-20 mm	1000 kg	24.5 kg	1	12

<sup>\*</sup>Some materials with a thickness greater than 15 mm may be difficult to cut manually due to physical characteristics, internal tensions and/or finish. We recommend making sample cuts to determine product compatibility and alternatively suggest cutting these types of material using an electric tile cutter.





##

























#### Ideal for high quality cutting of ceramic and porcelain tiles.



- Single guide system highly resistant to impacts. Longer life.
- 2 Separator set with height adjustment. Optimum separation for each thickness.
- 3 Swivel bracket with central pivot for fast and accurate measurement of angular cuts.
- 4 Long-lasting laser engraved square.
- · Reinforced pressure pad. 12 mm reinforced guide. Greater bending resistance and increased precision. Lateral end stop for making repetitive precision cuts. Two-layer base with shockabsorbing effect. Base extension for large sizes. Carrying handle. (TP-66-T and TP-75-T)...
- · Assembly designed to be used by pulling the handle.
- · RUBIFLEX bi-material handle. Ergonomic and heavy duty construction.
- · Cut thickness adjustment system with 3 settings (6–9 mm/9–12 mm/12-20 mm)\*, fast and precise.
- · 0 22mm EXTREME scoring wheel included. (Ref. 01901).

Maintenance Kit

#### Accessories Ref. 18980





















	REF			Ø.	~	Å		Ħ
TP-66 T	12955	26"	18 1/8x18 1/8"	3/16-13/16"	2205 Lb	25.4 Lb	1	12
IP-00 I	12733	66 cm	46x46 cm	5-20 mm	1000 kg	11.5 kg	1	12
TP-75 T	12957	29 1/2"	20 7/8x20 7/8"	3/16-13/16"	2205 Lb	26 Lb	1	12
I   I   I   I   I   I   I   I   I   I	1295/	75 cm	53x53 cm	5-20 mm	1000 kg	12 kg	1	12
TP-102 T	11901	40 3/16"	27 9/16x27 9/16"	3/16-13/16"	2205 Lb	36.2 Lb	1	12
17-102	11701	102 cm	70x70 cm	5-20 mm	1000 kg	16.4 kg	1	12
TP-125 T	11974	49 3/16"	33 7/16x33 7/16"	3/16-13/16"	2205 Lb	51 Lb	1	12
1K-1731	11974	125 cm	85x85 cm	5-20 mm	1000 kg	23 kg	1	12

<sup>\*</sup>Some materials with a thickness greater than 15 mm may be difficult to cut manually due to physical characteristics, internal tensions and/or finish. We recommend making sample cuts to determine product compatibility and alternatively suggest cutting these types of material using an electric tile cutter.


































## TS-MAX



#### Ideal for professional cutting of porcelain tiles and intensive cutting of ceramic tiles.



	Progressive breaking system "SMAF
RO	POWER" adapts to different materia
	hardness.

- Wide base. Greater base surface for higher stability and cutting quality.
- Reinforced components for heavy duty work. High durability.
- 4 Ergonomic handles. Maximum comfort.
- · Bigger reinforced base for a higher comfort and better stability when cutting.
- · Powerful single point breaker. Up to 800 kg breaking pressure.
- · Double guide for direct view of scoring/cutting line.
- · Chromed steel guides, rectified and calibrated, with anti-rust treatment.
- · Lateral stop for repetitive straight and 45° cuts.
- · Interchangeable scoring wheels ranging from 0 6mm to 22 mm.
- · Includes 0 8mm ENDURE and 0 10 mm SILVER scoring wheels and a transport case with reinforced locks and hinges.

#### Accessories Ref. 18980 Maintenance Kit

















	REF				Œ.	<b>&gt;</b>	Å		Œ
TS-43 MAX	18920	$\checkmark$	43 cm	30x30 cm	6-15 mm	800 kg	8,8 kg	1	24
TS-57 MAX	18921	√	57 cm	40x40 cm	6-15 mm	800 kg	9,9 kg	1	24
TS-66 MAX	18922	√	66 cm	46x46 cm	6-15 mm	800 kg	13,4 kg	1	20
TS-75 MAX	18923	√	75 cm	53x53 cm	6-15 mm	800 kg	15,1 kg	1	20
TS-43 MAX (BASE GRIS)	18972	√	43 cm	30x30 cm	6-15 mm	800 kg	8,8 kg	1	24
TS-66 MAX (BASE GRIS)	18974	√	66 cm	46x46 cm	6-15 mm	800 kg	13,4 kg	1	20
TS-75 MAX (BASE GRIS)	18975	√	75 cm	53x53 cm	6-15 mm	800 kg	15,1 kg	1	20































## **SPEED-MAGNET**



## For professional cutting all types of ceramic and porcelain tiles.



- Quick speed system with magnet, ideal for one-handed use. Easy and fast to use.
- Great visibility during scoring.
- Reinforced structured elements. High breaking power.
- 4 Aluminum base for robustness. Light and easy to transport.
- · Solid 20mm steel guides. Chromed and rectified with anticorrosion treatment for greater resistance to twisting.
- · Multipoint breaker 800kg power.
- · Reinforced SOFT-GRIP handle.
- · Lateral stop for repetitive cuts and 45 degrees square.
- · Interchangeable scoring wheels ranging between 0 6mm-22mm.
- · Scoring wheel 0 8mm ENDURE. included.
- · Direct view of scoring and cutting line.
- · 72/92 models:
- -Aluminum lateral support and bigger breaker system.

	Accessories	
De	Ref. 18980 Maintenance Kit	



















	REF					V	Å	Å		
SPEED-62 MAGNET WITH CASE	14988	V	24 7/16"	17 5/16x17 5/16"	1/8-9/16"	1764 Lb	18 Lb	25.4 Lb	7	24
JPELD 02 MAUNET WITH CASE	14700	,	62 cm	44x44 cm	3-15 mm	800 kg	8 kg	11.5 kg		24
SPEED-72 MAGNET WITH CASE	14989	1	28 3/8"	20 1/16x20 1/16"	1/8-9/16"	1764 Lb	20.9 Lb	30 Lb	٦.	10
SPEED-72 MAUNET WITH CASE	14989	9 V	72 cm	51x51 cm	3-15 mm	800 kg	9.5 kg	13.6 kg	2	18
SPEED-92 MAGNET WITH CASE	1/000	V	36 1/4"	25 9/16x25 9/16"	1/8-9/16"	1764 Lb	26 Lb	37 Lb	1	18
SPEED-42 MAUNET WITH CASE	14990	V	92 cm	65x65 cm	3-15 mm	800 kg	12 kg	16.8 kg	1	10
CDEED /3 MACNET	14980		24 7/16"	17 5/16x17 5/16"	1/8-9/16"	1764 Lb	18 Lb	0 Lb	٦.	30
SPEED-62 MAGNET	14980	-	62 cm	44x44 cm	3-15 mm	800 kg	8 kg	- kg	2	30
SPEED-72 MAGNET	14981		28 3/8"	20 1/16x20 1/16"	1/8-9/16"	1764 Lb	20.9 Lb	0 Lb	1	35
SPEED-72 MAUNET	14981	-	72 cm	51x51 cm	3-15 mm	800 kg	9.5 kg	- kg	1	22
SPEED-92 MAGNET	14982		36 1/4"	25 9/16x25 9/16"	1/8-9/16"	1764 Lb	26 Lb	0 Lb		20
2heen-as murinei	14982	-	92 cm	65x65 cm	3-15 mm	800 kg	12 kg	- kg	1	28































## SPEED-N



## For professional cutting of ceramic tiles and occasionally for porcelain tiles.



- Reinforced structured elements. High breaking power.
- 2 Chromed and rectified steel guides, with anticorrosion treatment. Higher durability.
- 3 Aluminum base for higher robustness.
- 4 Light and easy to transport.
- · With lateral stop for repetitive cuts and 45 degree squares.
- $\cdot$  Interchangeable scoring wheels ranging between 0 6mm to 10mm.
- · Scoring wheel 0 8 mm SILVER included.
- · Direct vision of scoring and cutting line.
- · 72/92 models;
- -Aluminum lateral support.

	Accessories
the	Ref. 18980 Maintenance Kit











	REF		<u> S</u>		Z₹	Å	Å		
SPEED-62 N WITH CASE	14985	2/	24 7/16"	17 5/16x17 5/16"	3/16-9/16"	15 Lb	23.4 Lb	ז	24
JPELD OZ N WITH CASE	14703	٧	62 cm	44x44 cm	5-15 mm	7 kg	10.6 kg	2	24
SPEED-72 N WITH CASE	14986	V	28 3/8"	20 1/16x20 1/16"	3/16-9/16"	18.1 Lb	27.6 Lb	7	18
SPEED-12 IN WITH CASE	14986	14700 V 72	72 cm	51x51 cm	5-15 mm	8.2 kg	12.5 kg	Z	10
SPEED-92 N WITH CASE	14987	$\checkmark$	36 1/4"	25 9/16x25 9/16"	3/16-9/16"	24 Lb	35.1 Lb	1	18
SPEED-92 N WITH CASE	14707		92 cm	65x65 cm	5-15 mm	11 kg	15.9 kg	1	10
SPEED-62 N	14975		24 7/16"	17 5/16x17 5/16"	3/16-9/16"	15 Lb	23.4 Lb	٦.	30
3PEEU-02 N	149/5	-	62 cm	44x44 cm	5-15 mm	7 kg	10.6 kg	2	30
SPEED-72 N	1/.07/		28 3/8"	20 1/16x20 1/16"	3/16-9/16"	18.1 Lb	27.6 Lb	1	40
3PEEU-72 N	14970	14976 -	72 cm	51x51 cm	5-15 mm	8.2 kg	12.5 kg	1	40
SPEED-92 N	14977		36 1/4"	25 9/16x25 9/16"	3/16-9/16"	24 Lb	35.1 Lb	4	20
2\LEE\L-\A\Chi \mathred{N}	149//	-	92 cm	65x65 cm	5-15 mm	11 kg	15.9 kg	1	28

































## For professional cutting of ceramic tiles.



- Extruded aluminum base.
- 2 New rigid and stable separator.
- 3 Reinforced 18mm guides for greater resilience.
- 4 Four side brackets for a great additional support.
- · Wider foam base.
- $\cdot$  Chromed steel guides with anti-rust treatment.
- · Lateral stop with 45° square.
- · Base for greater support of the tile.
- · Interchangeable scoring wheels from 01/4"(6mm) to 13/32" (10mm).
- · 01/4" (6mm) SILVER scoring wheel included.
- · Two-layer base with shock absorption.
- · Direct view of the scoring and cutting line.

	Accessories
Ü	Ref. 18980 Maintenance Kit

















	REF		<u> </u>			Å	Å		Ħ
FAST-85 WITH BAG	13939	939 √	33 7/16"	24x24"	1/2"	16.5 Lb	18.7 Lb		32
FAST OS WITH DAG	12727		85 cm	60x60 cm	12 mm	7.5 kg	8.5 kg	2	۷۷.
FAST-65	13940		25 9/16"	17 11/16x17 11/16"	1/2"	13.9 Lb	0 Lb		4.0
rasi-os	15940	-	65 cm	45x45 cm	12 mm	6.3 kg	- kg	4	48
FACT OF	17071		33 7/16"	24x24"	1/2"	16.5 Lb	0 Lb	7	32
FAST-85	13941		85 cm	60x60 cm	12 mm	7.5 kg	- kg	2	32































## **STAR PLATINUM**



For cutting ceramic tiles.



- Multipoint breaker with aluminium pressure pad and steel breaker bar for greater ROBUSTNESS and breaking POWER.
- 2 Aluminium tool holder, more RIGID and STABLE for EASIER tile scoring.
- Cast aluminium base, LIGHT and STRONG with side extensions for large pieces.
- 4 Cast ALUMINIUM guide supports for greater ROBUSTNESS.
- · Dual guide for greater VISIBILITY of the scoring and cutting line.
- · Solid, chromed, ground and calibrated steel guides with anticorrosion treatment.
- $\cdot$  Side stop with millimetre scale and 45° square.
- · Scoring wheels adaptable to each material to obtain the maximum cutting performance and quality in each case.
- · 0 6 mm SILVER scoring wheel included.

	Accessories	
De	Ref. 18980 Maintenance Kit	















	REF		<u> </u>		Z,	Å	Å		
STAR-51 PLATINUM WITH CASE	15903	٦/	20 1/16"	14 3/16"	1/2"	8.29 Lb			
ביי אוני אוווי פאטנ	13703	•	51 cm	36X36 cm	12 mm	3.76 kg			
CTAD /7 DI ATIMUM MITH CACE	15007	$\checkmark$	24 13/16"	17 11/16"	1/2"	9.68 Lb	13.32 Lb		1
STAR-63 PLATINUM WITH CASE	15904		63 cm	45X45 cm	12 mm	4.39 kg	6.04 kg	4	1
STAR-51 PLATINUM	15901		20 1/16"	14 3/16"	1/2"	8.29 Lb		,	1
STAK-DI PLATINUM	13901		51 cm	36X36 cm	12 mm	3.76 kg		b	1
STAR-63 PLATINUM	15000		24 13/16"	17 11/16"	1/2"	9.68 Lb		4	1
DIAKTOD PLATINUM	15902		63 cm	45X45 cm	12 mm	4.39 kg		0	1

































## **STAR**



## For professional cutting of ceramic tile and occasional cutting of porcelain tiles.



- Closed sliding mobile breaker for greater bending strength.
- 2 New support reinforced for durability and power separation.
- 3 Chromed steel guides with anti-rust treatment for greater durability.
- Base for correct support of the tile.
- · Interchangeable scoring wheels from 01/4" (6mm) to 13/32" (10mm).
- · 01/4" (6mm) SILVER scoring wheel included.
- · Two-layer base with shock absorption.
- · Direct view of the scoring and cutting line.

	Accessories
Des	Ref. 18980 Maintenance Kit









	REF		$\Box$		<u>₽</u>	Å	Å		
STAR-42 WITH CASE	14946	2/	16 9/16"	12x12"	1/2"	7.5 Lb	10.6 Lb	4	48
STAK 42 WITH CASE	14740	٧	42 cm	30x30 cm	12 mm	3.4 kg	4.8 kg	4	40
STAR-51 WITH CASE	14947	ا	20 1/16"	14 3/16x14 3/16"	1/2"	8.2 Lb	12.3 Lb		4.0
.K-DI WITH LADE 14747	V	51 cm	36x36 cm	12 mm	3.7 kg	5.6 kg	4	48	
CTAD /7 MITH CACE	14948	N.	24 13/16"	17 11/16x17 11/16"	1/2"	9.5 Lb	14.3 Lb		48
STAR-63 WITH CASE		٧	63 cm	45x45 cm	12 mm	4.3 kg	6.5 kg	4	
STAR-42	14943		16 9/16"	12x12"	1/2"	7.5 Lb	0 Lb	4	72
START-42	14743		42 cm	30x30 cm	12 mm	3.4 kg	- kg	6	12
STAR-51	14944		20 1/16"	14 3/16x14 3/16"	1/2"	8.2 Lb	0 Lb	6	72
TC VMIC	14744		51 cm	36x36 cm	12 mm	3.7 kg	- kg		12
STAR-63	14945		24 13/16"	17 11/16x17 11/16"	1/2"	9.5 Lb	0 Lb	,	77
CO-NAIC	14745		63 cm	45x45 cm	12 mm	4.3 kg	- kg	6	72































(o)

<u>†</u>

XX

RUBI

## **POCKET**



Light and Functional for use in small working areas. For cutting ceramic tiles, ideal for stoneware and tile.



- With mobile breaker, ideal for diagonal cuts.
- 2 Folding base to optimise space and for easy transportation.
- 3 Aluminium structure compact and lightweight.
- Interchangeable scoring wheels for every material to maximize performance and cutting quality.
- · Chromed steel guides with anti-rust treatment.
- · Interchangeable scoring wheels from 01/4"(6mm) to 13/32" [10mm].
- $\cdot$  01/4"(6mm) SILVER scoring wheel included.
- $\cdot$  Two-layer base with shock absorption.
- · Direct view of the scoring and cutting line.

	Accessories
T	Ref. 12924 Lateral stop POCKET
Des	Ref. 18980 Maintenance Kit



POCKET-40 WITH CASE











## **PRACTIC**



Ideal for small renovations and light work. For cutting ceramic wall and floor tiles.



- Movable breaker, ideal for diagonal cuts.
- 2 Aluminium guide supports for greater rigidity.
- 3 Lateral end stop for repetitive cuts.
- Interchangeable scoring wheels to adapt to each material.
- · Chromed steel guides and aluminium support.
- · Mobile breaker with 01/4"(6mm) scoring wheel included.
- $\cdot$  Interchangeable scoring wheels  $\,$  01/4"(6mm) to 13/32"(10mm) for cutting different materials.

	Accessories
Des	Ref. 18980 Maintenance Kit
















REF	4	$\Leftrightarrow$		Å		$\square$
7/,00/,	20 1/16"	14 3/16x14 3/16"	3/8"	6.4 Lb	6	77
24704	51 cm	36x36 cm	10 mm	2.9 kg	U	12
74005	24 1/16"	16 15/16x16 15/16"	3/8"	10.8 Lb	,	77
24980	61 cm	43x43 cm	10 mm	4.9 kg	0	12
	24984 24985	24984 20 1/16" 51 cm 24 1/16"	24984 20 1/16" 14 3/16x14 3/16" 51 cm 36x36 cm 24 1/16" 16 15/16x16 15/16"	24984 20 1/16" 14 3/16x14 3/16" 3/8" 51 cm 36x36 cm 10 mm 24 1/16" 16 15/16x16 15/16" 3/8"	24984 20 1/16" 14 3/16x14 3/16" 3/8" 6.4 Lb 51 cm 36x36 cm 10 mm 2.9 kg 24 1/16" 16 15/16x16 15/16" 3/8" 10.8 Lb	24984 20 1/16" 14 3/16x14 3/16" 3/8" 6.4 Lb 6 51 cm 36x36 cm 10 mm 2.9 kg 24 1/16" 16 15/16x16 15/16" 3/8" 10.8 Lb 6































##

**⊙** 

<u>t</u>



## **BASIC**



 $\cdot$  Mobile breaker and 09/16"(14mm) SILVER Tungsten Carbide scoring wheel included.

· Also comes with lateral stop and 45° square.

· Base, guide & supports in steel and aluminium.

#### Accessories



Ref. 18980 Maintenance Kit

Ideal for small renovations and light work. For cutting ceramic wall and floor tiles.















a
PROTECTED DESIGN
DEGIGIT

	REF	S		<u>∠</u> ₹	Å		
BASIC-50	25955	20 1/16"	14 3/16x14 3/16"	3/8"	5.5 Lb	6	72
		51 cm	36x36 cm	10 mm	2.5 kg		
DACIC 40	75054	24 1/16"	16 15/16x16 15/16"	3/8"	7.7 Lb	4	77
BASIC-60 2	25956	61 cm	43x43 cm	10 mm	3.5 kg	0	12





××

## **SCORING WHEELS**

		<b>Ø 6 mm</b> Ø 1/4 inch	<b>Ø 8 mm</b> Ø 5/16 inch	<b>Ø 10 mm</b> Ø 13/32 inch	<b>Ø 18 mm</b> Ø 3/4 inch	<b>Ø 22 mm</b> Ø 7/8 inch
	SIVER	01945	01958	01946	01950	
TS-MAX	GOLD			01949		01964
TR-MAGNET Speed-magnet			01906			
						01907
SPEED-N	SIVER	01945	01958	01946		
FAST POCKET STAR PLATINUM PRACTIC	GOLD			01949		
STAR			01906			
	SIVER		01959	01991	01992	
TZ	GOLD			01993		01965
TX-MAX			01903			
						01900
ΤQ	SIVER					18914
TP	extreme					01901
CLIM CUTTER	SIVER					18914
SLIM CUTTER						01901
BASIC	SIVER			<b>01960</b> 0 14 mm 0 9/16 i		

The RUBI® scoring wheels are manufactured using highly resistant, durable Tungsten Carbide. GOLD: Scoring wheel made from Tungsten Carbide with Titanium surface treatment, long-lasting.





##



















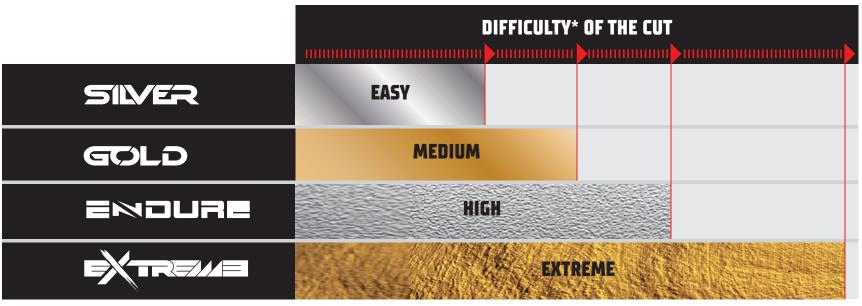


 $\odot$ 

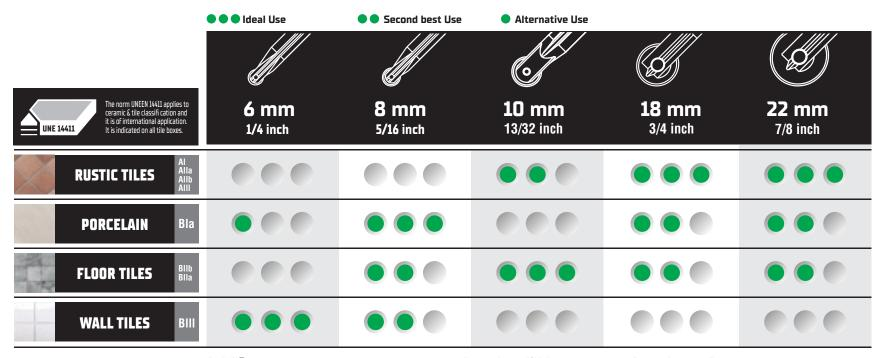
XX







\*Difficulty in terms of: Roughness, hardness, height, tensions, finishing.



The RUBI® scoring wheels are manufactured using highly resistant, durable Tungsten Carbide. GDLD: Scoring wheel made from Tungsten Carbide with Titanium surface treatment, longlasting.

## TS-MAX, TR-MAGNET & SPEED-MAGNET SCORING WHEELS

 For TS-MAX. TR-MAGNET and SPEED-MAGNET cutters.

#### **6mm SILVER Scoring** wheel (01/4")













- · Tungsten Carbide scoring wheel of high resistance and
- · Patented model with new high technology RUBI® alloy; maximum precision and resistant to wear.

	REF		Œ
SCORING WHEEL 01/4" (6MM) SILVER	01945	10	4600



· For wall tiles, floor tiles and porcelain tiles.

maximum precision and resistant to wear.

· Tungsten Carbide scoring wheel of high resistance and

· Patented model with new high technology RUBI® alloy;

01958





**#** 









XX



#### **8mm ENDURE Scoring** wheel [05/16"]







- · For sharp cutting in hard tiles.
- · Ideal for rough or structured surfaces.
- · Wheel made of Tungsten Carbide.
- · Patented geometry shaft, for maximum precision and minimum vibration.
- · Extra-long life.

	DEE	B
	REF	$\Box$
SCORING WHEEL Ø5/16" (8MM) ENDURE	01906	5

#### 10mm SILVER Scoring wheel [013/32"]







- · For floor tiles.
- · Tungsten Carbide scoring wheel of high resistance and durability.
- · Handle made with new high technology RUBI® alloy; maximum precision and resistant to wear.

	REF		
SCORING WHEEL 013/32" (10MM) SILVER	01946	10	4600

10mm GOLD Scoring wheel [013/32"]

SCORING WHEEL 05/16" (8MM) SILVER







- · For floor tiles.
- · Tungsten carbide scoring wheel with a superficial Titanium
- · Handle made with new high technology RUBI® alloy; maximum precision and resistant to wear.
- · Long-lasting.

	REF		
SCORING WHEEL Ø13/32" (10MM) GOLD	01949	10	4600











XX



- · Tungsten Carbide scoring wheel of high resistance and durability.
- · Patented shaft geometry; maximum precision and minimum vibration.

	REF		
SCORING WHEEL 03/4" (18MM) SILVER	01950	10	3600

#### 22mm Scoring wheel [07/8"] EXTREME







- · For sharp cutting in hard tiles with rough or structured surfaces.
- treatment.
- · Patented geometry shaft, for maximum precision and minimum
- · Patented model for maximum precision and minimum vibration.

	REF	
SCORING WHEEL 07/8"(22MM) EXTREME	01907	5

- · Tungsten Carbide scoring wheel with a superficial Titanium
- vibration.
- · Extra-long life.

	REF	
SCORING WHEEL 07/8"(22MM) EXTREME	01907	5

#### **6mm SILVER Scoring** wheel set [01/4"]







- · Tungsten Carbide scoring wheel of high resistance and durability.
- · Shaft made with a patented geometry for a maximum precision and minimum vibration.
- · Patented model with new high technology RUBI® alloy; maximum precision and resistant to wear.

	REF		Ħ
2 SCORING WHEEL 01/4" (6MM) SET SILVER	01947	10	3600

#### 6mm [01/4"] & 10mm [013/32"] Scoring wheels set





- · Tungsten Carbide scoring wheel of high resistance and durability.
- · Shaft made with new high technology RUBI® alloy; maximum precision and resistant to wear.

	REF		Œ.
01/4" (6MM) & 013/32" (10MM) SCORING	01948	10	3600
WHEELS SET	01948	10	2000

# wheel [05/16"]



· For wall tiles, floor tiles and porcelain tiles.

8mm PLUS SILVER Scoring

- · Tungsten Carbide scoring wheel of high resistance and duration.
- · Shaft made with a patented geometry for a maximum precision and minimum vibration.

	REF		
8MM PLUS SILVER SCORING WHEEL (05/16")	01959	10	3600

## **JAMAX &** TZ SCORING **WHEELS**

 PLUS scoring wheels for TX-MAX & TZ professional cutters.

#### 8mm PLUS Scoring wheel $\, \subset \,$ [05/16"] ENDURE



#### 10mm PLUS SILVER Scoring wheel [013/32"]







##

(o)

₫





- · Ideal for rough or structured surfaces.
- · Wheel made of Tungsten Carbide.
- · Patented geometry shaft, for maximum precision and minimum vibration.
- · Extra-long life.

	REF	
8MM PLUS SCORING WHEEL (05/16") ENDURE	01903	5



- · For floor tiles.
- · Tungsten Carbide scoring wheel of high resistance and
- $\cdot$  Shaft made with a patented geometry for a maximum precision and minimum vibration.

	REF		
10MM PLUS SILVER SCORING WHEEL (013/32")	01991	10	3600







- · Tungsten carbide scoring wheel with a superficial Titanium
- · Shaft made with a patented geometry for a maximum precision and minimum vibration.
- · Long-lasting.

	REF		
10MM PLUS GOLD SCORING WHEEL (013/32")	01993	10	3600

#### 18mm PLUS SILVER Scoring wheel (03/4")





- · For rough and difficult to cut tiles.
- · Tungsten Carbide scoring wheel of high resistance and duration.
- · Shaft made with a patented geometry for a maximum precision and minimum vibration.

	REF		
18MM PLUS SILVER SCORING WHEEL (03/4")	01992	10	3600


#### 22mm Scoring Wheel Plus Extreme(0 7/8")





- · For sharp cuttings in hard ceramic and porcelain tiles.
- · Tungsten Carbide scoring wheel with a superficial Titanium treatment.
- · Mounted on bearing. Enhanced smooth user perception.
- · Extra-long life.

	REF		
22MM SCORING WHEEL PLUS EXTREME (Ø 7/8")	01900	5	-



























## TP & TQ SCORING **WHEELS**

 Adaptable scoring wheel for TP & TQ professional cutters.

**SCORING WHEEL** 

Sets of scoring wheels of

different diameters with

**SETS** 

box.

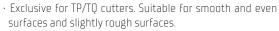
#### 22mm SILVER Scoring wheel [07/8"] TP/TQ











· Scoring wheel guide made for Tungsten Carbide.

	REF	
22MM SCORING WHEEL (07/8") SILVER TP/TQ	18914	10

- · For sharp cuttings in hard ceramic and porcelain tiles.
- · Tungsten Carbide scoring wheel with a superficial Titanium
- · Mounted on bearing. Enhanced smooth user preception.
- · Extra-long life.

	REF	
22MM SCORING WHEEL PLUS EXTREME (0 7/8") TP/TQ	01901	5

#### **Scoring wheel set 1**









- · For TS-MAX, TR-MAGNET, TF-MAX, SPEED-MAGNET, SPEED-N, FAST, STAR-MAX, STAR, POCKET & PRACTIC ranges, includes 1 01/4" (6mm) SILVER scoring wheels and 1 03/8" (10mm) SILVER scoring wheel.
- · In plastic box with transparent cover.
- · Sunnlied in hlister

	REF		Ħ
SCORING WHEEL SET 1	01995	5	450



- · For TS-MAX, TR-MAGNET, TF-MAX & SPEED-MAGNET models, includes 1 scoring wheel of 01/4" (6mm),
- · 05/16" [8mm], 03/8" [10mm], 07/8" [18mm] [2 units] SILVER.
- · In plastic box with transparent cover.
- · Supplied in blister.

	REF		
SCORING WHEEL SET 2	01996	5	450



## **SCORING WHEELS FOR STANDARD MANUAL TILE CUTTERS**

 Selection of scoring wheels for SPEED-N, FAST, STAR-MAX, STAR, POCKET, RAPID & **PRACTIC** manual cutters.

#### **6mm SILVER Scoring** wheel [01/4"]















**#** 







XX





- · For wall tiles.
- · Wheel made from tungsten carbide of high resistance and
- · Patented model with new high technology RUBI® alloy, maximum precision and resistant to wear.

	REF		
6MM SCORING WHEEL (01/4") SILVER	01945	10	4600



- · Wheel made from tungsten carbide of high resistance and
- · Patented model with new high technology RUBI® alloy, maximum precision and resistant to wear.

	REF		Œ
8MM SCORING WHEEL (05/16") SILVER	01958	10	4600

#### **8mm Scoring wheel** [05/16"] ENDURE





#### 10mm SILVER Scoring wheel [013/32"]





#### 6mm SILVER Scoring wheel set [0 1/4"]







- · Ideal for rough or structured surfaces.
- · Wheel made of Tungsten Carbide.
- · Patented geometry shaft, for maximum precision and minimum vibration.
- · Extra-long life.

	REF	
8MM SCORING WHEEL (05/16") ENDURE	01906	5

#### · For floor tiles.

- · Wheel made in tungsten carbide of high resistance and duration.
- · Shaft made with new high technology RUBI® alloy, maximum precision and minimum vibration.

	REF		
10MM SCORING WHEEL (013/32") SILVER	01946	10	4600

· Tungsten Carbide scoring wheel of high resistance and duration

	REF		
6MM SCORING WHEEL SET (Ø 1/4") SILVER	01947	10	3600



0

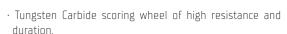
<u>t</u>

XX

6mm SILVER(01/4") & 10mm (013/32") SILVER Scoring







· Handle made with new high technology RUBI® alloy; maximum precision and resistant to wear.

	REF		
6MM (01/4") & 10MM (013/32") SILVER	01070	10	7/00
SCORING WHEELS SET	01948	10	3600










· Wheel made of Tungsten Carbide.

	REF		$\square$
14MM SILVER SCORING WHEEL (09/16")	01960	10	4600



STAR & STAR MAX lateral stop





## **ACCESSORIES FOR MANUAL TILE CUTTERS**

· Lateral stops for manual cutters.







- · Direct measure up to 10" (25cm).
- · Regulation 0° to 45°.
- · Compatible with POCKET manual cutters and with STAR models before 2013.

	REF	
LATERAL STOP POCKET	12924	1



· Lateral stop for repetitive cuts with cuts 45 (millimetre increments).

	REF	
STAR, STAR-N, STAR-N PLUS & STAR MAX LATERAL STOP	12923	1





#### Maintenance Kit






- $\cdot$  For repetitive cuts.
- · With 45° square.

	REF	
TS-MAX LATERAL STOP	15749	1



 Cleaning, lubricating & maintenance oil suitable for regular maintaining of cutter parts that are regularly used; guides, sliding system, tilted axes, spiral, metallic surfaces.

	REF		
MAINTENANCE KIT	18980	8	640



#### **Tiler Nippers**



## **NIPPERS**

• Wide range of pliers for cutting ceramics, PORCELAIN & GLASS.





• Specially for cutting narrow strips of a maximum of 7/16" (1 cm). Equipped with tungsten carbide GOLD scoring wheels with titanium surface treatment for longer useful life. By means of a gentle turn, the wheels can be repositioned when their vertex starts getting worn. If totally worn, they can be replaced using their corresponding spare piece, 0 3/4" (18 mm) GOLD spare scoring wheel long-life (Ref.01953).

	REF		
NIPPERS FOR PORCELAIN	83942	5	765



- · Tungsten Carbide Pliers.
- · Ideal for rectification of holes in ceramics.
- · Bi-material handle Ergonomic.

	REF		
PARROT NIPPER - CARBIDE	65925	5	765

XX





























	REF		
NIPPERS FOR HARD MATERIALS	65952	5	765

**MANUAL** 

BUILDING

**MATERIALS** 

building materials.

For different types of

**CUTTERS FOR** 



- · Tungsten Carbide Edge.
- · Ideal for the rectification of straight cut on ceramics.
- · Bi-material handle Ergonomic.

	REF	
NIPPERS FOR CERAMIC TILES	65926	6



- · Tungsten Carbide Edge.
- · Ideal for the rectification of glass mosaic tiles.
- · Bi-material handle Ergonomic.

	REF	
NIPPERS FOR MOSAIC	71970	5

#### Cellular concrete saw



- · Saw with 29 Tungsten Carbide teeth.
- · Length: 29" (75cm).
- · Beechwood and varnished handle.

	REF	
CELLULAR CONCRETE SAW	70930	2









# **SLAB SYSTEM**

CUTTING AND HANDLING LARGE-SIZED TILE

Cutting large tile Handling large tile Installing large tile









#### CUTTING

■ SLIM CUTTER PLUS ■ KIT TC-125

#### HANDLING

SLAB TRANS HEAVY DUTY

SLIM EASY TRANS
SLAB TROLLEY
SLAB TABLE

#### HANDLING

**Z** RUBI TRILLER



#### LARGE TILES INFORMATION

Porcelain Density: 2,45 g/m³



 $300 \times 100 \times 0,3 \text{ cm} = 22 \text{ kg}$  $118^{1/8"} \times 39^{3/8"} \times ^{1/8"} = 48.5 \text{ Lb}$ 

 $300 \times 100 \times 0.7 \text{ cm} = 51.5 \text{ kg}$  $118^{1/8} \times 39^{3/8} \times 1/4 = 113.5 \text{ Lb}$ 

 $160 \times 320 \times 0.6 \text{ cm} = 75,25 \text{ kg}$   $63^{\circ} \times 126^{\circ} \times 1/4^{\circ} = 165.9 \text{ Lb}$ 

 $160 \times 320 \times 0.8 \text{ cm} = 100.35 \text{ kg}$  $63\text{``} \times 126\text{'`} \times 5/16\text{''} = 221.2 \text{ Lb}$ 

 $120 \times 240 \times 0.9 \text{ cm} = 63.5 \text{ kg}$  $47^{1/4} \times 94^{1/2} \times 3/8 = 139.9 \text{ Lb}$ 

150 x 300 x 0,3 cm = 33 kg 59  $^{1/16}$ " x 118  $^{1/8}$ " x  $^{1/8}$ " = 72.75 Lb

 $150 \times 300 \times 0,6 \text{ cm} = 66 \text{ kg}$  $59 \frac{1}{16} \times 118 \frac{1}{8} \times \frac{1}{4} = 145.5 \text{ Lb}$  #

(o)

<u>t</u>

XX



## **SLIM CUTTER PLUS**



For manual cutting of large porcelain tiles with thicknesses between 3 and 10 mm.

















	REF		4	Æ.	Å		
SLIM CUTTER PLUS	18959	$\checkmark$	126" 320 cm	3/8" 10 mm	15 Lb 7 kg	1	-

The Slab Breaker Plus (ref. 18917) must be used for thicknesses from 10 mm to 15 mm.

- 1 110 cm long extruded aluminium guides which can be connected together.
  - 2 320 cm cutting capacity (extendable according to need by adding extra guides, Ref.18913).
  - 3 3 natural rubber suction cups suitable for smooth and rough surfaces for better fixing of the guides to the tile.
  - Breaking system by adjustable nippers with soft-grip handle, which facilitates and ensures progressive breaking of the tile, thus reducing the risk of cracking. 2-in-1 nippers and breaker.
  - · Recommended thicknesses between 3 and 10 mm.
  - · More ergonomic scoring carriage with a score increase of 30 %.
  - 0 22mm RUBI EXTREME scoring wheel made of Tungsten Carbide with Titanium Carbide treatment and bearings, to offer better scoring performance and quality.
  - Includes practical transport bag manufactured in reinforced nylon with handles and shoulder strap. Includes 4 interior compartments for accessories.
  - Each set contains: Three 110 cm guides. 1 scoring carriage with 22 mm Extreme scoring wheel, 1 set of nippers, 3 suction cups and 1 Allen key.

	Accessories
**	Ref. 18936 SLAB TRANS Heavy Duty
/	Ref. 18913 Slim System Cutter Guide 110cm.
-	Ref. 18917 Slab Breaker Plus































**CUTTING** 































- · Auxiliary breaker for the cut of slim porcelain slabs or large tiles.
- · To separate thicknesses of 6 mm or more.
- · Soft-grip handle for a better comfort and ergonomic.
- · With width adjustment system, to achieve an equal, uniform and symmetric distribution of breaking forces when cutting narrow strips.
- · Rubber pressure pad for greater control and more precise separation.

	REF	
SLAB BREAKER PLUS	18917	1

## Slim System Cutter Guide SUPERPRO










- · RUBI® SLAB BREAKER NIPPERS are nippers/breaker for large porcelain tiles of between 3 and 10 mm thick.
- · Nippers with bi-material soft-grip handle with clip to keep the nippers
- · High breaking power for tiles from 3 to 10 mm thick.
- · Reinforced nippers designed for greater comfort and durability.
- · Can be used as nippers for thinner tiles and as a breaker if the thickness or hardness of the material requires it. 2-in-1 nippers and breaker.

	REF	
SLAB BREAKER PLIERS	54918	1



18913

SLIM SYSTEM CUTTER GUIDE 110CM.

## Scoring wheel SILVER Slim Cutter



## 22mm Scoring Wheel Plus Extreme [0 7/8"]





- $\cdot$  Exclusive for SLIM SYSTEM CUTTER.
- Suitable for smooth and even surfaces and slightly rough surfaces.
- · Scoring wheel guide made from Tungsten Carbide.
- · Fixing shaft (ref. 18717) necessary for the proper assembly on the cutter.

	REF	
22MM SCORING WHEEL (07/8") SILVER SLIM CUTTER	18914	10



- For sharp cuttings in hard tiles with rough or structured surfaces.
- Tungsten Carbide scoring wheel with a superficial Titanium treatment.
- · Mounted on bearing. Enhanced smooth user preception.
- · Extra-long life.

	REF	
22MM SCORING WHEEL PLUS EXTREME (0 7/8") SLIM	N19N1	
CUTTER	01901	כ



#### Circular saw TC-125





- · Switch with safety lock. Prevents unintentional start-up. Electrical cable with RCD.
- · Bi-material additional grip. Principally for mitre cuts.
- · Compatible with diamond discs of 125 or 115 mm diameter. (Suitable for discs with reinforcement plate, TVA type).
- · Cast aluminium disc protector with transparent polycarbonate cover with quick opening and closing system. Facilitates disc change and minimises the projection of particles and water.
- $\cdot$  Includes TCR–125 SUPERPRO disc (dry cutting), transport case and accessories. facilitates transport and handling.

	REF		RPM	5	Æ,		0	0	9					
TC-125 50953	50057	05Z √	√ 13800	220-240V	13/16-1"	9/16-11/16"	4 1/2-5"	7/8"	129 15/16x94 1/8x81 1/8"	31 Lb	1			
11 12 3	L-123 30933 V	V		50-60Hz	20-25 mm	14-18 mm	115-125 mm	22.2 mm	330x239x206 cm	14 kg				
TC-125	51957	V	ne7 a/	13800	110-130V	13/16-1"	9/16-11/16"	4 1/2-5"	7/8"	129 15/16x94 1/8x81 1/8"	31 Lb	1		
USA			V 15800	50-60Hz	20-25 mm	14-18 mm	115-125 mm	22.2 mm	330x239x206 cm	14 kg	1			
TC-125	51959	1959 √	2/	2/	1 1	13800	220-240V	13/16-1"	9/16-11/16"	4 1/2-5"	7/8"	129 15/16x94 1/8x81 1/8"	31 Lb	1
UK			13000	50-60Hz	20-25 mm	14-18 mm	115-125 mm	22.2 mm	330x239x206 cm	14 kg	1			
TC-125	51961	51 √	61 √ 1	13800	110-130V	13/16-1"	9/16-11/16"	4 1/2-5"	7/8"	129 15/16x94 1/8x81 1/8"	31 Lb	1		
UK	31701 V			V 13000	50-60Hz	20-25 mm	14-18 mm	115-125 mm	22.2 mm	330x239x206 cm	14 kg	1		

























Circular cutter, smooth and precise, ideal for ceramic sheets.

(o)

t

XX

## TC-125 CIRCULAR CUTTER KIT



For cutting all types of ceramic and porcelain sheets. Suitable for use with natural and sintered stone. Especially suitable for large tiles.



- Equipped with a carbon steel slide on adjustable stainless steel radial bearings.
- 2 Double dust reduction/control system. Dry and wet cutting.
- Height-adjustable cutting head (saw effect), hinged from 0° to 45°. (mitre). fast adjustment system.
- More ergonomic. Additional BI-MATERIAL handle, mainly for mitre cuts.
- · Compatible with discs of 125 or 115 mm diameter. (Suitable for discs with reinforcement plate, TVA type).
- · Switch with safety lock. Prevents unintentional start-up. Electrical cable with PRCD.
- · Direct connection to AS-30 PRO (32 mm diameter) vacuum cleaner. Includes adapter for other models and brands [37, 42] and 50 mm diameter).
- · Quick connection and regulating valve for hose\*\* (16 mm diameter). Rubber stopper for suction outlet. Improves ergonomics during wet cutting.
- · Cast aluminium disc protector with transparent polycarbonate cover with quick opening and closing system. Facilitates disc change and minimises the projection of particles and water.
- · Tilting side guard for mitre cuts. reduces water splashing and improves dust suction.
- · Includes TCR-125 SUPERPRO disc (dry cutting), transport case and accessories. Facilitates transport and handling.

## Accessories Ref. 18913 Slim System Cutter Guide 110cm. Slim EASY TRANS











PROTECTED DESIGN
------------------


	REF		5	RPM	W	<u> </u>		=	Ø	0	3	Å		
KIT TC-125	51901	V	220-240V 50-60Hz	13800	1250 W	126"	13/16-1"	9/16-11/16"	4 1/2-5"	7/8"	129 15/16x94 1/8x81 1/8"	31 Lb	1	
KITTE 123	31701	٧	220 240 0 00 00 012	10000	12 0 0 0	320 cm	20-25 mm	14-18 mm	115-125 mm	22.2 mm	330x239x206 cm	14 kg	1	
KIT TC-125 USA	51903	-1	110-130V 50-60Hz	13800	1250 W	126"	13/16-1"	9/16-11/16"	4 1/2-5"	7/8"	129 15/16x94 1/8x81 1/8"	31 Lb	1	
	21702	V	V	V	110-120A 20-00H5	12000	1730 M	320 cm	20-25 mm	14-18 mm	115-125 mm	22.2 mm	330x239x206 cm	14 kg
IVIT TO 10F IIIV	51902		220-240V 50-60Hz	13800	12E0 W	126"	13/16-1"	9/16-11/16"	4 1/2-5"	7/8"	129 15/16x94 1/8x81 1/8"	31 Lb	1	
KIT TC-125 UK	51902	٧	220-2407 30-60112	13800	1250 W	320 cm	20-25 mm	14-18 mm	115-125 mm	22.2 mm	330x239x206 cm	14 kg	1	
WITTE 125 UV	51904		11N-13NV 5N-6NHz	13800	12E0 W	126"	13/16-1"	9/16-11/16"	4 1/2-5"	7/8"	129 15/16x94 1/8x81 1/8"	31 Lb	1	
KIT TC-125 UK	51904	٧	110-120 A 20-00HZ	15800	1250 W	320 cm	20-25 mm	14-18 mm	115-125 mm	22.2 mm	330x239x206 cm	14 kg	1	



(o)

t

XX



# **SLAB TRANS HEAVY DUTY**



## Especially suited for handling thicker pieces.



- Reinforced aluminium profile. Greater structural strength.
- 2 Includes two perpendicular aluminium guides for greater stiffness.
- 3 Equipped with six vacuum suction cups. Increased load capacity.
- Fast and Easy to assemble and disassemble. Easy fix system.
- · Black anodized finish.
- · Fully adjustable from 165 cm to 320 cm.
- · Maximum load capacity: 140 kg.
- · Dimensions: 3800x1700x237 mm. (fully extended).
- · Maximum handling size: 360 x 160 cm.
- · Includes carrying bag for slab trans heavy duty (Ref.18841).

	Accessories
8	Ref. 18827 Vacuum suction pad SLAB TRANS HEAVY DUTY







	REF	Å		
SLAB TRANS HEAVY DUTY	18936	75 Lb 34 kg	1	6

Additional vacuum suction cups available can be attached to the system but it does not increase the maximum load capacity of 140 kg.

































 $\odot$ 

# **HANDLING**







- This is a replacement suction cup for the Slab Trans Heavy Duty transport system.
- $\cdot$  It can also be used as an additional cup for extra security. Ideal for heavy loads.
- NOTE: Adding more suction cups does not increase the original maximum load of 140kg. It provides extra security in case of cup failure.

	REF	
ACUUM SUCTION PAD SLAB TRANS HEAVY DUTY	18827	1

#### **Slim EASY TRANS**





- This system can be used as a complement to the Slim cutter (Ref. 18911).
- Includes two retracting guides adjustable from 160 to 320 cm and 10 suction cups for securing rough and smooth surfaces (Ref.66929).
- · Maximum load of the unit: 60 kg.
- · For pieces up to 3 m.
- · Accessory: Ref. 18819.

	REF	$\triangle$		Œ.
SLIM EASY TRANS	18910	36.6 Lb 16.6 kg	1	12

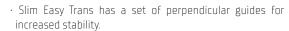
# Slim Easy Trans supplementary guide set



# Carrying bag for SLAB TRANS HEAVY DUTY







- · Increases the rigidity of the unit.
- · Facilitates handling of the pieces.
- · Fast and easy to assemble and disassemble.
- · Black anodized finish.

Biden diredized iiii	.2		
		REF	
SLIM EASY TRANS SUPPLE	MENTARY GUIDE SET	18819	1



- · Textile bag with PE inner lining. Reinforced sides and base.
- Equipped with wheels and side pocket. Double zip and safety locks inside.
- · Dimensions: 201x26.5x27 cm.
- · Capacity: 124 liters.
- · Weight: 6.75 kg

	REF	
CARRYING BAG FOR SLAB TRANS HEAVY DUTY	18841	1



XX









- $\cdot$  Transport system and manoeuvre for large format tiles.
- · Especially suitable for thicker/heavier slabs.
- Exclusive to the Slab trans HD (Ref.18936) and Slim easy trans systems (Ref.18910+18819).
- · Easy and quick to assemble and disassemble. Easy fix connection system.
- · Ultra light and compact.
- · Extendable support arm for greater ergonomics when loading and unloading pieces on the workbench.
- · Maximum load capacity: 140 kg (including material and trans system).

	REF	Å		Ħ
SLAB TROLLEY	18934	33 Lb 15 kg	1	5





- $\cdot$  Workbench to support the cutting and preparation of large format materials using the tools of the Slab system range.
- Extra-reinforced bars thus increasing the rigidity of the workbench.
- The structure of the table together with the levelling feet achieves a greater stability of the set.
- · Assembly and disassembly fast and easy. Easy fix connection system (hammerhead screws).
- · Folding legs. Equipped with security system against involuntary closing.
- · Dimensions in working position: 1800x1044x700 mm.
- · Dimensions in transport position: 1800x1044x198 mm.
- · Working height: 70 cm.
- · Maximum load capacity: 250 kg.

	REF	Å	å		Œ
SLAB TABLE	18935	76.1 Lb	79 Lb	1	
SLAD IADLE	10733	34.5 kg	36 kg	1	7































 $\odot$ 





- · Suction cups for handling tiles with rough and/or slightly structured surfaces.
- · Injected polycarbonate body. Very light.
- · Metal reinforcement in the lever base for greater tensile strength.
- · Ergonomic polypropylene handle, for faster, safer handling.
- · Natural rubber.
- · Maximum load capacity: 25 kg.
- · Suction cup diameter: 120 mm.

	REF	
RM ROUGH SURFACE SUCTION CUPS	66929	1

#### **RM Rough Surface** Double Suction Cup





- · Double suction cup for handling ceramic tiles with rough and/or slightly structured surfaces.
- · Injected polycarbonate body. Very light. Metal reinforcement in the lever base for greater tensile strength. Ergonomic polypropylene handle, for faster, safer handling. Natural rubber. Maximum load capacity: 55 kg.
- · Suction cup diameter: 120 mm.

	REF		
RM ROUGH SURFACE DOUBLE SUCTION CUP	66952	1	

#### **Suction cup with Vacuum** Pump





- · Suction cup for handling large and heavy tiles.
- · Adapts to any surface finish.
- · Suction applied by manual vacuum pump.
- · Load loss indicator (red mark).
- · Pressure-release mechanism.
- · Maximum load capacity: 110kg.

	REF		
SUCTION CUP WITH VACUUM PUMP 0200	18919	1	90

## Tile beating block





- · For a good settlement of tiles.
- · Waterproof and high wear resistance wood.
- · Perfect flatness.
- · Dimensions: 15 3/4" x 5 3/4" (40x14,5 cm).
- · With white natural rubber sheet to prevent damage to the tile.

	REF	
TILE BEATING BLOCK 40 X 14,5 CM. WITH RUBBER	72980	1



XX

## **RUBI TRILLER**



Compact manual vibrator.
Especially designed for vibrating large format tiles.



- Compact manual vibrator especially designed for vibrating large format tiles
- Expels the air trapped under the tile and maximises the adhesive coverage. (Do not use for a long period of time on the same tile to prevent the adhesive escaping.)
- · Suitable for use on floor and wall tiles.
- · Compact and light design weighing just 4.8 kg to facilitate work on walls.
- · Floating carbon steel chassis with vibration reduction system for greater user comfort.
- · Easy to change, non-marking contact plate.
- · Easy to operate tool with ergonomic double grip.
- · Non-adjustable vibration frequency.
- · Folded 1.5 mm steel sheet chassis, powder painted in red.
- · Vibration plate made of PUR plastic, non-marking and easy to change.

































# ELECTRIC TILE CUTTING

Electric cutters and mitre saws Circular saw and vacuum cleaner







## **SELECTION TABLE**





##

















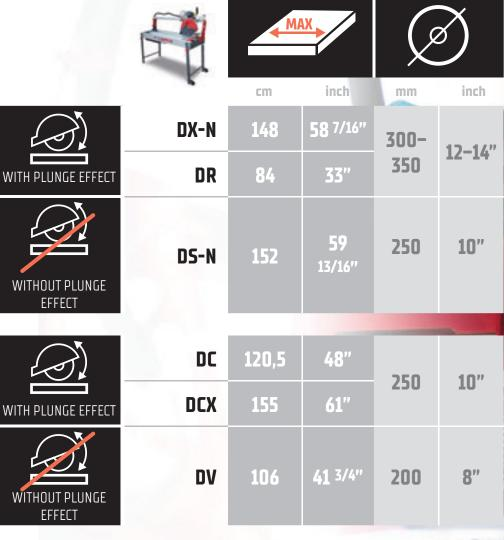




INTENSIVE USE 3 HP MOTOR



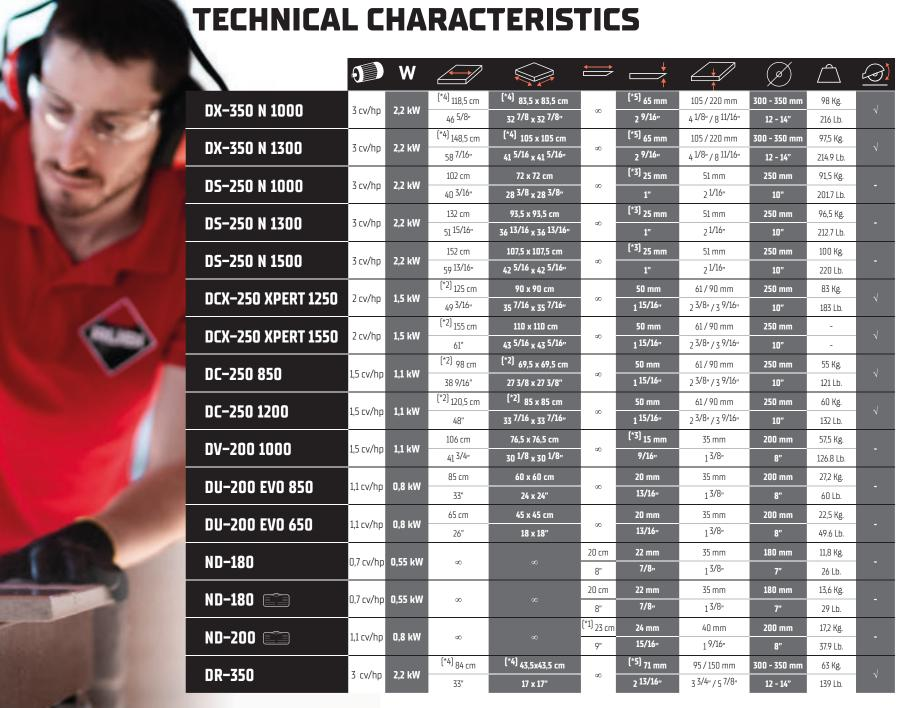
WITHOUT PLUNGE **EFFECT** 



DU-EVO	85	33"		
ND	OX		200	

8"





<sup>(\*1)</sup> With lateral stop.

##

 $\odot$ 

ġ

XX

<sup>(\*2) 13/32&</sup>quot; (10mm) thick material and plunge effect.

(\*3) With special decks for mitering.

<sup>(\*3)</sup> With special decks for mitering. (\*4) With 012" (300mm) blade, 13/32" (10mm) thick material and plunge effect.

<sup>(\*5)</sup> With 014" (350mm) blade. (\*6) Saw head in the lowest position.



## DCX-250 XPERT ZERO DUST



Suitable for intensive cutting of porcelain, stoneware and ceramic tile. For occasional cutting of natural stone such as marble or granite.































The cutting capacities can vary depending on the head position, special flanges and disc diameter.

- Reinforced aluminium chassis with innovative triple beam system and steel sides. Improves the stability and rigidity of the chassis.
- 2 Reinforced cutting guide for a better cut finish.
- New adjustable cooling system. Increases cooling efficiency and reduces water dispersion.
- 4 High performance plunge effect. Cutting height adjustment.
- Includes transport handle and off-road type reinforced wheels, which provide better transportability and handling of the machine.
- · Steel double settling system for improved efficiency and water recovery.
- $\cdot$  Angular measurement with aluminium square adjustable from  $0^{o}$  to  $60^{o}$  for repetitive cuts.
- · Includes reinforced folding legs with folding-prevention system and quick lock.
- · External and easy to remove water tank with 30 L capacity.
- · Includes improved splash guard system with auto-sliding protective cover.
- Patented ZERO DUST system exclusive to RUBI certified by the TNO, for safe exposure thanks to the reduction of the breathable dust particles generated during the cut.
- Ergonomic bi-material handle for comfortable operation of the cutting head.
- · Earth integrated into the chassis.
- · Does not include power cable.
- · Not Supplied with a blade.

#### Accessories



Ref. 51927 Set of flanges Ø170mm DCX-250

	52960	52960	52961	52962
DCX-250 XPERT 1250 —	Voltage	230V-50Hz.	110V-50Hz.	120V-60Hz.
12.10	RPM	2750	2750	3350
	52970	52970	52971	52972
DCX-250 XPERT 1550	Voltage	230V-50Hz.	110V-50Hz.	120V-60Hz.
טרכז	RPM	230V-50Hz	110V-50Hz	120V-60Hz



曲





















## DX-350 N LASER & LEVEL ZERO DUST



For all types of ceramic, porcelain tiles and building materials such as marble, granite, facade and fireproof bricks.

















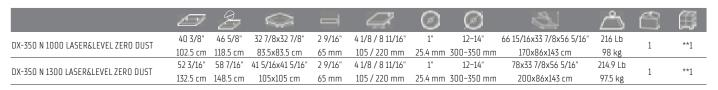












Cutting capabilities may vary depending on the head position, special plates and disc diameter. Ref. 52919 [3F]: 4 CV/HP.

- Motor assembly mounted on sliding bearings for maximum precision and reliability. Perfect finishes.
- 2 Equipped with ZERO DUST system. Tested and certified by TNO.
- 3 Aluminium structure. Lighter cutter with maximum resistance to working conditions.
- 4 High performance plunge effect. Maximum cutting height.
- · Equipped with protective safety system for segmented blades.
- · With thermal security switch.
- · Water pump refrigeration of blade with flow control valve.
- · Diamond blade Ø 14" (350 mm) not included.
- · Allows the use of a 0 12" (300 mm) blade.
- · Adjustable mobile head with plunge effect capability.
- · Retractable legs with "shield" function and wheels for easy transportation.
- · Motor on top and belt transmission.
- · With lateral stop for repetitive cuts.
- · Aluminium working surface removable for easy cleaning.
- · Removable water tank system.
- · 2mW line laser.
- · Circular level for easy field installation.
- · Machine supplied without cable.
- $\cdot$  Supplied with new ZERO DUST system already assembled. Also provided with a second anti-splash standard protector

	Accessories
<u></u>	Ref. 51916 Tile Fixer DV/DC/DS/DX
3	Ref. 51915 Set of flanges 0184mm DX-350
9	Cables with plug

DX-350 N 1000 LASER&LEVEL ZERO DUST	REF.	52905	52906			
	Voltage	230V-50 Hz.	220V-60 Hz.			
	RPM	2800	3400			
	REF.	52915	52916	52917	52918	52919
DX-350 N 1300 LASER&LEVEL ZERO DUST		<b>52915</b> 230V-50 Hz.	<b>52916</b> 230V-60 Hz.	<b>52917</b> 120V-50 Hz.	<b>52918</b> 120V-60 Hz.Inch.	<b>52919</b> 380V/50 Hz.3F





























## DS-250 N LASER & LEVEL ZERO DUST



For wall tiles, floor tiles, porcelain tiles, marble, granite and other materials.





























	£9		Z₹	$\Rightarrow$	0	0	3	Å	Å		Œ
DS-250 N 1000 LASER&LEVEL ZERO DUST	40 3/16"	28 3/8x28 3/8"	2 1/16"	1"	1"	10"	66 15/16x33 7/8x50"	201.7 Lb	243 Lb	1	**1
D3 230 N 1000 EASERGEEVEL ZERO D031	102 cm	72x72 cm	51 mm	25 mm	25.4 mm	250 mm	170x86x127 cm	91.5 kg	110 kg	1	1
DS-250 N 1300 LASER&LEVEL ZERO DUST	51 15/16"	36 13/16x36 13/16"	2 1/16"	1"	1"	10"	78x33 7/8x50"	212.7 Lb	265 Lb	1	**1
D2-520 N 1200 FRZEKØFENET SEKO DOZI	132 cm	93.5x93.5 cm	51 mm	25 mm	25.4 mm	250 mm	200x86x127 cm	96.5 kg	120 kg	ğ	1
DS-250 N 1500 LASERALEVEL ZERO DUST	59 13/16"	42 5/16x42 5/16"	2 1/16"	1"	1"	10"	86 5/8x33 7/8x50"	220 Lb	276 Lb	1	**1
D2-520 N 1200 FAZEKØTENET SEKO DOZI	152 cm	107.5x107.5 cm	51 mm	25 mm	25.4 mm	250 mm	220x86x127 cm	100 kg	125 kg	1	1

Cutting capabilities may vary depending on the head position, special plates and disc diameter. Ref. 52945 [3F]: 4 CV/HP.

- Motor assembly mounted on sliding bearings for maximum precision and reliability.

  Perfect finishes.
- Equipped with ZERO DUST system. Tested and certified by TNO.
- Wheels and handle included. Easy transport.
- 4 Aluminium structure. Lighter cutter with maximum resistance to working conditions.
- · Removable aluminium tables for easy cleaning of the machine.
- · With thermic security switch.
- · Water pump refrigeration of blade with flow control valve.
- · Diamond blade Ø10" (250mm) not included.
- · With a double set of flanges, one especially designed for mitre cuts.
- · Motor assembly mounted on sliding bearings for maximum accuracy mitre cuts.
- · Safety protector for segmented blades.
- · With lateral stop for repetitive cuts.
- Retractable legs with "shield" function and wheels for easy transportation.
- · Removable water tank system.
- · 2mW line laser.
- · Spirit level for easy field installation.
- · Machine supplied without cable.
- Supplied with new ZERO DUST system already assembled. Also provided with a second anti-splash standard protector

	Accessories
-	Ref. 51916 Tile Fixer DV/DC/DS/DX
H	Ref. 51914 Roller Table Extension DU/DC/DS/DX (from 2013)
9	Cables with plug

DS-250	REF.	52920	52922		
N 1000 LASER&LEVEL-	Voltage	230V-50 Hz.	220V-60 Hz.		
ZERO DUST	RPM	2800	3400		
DS-250	REF.	52930	52934		
N 1300 LASER&LEVEL-	Voltage	230V-50 Hz.	120V–60 Hz.inch.		
ZERO DUST	RPM	2800	3400		
DS-250	REF.	52940	52942	52944	52945
N 1500 LASER&LEVEL- ZERO DUST	Voltage	230V-50 Hz.	220V-60 Hz.	120V–60 Hz.Inch.	380V-50 Hz. 3F
	RPM	2800	3400	3400	2800

曲






























## DC-250 ZERO DUST



For all types of ceramic and porcelain tiles and other materials.





























	D	9		4	=	0	Ø	2	$\triangle$	Å	<u> </u>		$\square$		
DC-250 850 ZERO DUST	33 11/16"	38 9/16"	27 3/8x27 3/8"	2 3/8 / 3 9/16"	1 15/16"	2/	10"	53 15/16x32 5/16x51 9/16"	121 Lb	154 Lb	2/	1	**1		
שנ־2טט סטט צבאט שטטו	85.5 cm	98 cm	69.5x69.5 cm	61 / 90 mm	50 mm	nm V	mm v	251	250 mm	137x82x131 cm	55 kg	70 kg	V	1	1
DC-250 1200 ZERO DUST	42 1/2"	47 7/16"	33 7/16x33 7/16"	2 3/8 / 3 9/16"	1 15/16"	.1	10"	63x32 5/16x51 9/16"	132 Lb	165 Lb	-1		**1		
DC-250 1200 ZERU DUSI	108 cm	120.5 cm	85x85 cm	61 / 90 mm	50 mm	V	250 mm	160x82x131 cm	60 kg	75 kg	٧	1	1		

The cutting capacities may vary depending on the position of the head, special flanges and disc diameter.

# Equipped with ZERO DUST system. Tested and certified by TNO.

- 2 DC-250 1200, chassis with anti-corrosion treatment.
- 3 With adjustable rule (0 to 60°) with lateral stop.
- 4 Plunge effect allowing adjustment to cutting height.
- Extruded aluminium tables, removable for easy cleaning of the machine.
- $\cdot$  Single phase direct drive motor, 1.1 kW (1.5 hp) with thermal protector.
- · Water pump refrigation of blade with flow control.
- · High structural rigidity in chassis.
- · Mobile head on bearings and foldable at 45 ° for miter cuts.
- · Includes diamond disc CEV-SUPERPRO 0250 mm (except Ref. 54997 and 54998).
- · Machine supplied without cable.
- Supplied with new ZERO DUST system already assembled. Also provided with a second anti-splash standard protector.

	Accessories
12 -	Ref. 54999 Laser & Level Kit DV/DC/DS/DX
2220	Ref. 54822 Lateral Stop for DC/DS/DX
-	Ref. 51916 Tile Fixer DV/DC/DS/DX
-	Ref. 54993 Table Extension DV/DC

	REF.	54933	54934	54935	
DC-250 850 ZERO DUST —	Voltage	230V-50Hz.	220V-60Hz.	110V-50Hz.	
	RPM	2790	2790	2790	
	REF.	55941	55942	55943	54998
DC-250 1200	Voltage	230V-50 Hz.	220V-60 Hz.	110V-50 Hz.	230V-50 Hz.
ZERO DUST —	RPM	2790	2790	2790	2790 + CPA SUPER PRO































## **DV-200 1000**



### For all types of ceramic and porcelain tiles and other materials.









DV-200 1000











106 cm 76.5x76.5 cm



35 mm

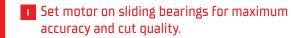


15 mm





The cutting capacities may vary depending on the position of the head, special flanges and disc diameter.



# <sup>2</sup> C<sup>3</sup> System, improves blade's cleaning and cooling for a higher performance.

# Removable aluminum tables for easy cleaning of the machine.

- · Includes diamond disc CEV PRO Ø 200 mm.
- · Direct motor, single phase 1.1 kW (1.5 HP) with thermal protector.
- · Water pump refrigeration of blade with flow control.
- · Reinforced chassis, greater structural rigidity.
- · Adjustable lateral stop (0 ° to 60 °) for repetitive cuts.
- · Large work area (100x48.5cm) suitable for large formats.
- · Working height of 84.5 cm. for improved user ergonomics.
- · Double Switch (ON/OFF) quick and easy access.
- $\cdot$  Foldable head at 45° for miter cuts that can cut up to 106cm length.
- Equipped with C<sup>3</sup> SYSTEM. The most effective cooling and cleaning system for blades. Front blade cooling diffuser with 5 positions depending on the hardness or the abrasion of the material.
- · Machine supplied without cable.

	Accessories
12 -	Ref. 54999 Laser & Level Kit DV/DC/DS/DX
-	Ref. 54993 Table Extension DV/DC
<u></u>	Ref. 51916 Tile Fixer DV/DC/DS/DX
-	Ref. 51910 Base Lateral Stop DV/DC/DS/DX

	REF.	54911	54913	54914
DV-200 1000	Voltage	230V-50 Hz.	110V-50Hz.	120V-60Hz.
	RPM	2790	2790	2790

































## **DU-200 EVO**



## To cut ceramic and porcelain wall and floor tiles.



- Built-in foldable legs. Very easy to fix.
- With wheels and handle for a more comfortable transport and handling.
- 3 External water tank, easy to handle and clean.
- <sup>4</sup> C<sup>3</sup> System, improves blade's cleaning and cooling for a higher performance.
- Motor assembly mounted on sliding bearings and foldable for mitre cuts
- · With lateral stop for repetitive cuts and adjustable square from 0 to 45°.
- Direct drive motor with thermal protector and reinforced chassis.
- · Corrugated tube to protect power cable and water pipe.
- Equipped with C<sup>3</sup> SYSTEM. The most effective cooling and cleaning system for blades. Front blade cooling diffuser with 5 positions depending on the hardness or the abrasion of the material.
- · Bi-material handle, better ergonomics.
- · With CEV-SUPERPRO diamond disc 0 200 mm.

Accessories
Ref. 5973 Cleaning Block
Ref. 5974 N-Cleaning Block

























		$\Leftrightarrow$	₽		0	0	3	$\triangle$		
DU-200 EVO 650	25 9/16"	17 11/16×17 11/16"	1 3/8"	13/16"	2/	8"	46 1/16x15 3/8x40 3/16"	49.6 Lb	1	n
DU-200 EVO 630	65 cm	45x45 cm	35 mm	20 mm	٧	200 mm	117x39x102 cm	22.5 kg	1	7
011 200 570 050	33 7/16"	24x24"	1 3/8"	13/16"	.1	8"	53 9/16x15 3/8x40 3/16"	60 Lb	1	,
DU-200 EVO 850	85 cm	60x60 cm	35 mm	20 mm	V	200 mm	136x39x102 cm	27.2 kg	1	0

The displayed product may not correspond exactly with the actual model.

	REF.	55903	55905	55906	55907	55938	55939
DU-200 EVO 650	Voltage	230V- 50Hz.	230V- 50Hz. UK	110V- 50Hz. UK	120V- 60Hz. USA	220V- 60Hz.	240V- 50Hz. AUS.
FA0 020	RPM	2915	2915	2670	3200	3490	2915
	REF.	54975	54976	54977	54974		
DU-200 EVO 850	REF. Voltage	<b>54975</b> 230V- 50Hz.	<b>54976</b> 120V- 60Hz. USA	230V-	<b>54974</b> 110V 50Hz. UK		





#



























(o)

# ND-200



Portable cutter, ideal for finishings and renovations. For cutting ceramic tiles and other materials.















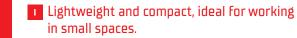








The cutting capacities may vary depending on the position of the head, special flanges and disc diameter.





- 3 Fast positioning system at 45°. Easy to use.
- 4 Removable disk protector for vertical cuts. Simplifies creation of light boxes, frames, etc...
- · CEV-PRO 08" (200mm) diamond blade included.
- · Water refrigeration of the blade.
- · Lateral stop to allow repetitive cuts.
- · Electric cable: 4.9ft (1,5m).
- · Direct drive with thermal protector.



REF.	45910	45915	45911	45916
Voltage	230V-50 Hz.	230V-50 Hz.UK	220V-60 Hz.	110V-50 Hz.UK
RPM	2770	2770	2770	2770
	Voltage	Voltage 230V-50 Hz.	Voltage         230V-50 Hz.         230V-50 Hz.UK	<b>Voltage</b> 230V-50 Hz. 230V-50 Hz.UK 220V-60 Hz.



XX



Portable cutter, ideal for finishings and renovations. For cutting ceramic tiles, ideal for floor and wall tiles.



- Water refrigeration of the blade.
- 2 With foldable table for mitre cutting up to 7 7/8" (20cm).
- 3 With lateral stop for repetitive cuts.
- 4 Guide for 45° cuts.
- · Single-phase motor.
- · For wall tiles, floor tiles and other materials.
- · Diamond blade 07" (180mm) included.
- · With thermic security switch.
- · Electric cable: 4.9ft (1,5m).
- · Model with carry case, supplied with 2 blades. (Ref. 25945, 25964, 24956)






















	REF		5	RPM			ὢ	∠Z	0	3	Å										
ND-180	25925	_	230V-50 Hz.	2800	00	00	8"	13/8"	7"	15 9/16x15 3/16x9 5/8"	26 Lb	1	24								
ND 100	23723		210 0 112.	2000	ω.	ω.	20 cm	35 mm	180 mm	39.5x38.5x24.5 cm	11.8 kg	1	24								
ND-180	25926	_	120V-60 Hz.	2800			8"	1 3/8"	7"	15 9/16x15 3/16x9 5/8"	26 Lb	1	24								
ND-160	23720	-	12UV-0U HZ.	2000	00	∞	20 cm	35 mm	180 mm	39.5x38.5x24.5 cm	11.8 kg	1									
ND-180	25927						_		- 220V-60 Hz.	2000		~~	8"	1 3/8"	7"	15 9/16x15 3/16x9 5/8"	26 Lb	1	24		
ND-180	23921	-	22UV-0U HZ.	2800	00	∞	20 cm	35 mm	180 mm	39.5x38.5x24.5 cm	11.8 kg	1	24								
ND-180 USA	25963	_	120V-60 Hz.	2800	~	~	8"	13/8"	7"	15 9/16x15 3/16x9 5/8"	26 Lb	1	24								
ND 100 03A	23703		12UV-OU HZ.	2000	2000	2000	00	00	00	∞	20 cm	35 mm	180 mm	39.5x38.5x24.5 cm	11.8 kg	1	24				
ND-180	25945	V	230V-50 Hz.	2800		00	8"	1 3/8"	7"	15 9/16x15 3/16x9 5/8"	29.01 Lb	1	12								
ND-100	23743	V 23UV-3U H	23UV-3U NZ.	2000	00	00	20 cm	35 mm	180 mm	39.5x38.5x24.5 cm	13.16 kg	1	12								
ND 100 III/	7/05/	ما	1 2704 50 11	2000			8"	1 3/8"	7"	15 9/16x15 3/16x9 5/8"	29.01 Lb	1	12								
ND-180 UK.	24956	٧	٧	٧	٧	٧	٧	٧	√	٧	230V-50 Hz.	2800	∞	∞	20 cm	35 mm	180 mm	39.5x38.5x24.5 cm	13.16 kg	1	12





##

























## **DR-350 ZERO DUST**



For all types of building materials like: masonry bricks, facade bricks, fireproof bricks, marble, granite and ceramic tiles.



- Head with high performance plunge effect.
  Large cutting capacity.
- 2 Equipped with ZERO DUST system. Tested and certified by TNO.
- 3 Large table for a larger work surface and comfort.
- 4 Steel structure robustness. Increased resistance to the demands of intensive work.
- · Equipped with protective safety system for segmented blades.
- · With thermal protector. Except three-phase motors.
- · Adjustable head to 45°.
- · Large table 23 1/16"x19 1/2" (58.5x49.5cm).
- · Blade refrigeration by water pump with integrated regulation valve.
- · Diamond blade 012-14" (300-350mm) not included.
- · Machine supplied without cable.
- · Direct drive.
- Supplied with new ZERO DUST system already assembled. Also provided with a second anti-splash standard protector.

	Accessories
9	Cables with plug





























DR-350 ZERO DUST 28 1/8" 33 1/16" 17 1/8x17 1/8" 3 3/4 / 5 7/8" 12-14" 45 1/4x27 3/16x52 3/16" 139 Lb \ \ 1 **1  71.5 cm 84 cm 43.5x43.5 cm 95 / 150 mm 300-350 mm 115x69x132.5 cm 63 kg		<u> </u>	2	$\Leftrightarrow$	4	0	9	Å	<u> </u>		Œ
	ND_Z5N 7EDN NIICT	28 1/8"	33 1/16"	17 1/8x17 1/8"	3 3/4 / 5 7/8"	12-14"	45 1/4x27 3/16x52 3/16"	139 Lb	2/	1	**1
	ורחת מאחז חרר את	71.5 cm	84 cm	43.5x43.5 cm	95 / 150 mm	300-350 mm	115x69x132.5 cm	63 kg	٧	1	1

	REF.	56940	56948
DR-350 ZERO DUST	Voltage	230V-50 Hz.	380V-50 Hz.3F
	RPM	2800	2800



#

(o)

XX

The cutting capacities may vary depending on the position of the head, special flanges and disc diameter.

Pof 54048 (XF) & CV/HP





#### **Cleaning Block**





(o)

# ACCESSORIES FOR ELECTRIC CUTTERS





• Specifically designed to bring back the diamonds on the rim of diamond blades when cutting porcelain.

	REF	
N-CLEANING BLOCK	05974	5



· For cleaning of diamond blades.

	REF	
CLEANING BLOCK	05973	5

Set of flanges for mitring cuts.





- · Great accuracy when making miters cuts.
- · Available in several models.

	REF	
SET OF FLANGES 0184MM DX-350	51915	1
SET OF FLANGES 0170MM DCX-250	51927	1
SET OF FLANGES 0130MM DV/DC/DX-250	57991	1







- · With rollers to simplify movement of the tiles.
- · With adjustable foldable legs.
- · Work surface 26 9/16"x22 5/8" (675x575mm) and maximum weight 154lb (70kg).
- · Installation on both sides of the machine.

	REF	
ROLLER TABLE EXTENSION DU/DC/DS/DX (FROM 2013)	51914	1

#### **Table Extension**





- $\cdot$  Increases work surface for large format tiles. 23 5/8"(600x230mm).
- · Maximum weight: 22Lb, (10kg).
- · Available in several models.

	REF	
TABLE EXTENSION DS/DX (FROM 2014)	54991	1
TABLE EXTENSION DV/DC	54993	1

XX

#### Tile Fixer DV/DC/DS/DX



#### Lateral Stop for DC/ DS/DX



# Base Lateral Stop for DV/DC/DS/DX





- · Allows the fixing of the tile during cutting, thus avoiding sudden movements.
- · Accessory adaptable to DV,DC,DS and DX series (up to 2009).

	REF	
TILE FIXER DV/DC/DS/DX	51916	1



- · Lateral Stop 19 11/16" (50cm).
- · Facilitates positioning of the tile, while reducing the percentage of errors.
- · Accessory adaptable to DW-250-NL (up to 2012).

	REF	
LATERAL STOP FOR DC/DS/DX	54822	1



- · Makes 45° cuts easier when finishing skirting boards.
- · Precise adjustments to ensure parallelism of cut.
- · Customised accessory for DV/DC/DS & DX cutters.

	REF	
BASE LATERAL STOP DV/DC/DS/DX	51910	1

#### Lateral Stop DV-200





- · Lateral stop 47 5/8" (121cm) length.
- · Ideal for blocking large pieces.
- · Exclusive for DV-200 1000 model.

	REF	
LONGITUDINAL LATERAL STOP FOR DV-200	54994	1

# Adjustable length Lateral Stop DC/DS/DX



- · For fixing large format tiles.
- · Adjustable to the maximum length of electric cutter.
- Tile is held laterally thus avoiding any movement.
- Especially suitable for blocking and execution of repetitive miter.

	REF	
ADJUSTABLE LENGTH LATERAL STOP DC/DS/DX	54844	1

# Laser & Level Kit DV/DC/



- · Kit includes:
- · Circular bubble level to facilitate proper positioning of the electric cutter.
- · Laser Tracer indicating the passage of the disc and facilitates placement of material.
- · Laser power: 2 mW
- · Laser Class: 2

	REF	
LASER & LEVEL KIT DV/DC/DS/DX	54999	1



































RUBI



























## **ELECTRIC CUTTING AND MITERING SAWS**

	FLANGES INCLUDED	ACCESORIES AVAILABLE	USE
DV 750 N	Ø 90 mm	Ø 184 mm	INCREASED CUTTING THICKNESS
DX-350 N	70 111111	0 68 mm	MITER CUT
DS-250 N	0 90 mm		MITER CUT
	0 138 mm		MITER CUT
	0 90 mm	0 130 mm	MITER CUT
DCX-250 XPERT		0 170 mm	
DC-250	0.00	0 130 mm	MITED CUT
	0 90 mm	0 170 mm	MITER CUT
DV-200 1000	0 90 mm	0 130 mm	MITER CUT
DU-200 EVO	Ø 65 mm	-	-

#### **FLANGE AVAILABLE**

FI ANGES

Ø 250	0 170 mm

correct voltage cabl Country of destination · Approximate length	on.	ug which is suitabl	e for the
	REF	5	
CABLE WITH PLUG 230/50 EUR	58850	230V - 50 HZ.EUR	1
CABLE WITH PLUG 380/50 EUR	58851	380V-50 HZ.EUR	1
CABLE WITH PLUG 110/50 UK	58852	110V-50 HZ.UK	1
CABLE WITH PLUG 230/50	58853	230V-50 HZ.UK	1

58854 120V-60 HZ.15 A 12AWG USA

58856 220V-60 HZ.15 A 12AWG USA

58863 230V - 50 HZ. 10A AUSTR.

 $\cdot$  For machines supplied without cable, please include both the reference of the machine and the reference of the

CABLE WITH PLUG 120/60

15A 12AWG USA CABLE WITH PLUG 220/60

15A 12AWG USA CABLE WITH PLUG 230/50

# **ELECTRIC CUTTING AND MITERING SAWS**

	ND	DV-200	DC-250	DS-250	DCX-250	DX-350	DR-350	
			<del>/ ●                                   </del>					
N-CLEANING BLOCK	05974	05974	05974	05974	05974	05974	05974	
CLEANING BLOCK	05973	05973	05973	05973	05973	05973	05973	
CET OF FLANCES FOR MITERING CUTS		E7001	57991		57991	E101E		
SET OF FLANGES FOR MITERING CUTS		57991	51927		51927	51915		
ROLLER TABLE EXTENSION		51914	51914	51914	51914	51914		
TABLE EXTENSION		54993	54993	54991	54993	54991		
TILE FIXER DV/DC/DS/DX		51916	51916	51916	51916	51916		
LATERAL STOP FOR DC/DS/DX			54822	54822	54822	54822		
BASE LATERAL STOP FOR DV/DC/DS/DX		51910	51910	51910	51910	51910		
LATERAL STOP DV-200		54994						
ADJUSTABLE LENGTH LATERAL STOP DC/DS/DX			54844	54844	54844	54844		
LASER & LEVEL KIT DV/DC/DS/DX		54999	54999	54999	54999	54999		

























## **CIRCULAR SAW TC-180**



Precise cutting on large format materials.

For dry and wet cutting of ceramic, porcelain and other materials.



CE

	REF		RPM	W	5	Z,	0	0	8	0	Å	Å		Œ
TC-180	50939	$\checkmark$	5800	1800 W	230V / 50-60Hz	2 3/16"	7"	7/8" 22.2 mm	13x17 11/16x14 15/16" 33x45x38 cm	$\sqrt{}$	14.8 Lb 6.7 kg	24 Lb 11 kg	1	10

- Practical cutter and easy to use for large pieces.
- 2 Double cooling system, wet and dry. Greater adaptability to environment.
- Guiding mark for better visibility of the line of cut.
- 4 Easy adjustment of cutting thickness.

  Greater versatility and adaptability to the different materials.
- · Especially suitable for large pieces.
- Allows the user to reduce manipulation, handling heavy or akward use.
- · Content:
- Blade Ø180mm TCR-180 SUPERPRO.
- Parallel guide.
- Cable with PRCD switch (differential).
- Cone reducer for vacuum cleaner.
- Transport case.

	Accessories
	Ref. 50956 80cm Guide for TC–180 (31 1/2")
	Ref. 50957 Guide connector
-	Ref. 50958 Fixing C-clamp





XX

RUBI

(o)



# ACCESSORIES FOR CIRCULAR SAW TC-180



- Kit includes:
- 1 x Circular Cutter TC-180 230V 50/60Hz (Ref. 50939),
   1 x Blade TCR-180 (Ref. 31975), 2 x Guide 80 cm.
   for TC-180 (Ref. 50956), 1 x Connector guides (Ref. 50957), 2 x Fixing Clamps (Ref. 50958).

	REF		Ħ
TC-180 230V/50-60HZ KIT	50994	1	8

TC-180 Guides



**Guide Connector** 



Fixing C-clamp





- · Aluminium Guide for straight cuts.
- · Ability to connect multiple guides through the connector [Ref. 50957].

	REF	2	Å	
80CM GUIDE FOR TC-	50956	32 5/16x7 5/16x13/16"	2.78 Lb	1
180 (31 1/2")	30730	82x18.5x2 cm	1.26 kg	1
120CM GUIDE FOR TC-	50959	47 5/8x7x13/16"	4 Lb	1
180 (47 1/4")	JU939	121x18x2 cm	1.8 kg	1



· Allows the connection of multiple guides to increase cutting length.

	REF	
GUIDE CONNECTOR	50957	1



 Highly recommended for fixing the guide on the tile and preventing movement through out the cut, thus achieving a cleaner cut.

	REF	
FIXING C-CLAMP	50958	1



#























 $\odot$ 

#### PRO-EDGER BEVELLING AND MITRING ACCESSORY





Professional portable system for intensive use, especially designed for dry bevelling and mitring principally of large format tiles. It can bevel and mitre porcelain, ceramic and any natural stone material of any length.





- It makes mitre cuts at 45° up to a maximum thickness of 20 mm, and with no thickness limitation for bevelling.
- Progressive bevelling and mitring at different depths to prolong the useful life of the grinding wheel and make bevelling easier for the user.
- Compatible with 115 & 125mm angle grinders with cable or battery that are easily and safely fitted thanks to the joint made with an M14 threaded shaft and quick-fastening belt.
- Sealed high-speed bearings, to prevent the ingress of dust generated during the bevelling or mitring.
- · Highly wear-resistant polyethylene slides.
- · A vacuum cleaner can be easily fitted for dust extraction (ZERO-DUST).
- · Quick and simple grinding wheel change.
- · Chassis with carbon steel sheet.
- · Highly friction-resistant white polyethylene slides
- · Plastic handle.
- · Sealed single-row deep-groove ball bearings.
- · 45° x 20 mm grinding wheel included (ref. 16946).
- Compatible with ZERO DUST system by means of a clip for fixing a vacuum cleaner.
- · PVC plastic grinding wheel guard.
- · Fixing to angle grinder by means of a 14 mm diameter shaft and quick fastening belt.
- Compatible with 115 & 125mm angle grinders with cable or battery up to 850 W. Up to 100 mm diameter handle.
- · Progressive wear bevelling and mitring is adjustable by 10 mm.
- · A damp cloth is recommended for cleaning.
- · Lubrication is not necessary.

	Accessories
111	Fine Grit Mitre Grinding Wheel
10	Turbo Twist Coarse Grit Mitre Grinding Wheel
-	Fine Grit Bevel Grinding Wheel



XX

# ACCESSORIES FOR BEVELLING AND MITRING

# Fine Grit Mitre Grinding Wheel



#### Turbo Twist Coarse Grit Mitre Grinding Wheel







- · Grinding wheel for mitring.
- · Diamond grits fixed by means of a vacuum brazing system.
- Recommended for use with ANGLE GRINDERS between 9000 12000 rpm.
- · 45° type tool with 1–2 mm edge.
- · Internal diameter: 16.1 mm (M16 thread).

	REF	Ø	0		RPM	
45X20 SMOOTH FINE	16946	3 11/16"	0"	13/16"	12000 max.	1
GRIT GRINDING WHEEL	10740	94 mm	M16 mm	20 mm	12000 IIIdX.	1
45X15 SMOOTH FINE	1/005	3 5/16"	0"	9/16"	12000	1
CDIT CDINDING WHEEL	16985	9/1 mm	M16 mm	15 mm	12000 max.	1

- $\cdot$  Grinding wheel for mitring.
- $\boldsymbol{\cdot}$  Diamond grits fixed by means of a vacuum brazing system.
- $\cdot$  Recommended for use with ANGLE GRINDERS between 9000 12000 rpm.
- The TURBO TWIST model can be used for grinding before finishing with a fine grit, as its grooved design can chip the tile profile.
- · Internal diameter: 16.1 mm (M16 thread).

	REF	0	0		RPM		
TURBO TWIST COARSE	16984	3 5/16"	0"	9/16"	12000 max.	1	
45X15	WHEEL 10984		M16 mm	15 mm	12000 IIIdX.	1	


# Fine Grit Bevel Grinding Wheel





- · Grinding wheel for bevelling.
- · Diamond grits fixed by means of a vacuum brazing system.
- · Recommended for use with ANGLE GRINDERS between 9000 12000 rpm
- · Round finish available on 5 and 10 mm radius.
- · Internal diameter: 16.1 mm (M16 thread).

	REF	0	0		RPM	
FINE GRIT R.5	16957	2 5/8"	0"	1/4"	12000 max.	1
GRINDING WHEEL	10737	66 mm	M16 mm	6 mm	12000 IIIdX.	1
FINE GRIT R.10	1/050	3"	0"	7/16"	12000	1
GRINDING WHEEL	16958	76 mm	M16 mm	11 mm	12000 max.	1































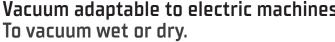


# **AS-30 PRO VACUUM CLEANER**



Vacuum adaptable to electric machines



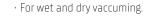












- · Power: 1400 W.
- · Airflow: 58 I / s.
- · Vacuum: 180 mbar. (18 psi.)
- · Capacity: 30 I.
- · Double switch: On / Off and automatic start.
- · Socket for electric tool (max.2000W)
- · Electrical cable: 4 m.
- · Accessories included:
- · Hose, nozzle (35/37 mm)and crevice tool.
- Steel pipes.
- Wet brush.
- Filter damp sponge for wet.
- HEPA filter for dry.

	Accessories
1	Ref. 50964 AS–30 PRO Vacuum Cleaner Paper Bag.
	Ref. 50998 AS–30 PRO Vacuum Cleaner Dry Filter
	Ref. 50999 AS-30 PRO Vacuum Cleaner Wet Filter.





XX

RUBI

##

(o)

## ACCESSORIES AS-30 PRO

 Range of accessories compatible with AS-30 PRO vacuum cleaner.

# AS-30 PRO Vacuum Cleaner AS-30 PRO Vacuum Cleaner



- · Paper bag for dust vacuuming.
- · Compatible with AS-30 PRO.
- · Biodegradable.
- · 4 units set.

	REF	
AS-30 PRO VACUUM CLEANER PAPER BAG.	50964	1

# AS-30 PRO Vacuum Cleaner AS-30 PRO Vacuum Cleaner





- · Filter for wet vacuuming.
- · Compatible with AS-30 PRO.
- · 2 units set.

	REF	
AS-30 PRO VACUUM CLEANER WET FILTER.	50999	1

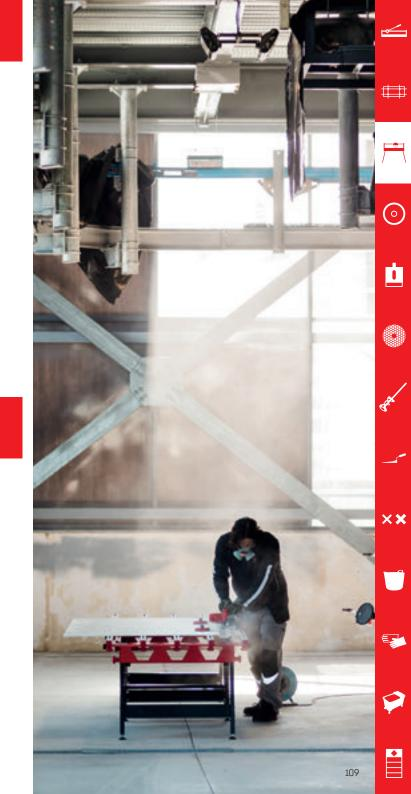
#### AS-30 PRO Vacuum Cleaner Dry Filter





- · HEPA filter for dry vacuuming.
- · Compatible with AS-30 PRO.
- · Minimum particle size: 5 µm.

	REF	
AS-30 PRO VACUUM CLEANER DRY FILTER	50998	1





# DIAMOND BLADES

Dry cutting diamond blades Wet cutting diamond blades























XX


· Diamond blades without need of water for cooling.











- · For cutting materials > 25 mm thickness.
- · Only for straight cuts, not suitable for mitering.

	REF	Ø	0	φ	0	RPM	
STT 115	30974	4 1/2"	7/8"	0.085	3/8"	13300 max.	1
SUPERPRO		115 mm	22.2 mm	2.2 mm	10 MM		
STT 230	7007/	9"	7/8"	0.085	3/8"	//[0	1
SUPERPRO	30976	230 mm	22.2 mm	2.2 mm	10 mm	6650 max.	1







- · Recommended for cutting building materials such as brick, concrete, terrazzo.
- · The fastest. Maximum speed and best blade's cooling. To cut materials with more than 1" (25 mm) thickness.
- · Perforated steel blade to improve cooling and diminish cut's
- · Only for straight cuts, not suitable for mitering.

	REF	0	<b>②</b>	9	Φ	RPM		
SEV 115	25915	4 1/2"	7/8"	0.060"	5/16"	13300 max.	1	
PRO	23713	115 mm	22.2 mm	1.6 mm	8 mm	13300 IIIdX.	1	
SEV 125	32940	5"	7/8"	0.060"	5/16"	12250 max.	1	
PRO	32740	125 mm	22.2 mm	1.6 mm	8 mm	12230 IIIdX.	1	
SEV 180	25938	7"	7/8"	0.060"	5/16"	8500 max.	1	
PRO	23730	180 mm	22.2 mm	2 mm	8 mm	8500 IIIdX.	1	
SEV 230	25916	9"	7/8"	0.090"	5/16"	6650 max.	1	
PRO	23910	230 mm	22.2 mm	2.3 mm	8 mm	000U IIIdX.	1	





## Ceramic tiles continuous rim diamond blade (CSV)


















8115 mm. 14 --

- Recommended for cutting building materials such as bricks, concrete, terrazzo.
- · A great combination. High performance and cutting speed with high standard finishes.
- · Only for straight cuts, not suitable for mitering with angle grinder.

	REF	0	<b>3</b>	9	Φ	RPM	
TSV 115	25917	4 1/2"	7/8"	0.080"	5/16"	13300 max.	1
PRO	23717	115 mm	22.2 mm	2 mm	8 mm	13300 IIIdX.	1
TSV 125	31980	5"	7/8"	0.085"	5/16"	12250 max.	1
PRO	31700	125 mm	22.2 mm	2.2 mm	8 mm	1223U IIIdX.	1
TSV 230	25918	9"	7/8"	0.095"	5/16"	6650 max.	1
PRO	23710	230 mm	22.2 mm	2.5 mm	8 mm	000U IIIdX.	1
TSV 125	31982	5"	7/8"	0.080"	5/16"	12250 max.	1
SUPERPRO	31782	125 mm	22.2 mm	2 mm	8 mm	1223U IIIdX.	1

- $\cdot$  Blade for general cut of ceramic tiles as wall tile, floor tiles, porcelain.
- The best finish. To cut ceramic tiles and other stone coating materials with less than 3/4" (20 mm) thickness.
- $\cdot$  Only for straight cuts, not suitable for mitering with angle grinder.

	REF	0	0	9	Φ	RPM	
CSV 115	25910	4 1/2"	7/8"	0.060"	5/16"	13300 max.	1
PRO	23710	115 mm	22.2 mm	1.6 mm	8 mm	13300 IIIdX.	1
CSV 125	31915	5"	7/8"	0.060"	5/16"	12250 max.	1
PRO	21412	125 mm	22.2 mm	1.6 mm	8 mm	12230 IIIdX.	1
CSV 115	30882	4 1/2"	7/8"	0.060"	5/16"	13300 max.	1
SUPERPRO	J0002	115 mm	22.2 mm	1.6 mm	8 mm	ווומא.	1
CSV 125	30883	5"	7/8"	0.060"	5/16"	12250 max.	1
SUPERPRO	20882	125 mm	22.2 mm	1.6 mm	8 mm	1225U IIIdX.	1
CSV 230	70000	9"	7/8"	0.075"	5/16"	//[0	1
SUPERPRO	30888	230 mm	22.2 mm	1.9 mm	8 mm	6650 max.	1

- Recommended blades to cut hard materials such as granite, slate, quartzite, rustic tiles, klinker and porcelain tile.
- · Robust blade, ready to support high tensions in the extremes of the blade.
- $\cdot$  For cutting materials > 3/4" (20 mm) thickness.
- · High cutting speed.
- · Reinforced blade.
- · Is suitable for miter cuts.

	REF	0	0	9	Φ	
TVR 115 SUPERPRO	30986	4 1/2"	7/8"	0.055"	3/8"	1
ו אאן און אין	30700	115 mm	22.2 mm	1.4 mm	10 mm	1
TVR 125 SUPERPRO	30987	5"	7/8"	0.055"	3/8"	1
TVR 123 SUPERPRU	30707	125 mm	22.2 mm	1.4 mm	10 mm	1







##





















RUBI

 $\odot$ 

××



### Hard materials segmented diamond blade "CANTERO" (SCA)




#### Porcelain tiles continuous rim diamond blade (CPR)









- · Recommended blade for cutting hard materials such as granite, rustic tiles, clinker, refractory, slate, quartzite and porcelain tile.
- · The specific design of the diamond band offers greater speed of cutting harder materials without sacrificing finish quality.
- · Only for straight cuts, not suitable for mitering.

	REF	0	<b>3</b>	φ	Φ	RPM	
TVA 115	31932	4 1/2"	7/8"	0.055"	3/8"	13300 max.	1
SUPERPRO	31732	115 mm	22.2 mm	1.4 mm	10 mm	13300 IIIdX.	1
TVA 125	31933	5"	7/8"	0.055"	3/8"	12250 max.	1
SUPERPRO	31733	125 mm	22.2 mm	1.4 mm	10 mm	1225U IIIdX.	1
TVA 180	31934	7"	7/8"	0.060"	3/8"	8500 max.	1
SUPERPRO	31734	180 mm	22.2 mm	1.6 mm	10 mm	8500 IIIax.	1
TVA 230	71075	9"	7/8"	0.060"	3/8"	//[0	1
SUPERPRO	31935	230 mm	22.2 mm	1.6 mm	10 mm	6650 max.	1

- · Recommended for cutting high hardness natural stones such as granite, basalt, quartzite, concrete drive, etc.
- · Long life and high performance. Bar of 12 mm.
- · High speed cutting.
- · For cutting materials > 25 mm thickness.
- · Only for straight cuts, not suitable for mitering.

	REF	0	0	9	Φ	RPM	
SCA 230	30904	9"	7/8"	0.120"	1/2"	//[0	1
SUPERPRO		230 mm	22.2 mm	3 mm	12 mm	6650 max.	1

- · Recommended blade to cut fine porcelain tiles with less than 3/4" (20 mm) thickness.
- · The best finish.
- · Only for straight cuts, not suitable for mitering with angle grinder.

	REF	Ø	0	0	0	RPM	
CPR 115	30972	4 1/2"	7/8"	0.060"	5/16"	13300 max.	1
SUPERPRO	JU7/2	115 mm	22.2 mm	1.7 mm	8 mm	13300 IIIdX.	1
CPR 125	70077	5"	7/8"	0.060"	5/16"	12250 max.	1
SUPERPRO	30973	125 mm	22.2 mm	1.7 mm	8 mm	1223U IIIdX.	1





#### **Porcelain Tiles J-Slot** Diamond Blade (CPJ)













- · Recommended blade to cut fine porcelain tiles.
- · High performance and fast cutting speed with high quality finishes.
- · Only for straight cuts, not suitable for mitring with angle grinder.

	REF	0	<b>3</b>	φ	Φ	RPM	
TCR 115	31972	4 1/2"	7/8"	0.055"	5/16"	13300 max.	1
SUPERPRO	31772	115 mm	22.2 mm	1.4 mm	8 mm	13300 IIIdX.	1
TCR 125	31973	5"	7/8"	0.055"	5/16"	12250 max.	1
SUPERPRO	317/3	125 mm	22.2 mm	1.4 mm	8 mm		
TCR 180	31975	7"	7/8"	0.060"	5/16"	0500	1
SUPERPRO	317/3	180 mm	22.2 mm	1.6 mm	8 mm	8500 max.	
TCR 230	31978	9"	7/8"	0.080"	5/16"	6650 max.	1
SUPERPRO	31978	230 mm	22.2 mm	2 mm	8 mm	000U IIIdX.	1

- · For cutting hard porcelain tiles with the best performance.
- · Specially recommended for straight cuts and high speed cutting.
- · Not for mitre.
- · Thanks to J-Slot typology, this disc increases cutting speed on very hard porcelain tiles, while reducing the stresses generated throughout out the cut.
- · It's original design is for dry cutting, but also allows wet cutting.

	REF	0	0	9	0	RPM	
CPJ 115	כצסכצ	4 1/2"	7/8"	0.055"	5/16"	13300 max.	1
SUPERPRO	32932	115 mm	22.2 mm	1.4 mm	8 mm	ווומא.	1
CPJ 125	32933	5"	7/8"	0.055"	5/16"	12250 max.	1
SUPERPRO	32733	125 mm	22.2 mm	1.4 mm	8 mm	1225U IIIdX.	1

- · Recommended blades to cut abrasive materials such as bricks, calcareous terrazzo, marble, sandstone.
- · Only for straight cuts, not suitable for mitering.

	REF	0	0	9	Φ	RPM	
SON 230	32908	9"	7/8"	0.100"	5/16"	6650 max.	1
SUPERPRO		230 mm	22.2 mm	2.6 mm	8 mm	665U Max.	1



#

























MARBLE



## [RSQ]



#### Diamond Cutting & Grinding (ECD)





































- · Recommended electroplated diamond blade to cut marble, limestone and fibers.
- $\cdot$  Less vibration. To cut those materials with high risk of breaking, as marble and fibers.
- · Only for straight cuts, not suitable for mitering.

	REF	0	0	9	0	RPM	
EMG 115	30995	4 1/2"	7/8"	0.085"	1/8"	13300 max.	1
SUPERPRO	עללטע	115 mm	22.2 mm	2.2 mm	3 mm	ווומא.	1
EMG 230	30997	9"	7/8"	0.120"	1/8"	6650 max	1
SUPERPRO		230 mm	22.2 mm	3 mm	3 mm	000U IIIdX	1

- · Recommended disc for cutting all types of materials including metal, plastic and wood, and more.
- · Vacuum Brazed Technology.
- · Increased resistance to high temperatures during cutting, reduction of spark generated.
- · High speed and performance.
- · Only for straight cuts, not suitable for mitering.

	REF	0	0	9	Ф	RPM	
RSQ 115	znonn	4 1/2"	7/8"	0.110"	3/16"	13300 max.	1
SUPERPRO	30900	115 mm	22.2 mm	2.8 mm	4 mm	אסווו טטככד.	1
RSQ 230	30902	9"	7/8"	0.120"	3/16"	6650 max.	1
SUPERPRO		230 mm	22.2 mm	3.0 mm	4 mm		1

- · For cutting and grinding soft natural stone and ceramic tiles and synthetic materials.
- · For adjustment cuts and grinding on all types of porcelain and hard materials.
- · For cutting materials > 3/4" (20 mm) thickness.
- · Electroplated continous rim blade.
- · Two-sided and reversible blade for a better performance.
- · For grinders use. Connection: M14 thread.

	REF	0	0	0	0	RPM	
ECD 115 2IN1	71047	4 1/2"	0"	0.070"	1/4"	13300 max.	1
SUPERPRO	31964	115 mm	M14 mm	1.8 mm	5.6 mm	ווומא.	1
ECD 125 2IN1	71046	5"	0"	0.070"	1/4"	12250 max.	1
SUPERPRO	31965	125 mm	M14 mm	1.8 mm	5.6 mm	12230 IIIdX.	1



## DIAMOND BLADES - WET CUT

Diamond blades cooled with water.

#### Porcelain tiles premium diamond blade (SPT)





- For cutting all types of ceramic, porcelain and natural stone materials.
- · For cutting thicknesses from 20 mm to 35 mm.
- · Joint by laser welding.
- · Extra-long life.
- Suitable for use on cutting tables and cut-off machines that incorporate guard systems in compliance with the standard for use of segmented blades.
- · Special bonded alloy that provides a good finish with a very fast cutting speed.

	REF	Ø	0	9	Φ	RPM	
SPT 250 PREMIUM	32934	10" 250 mm	1" 25.4 mm	0.085" 2.2 mm	3/8" 10 mm	6150 max.	1
SPT 300 PREMIUM	32935	12" 300 mm	1" 25.4 mm	0.095" 2.4 mm	3/8" 10 mm	5100 max.	1
SPT 350 PREMIUM	32936	14" 350 mm	1" 25.4 mm	0.095" 2.4 mm	3/8" 10 mm	4400 max.	1

#### General purpose segmented diamond blade (SHR)





- · Recommended for cutting building materials such as brick, concrete, terrazzo.
- The fastest. Maximum speed and best blade's cooling. To cut materials with more than 1" [25 mm] thickness.

	REF	0	0	9	Φ	RPM	
SHR 250 PRO	32974	10" 250 mm	1" 25.4 mm	0.100" 2.6 mm	3/8" 10 mm	6150 max.	1
SHR 300 PRO	32972	12" 300 mm	1" 25.4 mm	0.100" 2.6 mm	3/8" 10 mm	5100 max.	1
SHR 350 SUPERPRO	32971	14" 350 mm	1" 25.4 mm	0.120" 3 mm	3/8" 10 mm	4400 max.	1

























#### Ceramic tiles continuous rim diamond blade (CEV)





UNIVERSAL CERAMIC













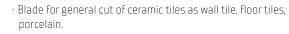












 $\cdot$  The best finish. To cut and mitre ceramic tiles and other stone coating materials with less than 3/4" (20 mm) thickness.

	REF	0	0	Φ	Φ	RPM	
CEV 180 PRO	25912	7" 180 mm	7/8-1" 22.2 - 25.4 mm	0.060" 1.7 mm	5/16" 8 mm	8500 max.	1
CEV 200 PRO	25913	8" 200 mm	1" 25.4 mm	0.060" 1.7 mm	5/16" 8 mm	7650 max.	1
CEV 250 PRO	25934	10" 250 mm	1" 25.4 mm	0.085" 2.2 mm	5/16" 8 mm	6150 max.	1
CEV 180 SUPERPRO	30945	7" 180 mm	7/8-1" 22.2 - 25.4 mm	0.060" 1.7 mm	5/16" 8 mm	8500 max.	1
CEV 200 SUPERPRO	30946	8" 200 mm	1" 25.4 mm	0.060" 1.7 mm	5/16" 8 mm	7650 max.	1
CEV 250 SUPERPRO	30949	10" 250 mm	1" 25.4 mm	0.085" 2.2 mm	5/16" 8 mm	6150 max.	1
CEV 300 SUPERPRO	30950	12" 300 mm	1" 25.4 mm	0.085" 2.2 mm	3/8" 10 mm	5100 max.	1
CEV 350 SUPERPRO	30951	14" 350 mm	1" 25.4 mm	0.100" 2.6 mm	3/8" 10 mm	4400 max.	1

#### Hard materials continuous rim diamond blade (CPA)





- · Recommended for cutting hard materials such granite, rustic tiles, klinker, firebricks or slate.
- The best finish. To cut and mitre ceramic tiles and other stone coating materials with less than 3/4" (20 mm) thickness.

	REF	$\oslash$	0	9	<b>O</b>	RPM	
CPA 180 SUPERPRO	30925	7" 180 mm	7/8" 22.2 mm	0.060" 1.7 mm	5/16" 8 mm	8500 max.	1
CPA 200 SUPERPRO	30926	8" 200 mm	1" 25.4 mm	0.060" 1.7 mm	5/16" 8 mm	7650 max.	1
CPA 250 SUPERPRO	30929	10" 250 mm	1" 25.4 mm	0.085" 2.2 mm	5/16" 8 mm	6150 max.	1
CPA 300 SUPERPRO	30930	12" 300 mm	1" 25.4 mm	0.085" 2.2 mm	3/8" 10 mm	5100 max.	1
CPA 350 SUPERPRO	30931	14" 350 mm	1" 25.4 mm	0.100" 2.6 mm	3/8" 10 mm	4400 max.	1





#### Porcelain tiles continuous rim diamond blade (CPC)





- · Recommended blade to cut fine porcelain tiles with less than 3/4" (20 mm) thickness.
- · Specially recommended for mitre cutting.

'	,			0			
	REF	0	0	φ	Ф	RPM	
CPC 180 PRO	30955	7" 180 mm	7/8-1" 22.2 - 25.4 mm	0.060" 1.7 mm	5/16" 8 mm	8500 max.	1
CPC 200 PRO	30956	8" 200 mm	1" 25.4 mm	0.060" 1.7 mm	5/16" 8 mm	7650 max.	1
CPC 230 PRO	30958	9" 230 mm	7/8-1" 22.2 - 25.4 mm	0.080" 2 mm	5/16" 8 mm	6650 max.	1
CPC 250 PRO	30959	10" 250 mm	1" 25.4 mm	0.085" 2.2 mm	5/16" 8 mm	6150 max.	1
CPC 300 PRO	30960	12" 300 mm	1" 25.4 mm	0.085" 2.2 mm	3/8" 10 mm	5100 max.	1
CPC 350 PRO	30961	14" 350 mm	1" 25.4 mm	0.100" 2.6 mm	3/8" 10 mm	4400 max.	1

#### Porcelain tiles J-SLOT diamond blade (CPX)





- · Recommended disc to cut fine porcelain tiles.
- High Tech. High speed on straight cuts on porcelain tiles.
  Only for straight cut, not recommended for mitre cuts.

,	0	'					
	REF	0	0	9	Φ	RPM	
CPX 200 PRO	30964	8" 200 mm	1" 25.4 mm	0.060" 1.6 mm	5/16" 8 mm	7650 max.	1
CPX 250 PRO	30962	10" 250 mm	1" 25.4 mm	0.060" 1.6 mm	5/16" 8 mm	6150 max.	1
CPX 300 PRO	30963	12" 300 mm	1" 25.4 mm	0.060" 1.6 mm	5/16" 8 mm	5100 max.	1





























#### Diamond porcelain stoneware turbo miter (TPI)





- · For the miter cut of porcelain tiles. High stability and speed of cut.
- · Sintered TURBO blade.
- · Laser welding.

	REF	0	0	9	Φ	RPM	
TPI 200 SUPERPRO	31966	8" 200 mm	1" 25.4 mm	0.095" 2.5 mm	5/16" 8 mm	7650 max.	1
TPI 230 SUPERPRO	31967	9" 230 mm	1" 25.4 mm	0.095" 2.5 mm	5/16" 8 mm	6650 max.	1
TPI 250 SUPERPRO	31969	10" 250 mm	1" 25.4 mm	0.095" 2.5 mm	5/16" 8 mm	6150 max.	1

#### Hard materials turbo viper diamond blade (TVH)





- Recommended blade for cutting hard materials such as granite, rustic tiles, clinker, refractory, slate, quartzite and porcelain tile.
- The specific design of the diamond band offers greater speed of cutting harder materials without sacrificing finish quality.
- · For cutting materials > 3/4" (20 mm) thickness.
- · Only for straight cuts, not suitable for mitring.

	REF	$\varnothing$	$^{\odot}$	φ	◎	RPM	
TVH 200 SUPERPRO	31936	8" 200 mm	1" 25.4 mm	0.060" 1.6 mm	3/8" 10 mm	7650 max.	1
TVH 250 SUPERPRO	31937	10" 250 mm	1" 25.4 mm	0.060" 1.6 mm	3/8" 10 mm	6150 max.	1
TVH 300 SUPERPRO	31938	12" 300 mm	1" 25.4 mm	0.080" 2 mm	3/8" 10 mm	5100 max.	1
TVH 350 SUPERPRO	31939	14" 350 mm	1" 25.4 mm	0.095" 2.4 mm	3/8" 10 mm	4400 max.	1

#### Abrasive materials turbo diamond blade (TON)





- Recommended blades to cut abrasive materials such as bricks, calcareous terrazzo, marble, sandstone.
- · A great combination. High performance and cutting speed with high standard finishes.

	REF	0	0	9	Φ	RPM	
TON 200 SUPERPRO	31906	8" 200 mm	1" 25.4 mm	0.095" 2.5 mm	5/16" 7.5 mm	7650 max.	1
TON 250 SUPERPRO	31909	10" 250 mm	1" 25.4 mm	0.095" 2.5 mm	5/16" 7.5 mm	6150 max.	1









XX





# APPLICATION AND USE GUIDE

	CONTINUOUS RIM		J-SLOT		TURBO		VII	PER		<u>.</u>	SEGMENTE	D		ELECTRO	OPLATED	VACUUM BRAZED
	CSV	CPR	СРЈ	TSV	TSA	TCR	TVR	TVA	STT	SEV	SHA	SCA	SON	EMG	ECD	RSQ
Sandstone				$\checkmark$					<b>√</b>	$\checkmark$			$\checkmark$			<b>√</b>
Asphalt				<b>V</b>					<b>V</b>	<b>√</b>			<b>V</b>			<b>√</b>
Wall tile	<b>√</b>	$\checkmark$	<b>√</b>			$\checkmark$									<b>√</b>	
Fired-clay tile	$\checkmark$			<b>√</b>		·				<b>√</b>			$\checkmark$		$\checkmark$	<b>√</b>
Concrete block				<b>√</b>					<b>√</b>	<b>√</b>			$\checkmark$			
Rubber																$\checkmark$
Steel plate																$\checkmark$
Quartzite				$\checkmark$	$\checkmark$		<b>√</b>	$\checkmark$	$\checkmark$	<b>√</b>	$\checkmark$	$\checkmark$			$\checkmark$	
Fibreglass														$\checkmark$	<b>√</b>	$\checkmark$
Fibre cement				$\checkmark$					$\checkmark$	<b>√</b>			$\checkmark$			$\checkmark$
Granite	$\checkmark$			$\checkmark$	$\checkmark$		<b>√</b>	$\checkmark$	$\checkmark$	<b>√</b>	$\checkmark$	$\checkmark$				
Floor tile	$\checkmark$						$\checkmark$	$\checkmark$							*	
Extruded stoneware	$\checkmark$			$\checkmark$	$\checkmark$		$\checkmark$	$\checkmark$							<b>√</b>	
Porcelain tile	$\checkmark$	$\checkmark$	$\checkmark$			$\checkmark$	$\checkmark$	$\checkmark$							<b>√</b>	
Reinforced concrete									$\checkmark$		$\checkmark$	$\checkmark$				
Cellular concrete				$\checkmark$					$\checkmark$	$\checkmark$			$\checkmark$			
Cured concrete				$\checkmark$	$\checkmark$				$\checkmark$	$\checkmark$						
Fresh concrete				$\checkmark$					$\checkmark$	$\checkmark$			$\checkmark$			
Clinker				$\checkmark$	$\checkmark$		$\checkmark$	$\checkmark$	$\checkmark$	$\checkmark$	$\checkmark$	$\checkmark$			√	
Face brick				$\checkmark$					$\checkmark$	<b>√</b>			$\checkmark$			$\checkmark$
Fireproof brick				$\checkmark$					$\checkmark$	<b>√</b>	$\checkmark$	$\checkmark$				$\checkmark$
Wood																$\checkmark$
Marble	$\checkmark$			$\checkmark$					$\checkmark$	$\checkmark$			$\checkmark$	$\overline{}$	$\checkmark$	
Aluminium profile																$\overline{}$
Volcanic stone				$\checkmark$					$\checkmark$	$\checkmark$			$\checkmark$			
Slate				$\checkmark$	$\checkmark$		$\checkmark$	$\checkmark$	$\checkmark$	$\checkmark$	$\checkmark$	$\checkmark$		$\checkmark$	$\checkmark$	
Ceramic roof tile	$\checkmark$			$\checkmark$						$\checkmark$			$\checkmark$	$\checkmark$	*	$\overline{}$
Concrete roof tiles				$\checkmark$					$\checkmark$	$\checkmark$			$\checkmark$			
Glazed roof tile	$\checkmark$			$\checkmark$										$\checkmark$	$\checkmark$	
Calcareous terrazzo				<b>√</b>					$\checkmark$	$\checkmark$			$\checkmark$	$\checkmark$	$\checkmark$	$\checkmark$
Siliceous terrazzo				<b>√</b>	$\checkmark$		$\checkmark$	$\checkmark$	$\checkmark$	$\checkmark$	$\checkmark$	$\checkmark$				$\checkmark$
Concrete pipe				$\checkmark$					$\checkmark$	$\checkmark$			$\checkmark$			$\checkmark$
Polyethylene (PE) pipe																<b>1</b>
PVC																$\checkmark$
Steel rod																$\overline{}$







## **APPLICATION AND USE GUIDE**

	CONTINUOUS RIM		J-SLOT	TU	RBO	VIPER	SEGM	ENTED	
	CEV	СРА	СРС	СРХ	TON	TPI	TVH	SHR	SPT
Sandstone					✓			<b>√</b>	
Asphalt					$\checkmark$			<b>√</b>	
Wall tile	$\checkmark$		$\checkmark$	$\checkmark$		$\checkmark$			
Fired-clay tile	✓				$\checkmark$			<b>√</b>	
Concrete block					✓			$\checkmark$	
Quartzite		✓					✓	<b>√</b>	$\checkmark$
Fibre cement					$\checkmark$			<b>√</b>	
Granite	✓	<b>√</b>					✓	<b>√</b>	<b>√</b>
Floor tile	<b>√</b>	<b>√</b>					<b>√</b>		<b>√</b>
Extruded stoneware	<b>√</b>	<b>√</b>					<b>√</b>		<b>√</b>
Porcelain tile		<b>√</b>	✓	<b>√</b>		<b>√</b>	<b>√</b>		<b>√</b>
Cellular concrete					<b>√</b>			<b>√</b>	
Cured concrete								<b>√</b>	
Fresh concrete					<b>√</b>			<b>√</b>	
Clinker							<b>√</b>	<b>√</b>	
Face brick					<b>√</b>			<b>√</b>	
Firebrick							<b>√</b>	<b>√</b>	
Marble	<b>√</b>				<b>√</b>			<b>√</b>	
Glass materials		<b>√</b>							
Volcanic stone					✓			<b>√</b>	
Slate		<b>√</b>					<b>√</b>	<b>√</b>	<b>√</b>
Ceramic roof tile	<b>√</b>				$\checkmark$			<b>√</b>	
Concrete roof tiles					<b>√</b>			<b>√</b>	
Glazed roof tile	<b>√</b>				<b>√</b>				
Calcareous terrazzo					✓			<b>√</b>	
Siliceous terrazzo							✓	<b>√</b>	
Concrete pipe					$\checkmark$			$\checkmark$	



























# DRILLING

Tools for drilling ceramic tile, stoneware, marble, granite and other materials







##

(o)

XX

# TUNGSTEN CARBIDE DRILL BITS

- Tungsten Carbide bits for drilling wall tiles.
- Adaptable to manual drill and head for electric drill without hammer.







· It consists of head with central drill attachment and Tungsten Carbide drill bits of 0 1", 1 3/8", 1 3/4", 1 3/4", 2 1/2", 2 3/4" and 3 1/4" (27, 35, 45, 55, 65, 70 and 85 mm), with plastic case.

	REF		Ħ
DRILL BIT SET WITH CASE	04995	1	216








- Ref. 04993 drill bit with Tungsten Carbide tip for use with electric drill without hammer.
- · Attachable to all measures of Tungsten Carbide drill bits.
- · Supplied in blister.

• •		
	REF	
HEAD WITH CENTRAL ATTACHMENT DRILL BIT	04992	1



	REF	RPM			Æ	
DRILL BIT 1 3/8" (35	04962	800 max.	11/16"	5	780	
MM.]	04702	ouu iiidx.	18 mm	J	700	
DRILL BIT 1 3/4"[45	04964	800 max.	11/16"	5	780	
MM.]	04704	ouu iiidx.	18 mm	J	700	
DRILL BIT 2 1/4" (55	04965	800 max.	11/16"	5	780	
MM.]	04703	ouu iiidx.	18 mm	J	780	
DRILL BIT 3 1/4" (85	04968	800 max.	11/16"	5	780	
MM.)	U4700	ouu iiidx.	18 mm	כ		



## **DIAMOND DRILL BITS - DRY CUT**

· For dry drilling of wall tiles, floor tiles and porcelain tiles.









- · The kit includes:
- · MULTIDRILL guide with suitcase.Ref.50917, Ref.50936, Ref.50996
- · Dry cutting diamond drill bits:
- · 01 1/8"(28mm),1 3/8"(35mm),1 3/4"(43mm)& 2 11/16"(68mm).
- · 01 1/8"[28mm],1 3/8"[35mm],1 3/4"[43mm],2"[50mm]&2 11/16"[68mm].
- · 01/4"[6mm],5/16"[8mm],3/4"[20mm],1 3/8"[35mm],50 &2 11/16"[68mm].

	,	, .		,		,
			REF	RPM		
KIT 4 BITS DRYGRES			50917	14000 max.	1 7/16"	1
					36 mm	=
KIT 5 BITS DRYGRES			50074	14000 max.	1 7/16"	1
באומואם כוום כיווא			טבייטב	14000 1110.	36 mm	1
KIT 6 BITS DRYGRES			50996	14000 max.	1 7/16"	1
כזעמואם כוום ס וועו			770 ماد	14000 IIIdX.	36 mm	1



- · For dry drilling in ceramic, porcelain, natural stone and other materials.
- · Maximum operating speed 14,000 r.p.m. M14 thread finish. Usable with grinder. Supplied in blister.

opable with gillact. papp	iicu iii	טווטנכו.			
	REF	RPM	i i		
DRYGRES DRILL BIT Ø 1/4" (6	05000	1/000	1 7/16"		
MM.]	05988	14000 max.	36 mm	1	
DRYGRES DRILL BIT Ø 2/7" (7	05994	14000	1 7/16"	1	
MM.]	U3994	14000 max.	36 mm	1	
DRYGRES DRILL BIT Ø 5/16" (8	05989	14000 max.	1 7/16"	1	
MM.]	03989	14000 Max.	36 mm	1	
DRYGRES DRILL BIT Ø 3/8" (10	05990	14000 max.	1 7/16"	1	
MM.]	03990	14000 IIIdx.	36 mm	1	
DRYGRES DRILL BIT Ø 1/2" (12	05991	14000 max.	1 7/16"	1	
MM.)	U3771	14000 IIIdX.	36 mm	1	
DRYGRES DRILL BIT Ø 3/4" (20	04910	14000 max.	1 7/16"	1	
MM.]	04710	14000 IIIdX.	36 mm	1	
DRYGRES DRILL BIT Ø 1 1/8" (28	04911	14000 max.	1 7/16"	1	
MM.]	04711	14000 IIIax.	36 mm		
DRYGRES DRILL BIT Ø 13/8" (35	04912	14000 max.	1 7/16"	1	
MM.)	04712	14000 11101.	36 mm		
DRYGRES DRILL BIT Ø 1 3/4" (43	04913	14000 max.	1 7/16"	1	
MM.]	04713	14000 11101.	36 mm	1	
DRYGRES DRILL BIT Ø 2" (50 MM.)	04914	14000 max.	1 7/16"	1	
	04714	14000 IIIux.	36 mm	1	
DRYGRES DRILL BIT Ø 2 3/8"	04915	14000 max.	1 7/16"	1	
(60 MM.)	04713	14000 11101.	36 mm	1	
DRYGRES DRILL BIT Ø 2 1/2" (65	04916	14000 max.	1 7/16"	1	
MM.)	04710	14000 11101.	36 mm	1	
DRYGRES DRILL BIT Ø 2 11/16"	04917	14000 max.	1 7/16"	1	
[68 MM.]	04717	14000 11101.	36 mm	1	
DRYGRES DRILL BIT 0 3" (75 MM.)	05992	14000 max.	1 7/16"	1	
בשוועם באטורכן כשוועם באטואנו.)	03772	14000 11183.	36 mm	1	
MULTIDRILL GUIDE (MÁX. Ø 83	50944	14000 max.	17/16"	1	
MM.]	JU744	14000 IIIdX.	36 mm	1	



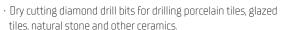


**#** 

 $\odot$ 

İ

XX



- · They can be used both with grinders or drill without hammer, using the included adapter kit.
- · Kit includes:
- Drill Ø 1/4"[6 mm], 5/16"[8 mm], 3/8"[10 mm] and 1/2"[12 mm].

	REF	RPM	Ē	
KIT MINI DRYGRES	50938	14000 max.	1 7/16" 36 mm	1

#### Kit TCR Blade and **DRYGRES** drill bits







- · Kit includes:
- · Dry diamond cutting disc TCR-115.
- · Four dry cutting diamond drill bits (2x6mm, 20mm, 35mm) [2x1/4", 13/16", 1 3/8"].

	REF	
KIT TCR BLADE AND DRYGRES DRILL BITS	68923	1

































- · Specially designed for dry drilling in porcelain stoneware. Suitable for other ceramic materials, natural stone and artificial stone.
- · With high resistant welding of the diamond grains for a longer duration.
- · "Easy-Start" without slipping. Suitable for work without a centering guide.
- · Perfect for cordless drills (1000 2500 rpm)
- · Reinforced body with grub screw for better performance and rigidity, thus maintaining the wax on the tip of the drill.
- · High quality finish

riigii quality riirisii.				
	REF	RPM		
DRYGRES DRILL BITS 4DRILL Ø 1/4" (6 MM.)	05923	1000 min.	1 7/16" 36 mm	1
DRYGRES DRILL BITS 4DRILL Ø 5/16" (8 MM.)	05924	1000 min.	1 7/16" 36 mm	1
DRYGRES DRILL BITS 4DRILL Ø 3/8" (10 MM.)	05926	1000 min.	1 7/16" 36 mm	1
DRYGRES DRILL BITS 4DRILL Ø 1/2" (12 MM.)	05927	1000 min.	1 9/16" 40 mm	1
DRYGRES DRILL BITS 4DRILL Ø 9/16" (14 MM.)	05928	1000 min.	1 9/16" 40 mm	1
DRYGRES DRILL BITS 4DRILL Ø 3/4" (20 MM.)	05929	1000 min.	1 9/16" 40 mm	1

- · For dry drilling in porcelain stoneware. Suitable for other ceramic materials, natural stone and artificial stone.
- · Hexagonal connection Compatible with battery drills.
- · Kit composed of:
- · DRYGRES 4DRILL diamond drills dry cut 0 6, 8, 10 and 12 mm.
- · With case.

	REF	RPM		
KIT DRYGRES 4DRILL	05939	1000 min.	1	







曲























 For wet drilling of wall tiles, floor tiles, porcelain and other materials.





- · Always use cooled with water and non-hammer electric
- $\cdot$  0 1 5/8" (40 mm) drill bit, designed for housing of toilet flushing mechanisms. Supplied in blister.

	REF	RPM		
FORAGRES DRILL BIT 3/4" (20 MM.)	04970	900 max.	1 3/16" 30 mm	1
FORAGRES DRILL BIT 1 1/8" (28 MM.)	04971	900 max.	1 3/16" 30 mm	1
FORAGRES DRILL BIT 1 3/8" (35 MM.)	04972	900 max.	1 3/16" 30 mm	1
FORAGRES DRILL BIT 1 5/8" (40 MM.)	04963	900 max.	1 3/16" 30 mm	1
FORAGRES DRILL BIT 1 3/4" (43 MM.)	04981	900 max.	1 3/16" 30 mm	1
FORAGRES DRILL BIT 2" (50 MM.)	04973	900 max.	1 3/16" 30 mm	1
FORAGRES DRILL BIT 2 1/2" (65 MM.)	04974	900 max.	1 3/16" 30 mm	1
FORAGRES DRILL BIT 2 11/16" (68 MM.)	04918	900 max.	1 3/16" 30 mm	1
FORAGRES DRILL BIT 3" (75 MM.)	04975	900 max.	1 5/16" 33 mm	1
FORAGRES DRILL BIT 4" (100 MM.)	04976	450 max.	1 3/16" 30 mm	1
FORAGRES DRILL BIT 4 3/4" (120 MM.)	04977	450 max.	1 3/16" 30 mm	1

#### **KIT FORAGRES**





- · MULTIDRILL Guide.
- · Tank and hose
- · Diamond drill bits 0 3/4", 1 1/8", 1 3/8", 1 3/4", 2" and 2 11/16" (0 20, 28, 35, 43, 50, 68 mm).
- · Case.

	REF	RPM		8
KIT FORAGRES	50903	900 max.	1 3/16" 30 mm	1



- · Diamond drill bits to be used with electric drill without hammer.
- · The quality of the diamond allows the drilling of ceramics, porcelain, granite, marble and glass.
- · Ideal to install bathroom accessories and any type of decorative accessories over ceramic surfaces.
- · They must always be used with the EASY GRES guide which allows their adequate refrigeration ensuring a high accuracy and good results.
- · Average life between 5 and 10 holes depending on the material.
- · Body made of steel and bit made of electrodeposited diamond.
- · Lateral opening to improve cooling of the drill bit and to allow the elimination of solid waste produced after the drilling of the hole.
- · Recommended speed of use between 400 and 1000 r.p.m. depending of the material to be drilled.
- · To achieve a better finish and a longer life of the drill bit, it's important to observe the adequate speed of use and to apply a moderate pressure during the drilling.
- · Supplied in blister.

	REF	RPM			Ħ
EASY GRES DRILL BIT 7/32" (6 MM.)	04922	1000 max.	1" 25 mm	10	4600
EASY GRES DRILL BIT 1/4" (6.5 MM.)	04920	1000 max.	1" 25 mm	10	4600
EASY GRES DRILL BIT 5/16" (8 MM.)	04923	1000 max.	1" 25 mm	10	4600
EASY GRES DRILL BIT 3/8" (10 MM.)	04924	1000 max.	1" 25 mm	10	4600
EASY GRES DRILL BIT 1/2" (12 MM.)	04921	1000 max.	1" 25 mm	10	4600





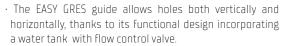
 $\odot$ 

XX









• The EASY GRES guide attaches easily to any surface, thanks to its renewable adhesives.

	REF	RPM			
EASY GRES DRILL BIT 7/32" (6	04927	1000	1"	10	800
MM.) SET	04727	max.	25 mm	10	000
EASY GRES DRILL BIT 5/16" (8	04928	1000	1"	10	800
MM.) SET	04720	max.	25 mm	10	000
EASY GRES DRILL BIT 3/8" (10	04929	1000	1"	10	800
MM.) SET	U4929	max.	25 mm	10	800
EASY GRES DRILL BIT 7/32" AND	04919	1000	1"	10	800
3/8" (6 AND 10 MM.) SET	04919	max.	25 mm	10	800
EASY GRES DRILL BIT 1/4" AND	04909	1000	1"	10	800
3/8" (6.5 AND 10 MM.) SET	04707	max.	25 mm	10	000
KIT EASY GRES BITS Ø 6,8,10	04904	1000	1"	10	
AND 12 MM .	04704	1000	25 mm	10	





- · Electroplated diamond drills for use with electric drill without hammer.
- The quality of the diamond permits drilling stoneware, porcelain, granite, marble and glass.
- · Always use water-cooled.
- The use of the MULTIDRILL guide (Ref. 50944) and the water tank (Ref. 50947) to cool and prevent movement of the drill bit during drilling getting good finishes.
- The working speed varies between 400 and 1000 r.p.m., depending on the material to be drilled.
- · Average life of 10 holes, depending on the material.
- · Body in steel and electroplated diamond tips.
- · Lateral opening for improved cooling and allow the removal of solid waste after each hole.
- · For a better finishing and longer bit life, it is important to respect the right speed and moderate pressure during drilling.
- · Supplied in blister.

	REF	RPM		
EASY GRES DRILL BIT 3/4" (20 MM.)	05961	500 max.	1 1/16" 27 mm	1
EASY GRES DRILL BIT 1 1/8" [28 MM.]	05962	500 max.	1 1/16" 27 mm	1
EASY GRES DRILL BIT 1 3/8" (35 MM.)	05963	500 max.	1 1/16" 27 mm	1
EASY GRES DRILL BIT 1 5/8" [40 MM.]	05964	500 max.	1 1/16" 27 mm	1
EASY GRES DRILL BIT 1 3/4" [43 MM.]	05965	500 max.	1 1/16" 27 mm	1
EASY GRES DRILL BIT 2" (50 MM.)	05966	500 max.	1 1/16" 27 mm	1
EASY GRES DRILL BIT 2 1/4" (55 MM.)	05967	500 max.	1 1/16" 27 mm	1
EASY GRES DRILL BIT 2 1/2" [65 MM.]	05969	500 max.	1 1/16" 27 mm	1
EASY GRES DRILL BIT 2 11/16" [68 MM.]	05978	500 max.	1 1/16" 27 mm	1
EASY GRES DRILL BIT 3" (75 MM.)	05979	500 max.	1 1/16" 27 mm	1
EASY GRES DRILL BIT 4" (100 MM.)	05981	500 max.	1 1/16" 27 mm	1
EASY GRES DRILL BIT 4 3/4" (120 MM.)	05982	500 max.	1 1/16" 27 mm	1



## EASY GRES drill bit 0 1 3/8 (35 mm.) set



#### **MULTIDRILL** guide



#

 $\odot$ 

1

XX





- · The kit includes:
- · MULTIDRILL guide.
- · Water tank and hose.
- $\cdot$  EASY GRES drills 0 3/4", 1 1/8", 1 3/8", 1 3/4", 2", 2 1/2" and 3" [20, 28, 35, 43, 50, 65 and 75 mm] and case.

	REF	RPM			
KIT EASY GRES PLUS	50937	500 max.	1 1/16"	1	48
וווו ראזו מונדן 100	16406	אטווו טטב.	27 mm	1	40



- · The kit includes:
- · MULTIDRILL guide.
- · Water tank and hose.
- EASY GRES drill bit 0 1 3/8" (35 mm)

	REF	RPM			Œ
EASY GRES DRILL BIT 0	50921	500 max.	1 1/16"	1	720
1 3/8" (35 MM.) SET	JU921	JUU IIIdX.	27 mm	1	720



- $\cdot$  By fixing with suction cup, allows horizontal and vertical holes in the right place, preventing the drill bit from slipping.
- $\cdot$  Compatible with dry cutting diamond drill bits, removable diamond drill bits 0 1/4" to 9/16" (6–14 mm) and wet cutting diamond drill bits 0 13/16" to 3" (20–75 mm).
- · Includes hose and tank connection (Ref. 50947).

	REF	
MULTIDRILL GUIDE	50944	1

### MULTIDRILL PLUS RM Guide



- By fixing the guide with the suction cup, allows horizontal and vertical holes in the correct place, preventing the drill bit from slipping on any type of surface: smooth, rough or slightly structured.
- · Compatible with all Rubi diamond drill bits, 0 6 to 120 mm.
- · Metal centering guide for greater wear resistance.
- · Includes hose and tank connection (Ref. 50947).

	REF	
MULTIDRILL PLUS GUIDE RM (MAX. Ø 120 MM)	51908	1

#### Tank for MULTIDRILL guide



- $\cdot$  Bottle of 1200 ml. volume, with manual pressure pump.
- · Includes 2 m. hose.

	REF	
TANK AND HOSE FOR MULTIDRILL GUIDE	50947	1







- $\cdot$  For the use of dry cutting diamond drill bit with electric drill. [ M14 ]
- · Use without hammer.

	REF	
M14 ADAPTER FOR ELECTRIC DRILL	05976	1





(o)



# **DRILL BIT CHARACTERISTICS**

		MATERIALS	0 MM	Ø INCH	REF	RPM	1 mm	↓ inch	USE
			6 mm	14/64"	04930				DIAMOND DRILL BIT HEAD. (Ref. 04937)
	SE SE		8 mm	5/16"	04931	max.			ELECTRIC DRILL Without percussion with
	MINIGRES		10 mm	13/32"	04932	1.200	35 mm	1 3/8"	Swivel Connector (Ref. 50907)
	Σ		12 mm	1/2"	04933				USE with Multidrill drilling guide (Ref. 50944)
		Tile	20 mm	3/4"	04970				
		Ceramic tiles	28 mm	1 1/8"	04971				
			35 mm	1 3/8"	04972			1 3/16"	4
		Porcelain tiles	40 mm	1 5/8"	04963		30 mm		ELECTRIC DRILL Without percussion
	ži Ži	Granite	43 mm	1 3/4"	04981	max. 900	וווווו טכ	1	USE with Foragres drilling guide (Ref.
	FORAGRES	Marble	50 mm	2"	04973	700			50900)
	윤		65 mm	2 1/2"	04974				
v			68 mm	2 11/16"	04918				USE with Multidrill drilling guide + Water tank and hose (Ref. 50944 + 50947)
RITS			75 mm	3"	04975		33 mm	1 5/16"	
_			100 mm	4"	04976	max.	30 mm	1 3/16"	
I			120 mm	4 3/4"	04977	450	וווווו טכ	1	
=			6 mm	14/64"	04927	D .			
5			6,5 mm	1/4"	04925	Between 400 & 1.000 400- 1000	25 mm		ELECTRIC DRILL Without percussion
UNDMAIN			8 mm	5/16"	04928			1"	•
			10 mm	13/32"	04929				USE with Multidrill drilling guide + Water tank and hose (Ref. 50944 + 50947)
_			12 mm	1/2"	04926				
		Tile	20 mm	3/4"	05961				
		Ceramic tiles	28 mm	1 1/8"	05962				
	Si Si	Porcelain tiles	35 mm	1 3/8"	05963				
	EASYGRES		40 mm	1 5/8"	05964				4
	ā	Granite	43 mm	1 3/4"	05965				ELECTRIC DRILL Without percussion
		Marble	50 mm	2"	05966	max.	27 mm	1 1/16"	_
		Glass	55 mm	2 1/4"	05967	500	27 111111	1	USE with Multidrill drilling guide + Water
			65 mm	2 1/2"	05969				tank and hose (Ref. 50944 + 50947)
			68 mm	2 11/16"	05978				
			75 mm	3"	05979				
			100 mm	4"	05981				
			120 mm	4 3/4"	05982				





## **DRILL BIT CHARACTERISTICS**

		MATERIALS	0 MM	Ø INCH	REF	RPM	↑ mm	‡ inch	USE
			6 mm	14/64"	05988				
			7 mm	1/4"	05994				
			8 mm	5/16"	05989				
			10 mm	13/32"	05990				
		Tile	12 mm	1/2"	05991		36 mm		
		Ceramic tiles	20 mm	3/4"	04910			1 7/16"	GRINDER
L BITS DRYGRES	GRES	Porcelain tiles	28 mm	1 1/8"	04911	max.			4
	DRY		35 mm	1 3/8"	04912	14.000		-	ELECTRIC DRILL Without percussion
		Granite	43 mm	1 3/4"	04913				MULTIDRILL GUIDE
Ξ.		Marble	50 mm	2"	04914				MULTIDRILL GUIDE
DRILL			60 mm	2 3/18"	04915				
			65 mm	2 1/2"	04916				
Q			68 mm	2 11/18"	04917				
DIAMOND			75 mm	3"	05992				
			6 mm	14/64"	05923		36 mm	1 7/16"	
	=	Coating ceramics	8 mm	5/16"	05924				TI STATE OF THE ST
	DRYGRES 4DRILL	Ceramic tiles	<sup>10</sup> mm	13/32"	05926	min.			ELELIKIL UKILL Without percussion
	YGRE	Porcelain tiles	12 mm	1/2"	05927	1.000	40 mm	1 9/16"	Cordless POWER DRILL
	Ä	Natural Stone	<sup>14</sup> mm	9/16"	05928				MULTIDRILL GUIDE
			<sup>20</sup> mm	3/4"	05929				
BIDE			35 mm	1 3/8"	04962				
CAR	BITS	TIL.	45 mm	1 3/4"	04964	max.	10	11/14"	41
TUNGSTEN CARBIDE DRILL BITS		Tile	55 mm	2 1/4"	04965	800	18 mm	11/16"	ELECTRIC DRILL  Without percussion and adapter (Ref. 04992)
TUNG			85 mm	3 1/4"	04968				


































# GRINDING & POLISHING

Grinding wheels and blades Blades and polishing pads

































## **GRINDING WHEELS**





#### Concrete doble row grinding cup






- $\cdot$  Grinding cup with double row of sintered segments for grinding and edge finishing on concrete surfaces.
- · Laser welding. Coarse grinding finish. Heavy-Duty steel core.
- · For GRINDERS use.
- · Maximum perimeter speed: 15.300 RPM (Ref. 05917) and 12.250 RPM (Ref.

	REF	0	0		<b>W</b>	RPM	
GRINDING CUP WHEEL	05917	4"	7/8"	1/4"	3/4"	15300 max	1
CONCRETE DOUBLE ROW 0100	U391/	100 mm	22.2 mm	6 mm	19 mm	12200 III9X	1
GRINDING CUP WHEEL	05918	5"	7/8"	1/4"	3/4"	12250 max	1
CONCRETE DOUBLE ROW 0125	03718	125 mm	22.2 mm	6 mm	19 mm	17730 IIIdX	1

#### **Concrete fan grinding cup**





- · Fan shaped grinding cup with sintered segments for fast grinding and edge finishing on concrete surfaces.
- · Laser welding. Coarse grinding finish. Heavy-Duty steel core.
- · For GRINDERS use.
- $\cdot$  Maximum perimeter speed: 15.300 RPM (Ref. 05919) and 12.250 RPM (Ref. 05920)

	REF	0	0		WE	RPM	
GRINDING CUP WHEEL	05919	4"	7/8"	3/16"	15/16"	15300 max	1
CONCRETE FAN CUP 0100	U3717	100 mm	22.2 mm	5 mm	23.5 mm	10000 Illax	1
GRINDING CUP WHEEL	05920	5"	7/8"	3/16"	15/16"	12250 max	1
CONCRETE FAN CUP 0125	03720	125 mm	22.2 mm	5 mm	23.5 mm	1223U IIIdX	1

#### Stone grinding cup





- · Turbo sintered grinding cup for grinding and edge finishing on natural stone surfaces
- · Laser welding. Coarse grinding finish. Heavy-Duty steel core.
- · For GRINDERS use.
- · Maximum perimeter speed: 15.300 RPM (Ref. 05919) and 12.250 RPM (Ref. 05920).

	REF	Ø	0		<b>W</b>	RPM	
GRINDING CUP WHEEL	05921	4"	0"	1/4"	3/4"	15300 max	1
TURBO STONE Ø100	03721	100 mm	M14 mm	7 mm	19.5 mm	10000 IIIdX	








- PCD grinding cup for fast removal of epoxy, paint, acrylics or other elastic coatings
- · High frequency welding. Heavy-Duty steel core. Medium grinding finish.
- · For GRINDING use.
- · Maximum perimeter speed: 12.250 RPM

	REF	0	0		<b>W</b> E	RPM	
GRINDING CUP WHEEL	05922	5"	7/8"	1/16"	7/16"	12250 max	1
EPOXY, FIBRE, PCD 0125	U3722	125 mm	22.2 mm	2 mm	10.5 mm	17730 IIIdX	1







**CUTTING &** 

**GRINDING** 

GRINDING

**BLADES** 

**BLADES** 

























#### **Cutting & Grinding blades**





- For cutting and grinding soft natural stone and ceramic tiles and synthetic materials.
- For adjustment cuts and grinding on all types of porcelain and hard materials.
- · For materials with <25 mm thickness.
- · Electroplated continous rim blade.
- · Two-sided and reversible blade for a better performance.
- · For grinders use. Connection: M14 thread.

	REF	0	<b>3</b>	φ	Φ	<b>W</b>	RPM	
ECD 115 2IN1	31964	4 1/2"	0"	1/16"	1/4"	1"	13300	1
SUPERPRO	31704	115 mm	M14 mm	1.8 mm	5.6 mm	25 mm	max	1
ECD 125 2IN1	31965	5"	0"	1/16"	1/4"	1"	12250	1
SUPERPRO	31703	125 mm	M14 mm	1.8 mm	5.6 mm	25 mm	max	1

#### **Grinding Blades**





- · VACUUM BRAZED embossed plate.
- · For edges and surfaces grinding of natural stone, all kind of ceramic tiles and paint or resin coatings.
- · For GRINDERS use.
- · Maximum recommended speed: 15,300 RPM.
- · Fine grinding finish (Ref.31974).
- · Coarse grinding finish (Ref.31979).

	REF	0	0	9		RPM	
VDF 100 FINE PRO	31974	4"	7/8"	1/16"	7/8"	15300 max	1
ADL TOO LINE LKO	21//4	100 mm	22.2 mm	2.1 mm	23 mm	אפווו מחררד	1
VDG 100 COARSE	71070	4"	7/8"	1/8"	7/8"	15700	1
PRO	31979	100 mm	22.2 mm	2.4 mm	23 mm	15300 max	1



### **Fine Grain Grinding** Wheel



#### Turbo twist Coarse Grain 🗸 **Beveling Wheel**







- · Diamond grits fixed by means of a vacuum brazing system.
- · Recommended for use with ANGLE GRINDERS between 9000 -12000 rpm.
- $\cdot$  45° type tool with 1–2 mm edge.
- · Internal diameter: 16.1 mm (M16 thread).

	REF	0	0		RPM	
5X20 FINE GRAIN	16946	3 11/16"	0"	13/16"	12000 max.	1
RINDING WHEEL	10740	94 mm	M16 mm	20 mm	12000 IIIdX.	1
5X15 FINE GRAIN	16985	3 5/16"	0"	9/16"	12000 max.	1
RINDING WHEEL	10700	84 mm	M16 mm	15 mm	12000 IIIdx.	1



- · Grinding wheel for mitring.
- · Diamond grits fixed by means of a vacuum brazing system.
- · Recommended for use with ANGLE GRINDERS between 9000 -
- $\cdot$  The TURBO TWIST model can be used for grinding before finishing with a fine grit, as its grooved design can chip the tile profile.
- · Internal diameter: 16.1 mm (M16 thread).

	REF	$\odot$	0		RPM	
45X15 TURBO TWIST	16984	3 5/16"	0"	9/16"	12000 max.	1
WHEEL	10784	84 mm	M16 mm	15 mm	12UUU IIIdX.	1



**BEVELING** 

**WHEELS** 





- · Grinding wheel for bevelling.
- · Diamond grits fixed by means of a vacuum brazing system.
- · Recommended for use with ANGLE GRINDERS between 9000 -12000 rpm.
- · Round finish available on 5 and 10 mm radius.
- · Internal diameter: 16.1 mm (M16 thread).

	REF	0	0		RPM	
R.5 FINE GRAIN	1/057	2 5/8"	0"	1/4"	12000 max.	1
BEVELING WHEEL	16957	66 mm	M16 mm	6 mm	12000 IIIdX.	1
R.10 FINE GRAIN	16958	3"	0"	7/16"	12000 max.	1
BEVELING WHEEL	10738	76 mm	M16 mm	11 mm	12000 IIIdX.	1





















































##

(o)

















- · Range of floppy discs 0100 mm for polishing, dry, of concrete, marble, granite and other ornamental natural stones.
- · It allows removing scratches and surface damage quickly and easily.
- · Maximum operating speed: 3,000 rpm.
- · Different granulometry.
- $\cdot$  # 50, # 100 and # 200 for roughing.
- · # 400, # 800, # 1500 and # 3000 polishing and close the pore.
- · VELCRO® fastening blade to holder ref. 62986.

	REF	0	
DIAMOND PADS DRY POLISHING 0100 MM - GRAIN # 50	62970	4" 100 mm	1
DIAMOND PADS DRY POLISHING 0100 MM - GRAIN #100	62971	4" 100 mm	1
DIAMOND PADS DRY POLISHING 0100 MM - GRAIN #200	62972	4" 100 mm	1
DIAMOND PADS DRY POLISHING Ø100 MM - GRAIN #400	62973	4" 100 mm	1
DIAMOND PADS DRY POLISHING 0100 MM - GRAIN #800	62974	4" 100 mm	1
DIAMOND PADS DRY POLISHING Ø100 MM - GRAIN #1500	62975	4" 100 mm	1
DIAMOND PADS DRY POLISHING 0100 MM - GRAIN #3000	62976	4" 100 mm	1



#### Pad Support for polishing and buffing







- · 0100 mm floppy disc for the final buffing, dry, of concrete, marble, granite and other ornamental natural stones.
- · Get a natural and long-lasting shine
- · Maximum operating speed: 3,000 rpm.
- · VELCRO® fastening blade to holder ref. 62986.

	REF	0	
DRY DIAMOND POLISHING PAD 0100 MM BUFF BL.	62977	100	1



- · Fixing brackets for flexible polishing and buffing blades 0100 mm.
- · Compatible with jobs dry and water-cooled.
- · VELCRO fastening.
- · Connection polisher / grinder with M14 thread.

	REF	0	
SUPPORT FLOPPY PAD 0100MM M14	62986	4" 100 mm	1

## **MANUAL** POLISHING **PADS**







- · Range of diamond rubber pads for roughing and edge polishing, cutting and surfaces of natural stone and ceramic tile.
- · Semi-flexible. Good adaptation to the user's hand.
- · Wet use is recommended.
- · Different grain sizes:
- $\cdot$  # 60, # 120 and # 200 for roughing.
- $\cdot$  # 400 for polishing.
- · Dimensions of the diamond plate: 55x90 mm.
- · Rubber pad dimensions: 58x94x30 mm.

	REF	
DIAMOND POLISHING PAD GRAIN # 60	61974	10
DIAMOND POLISHING PAD GRAIN #120	61975	10
DIAMOND POLISHING PAD GRAIN #200	61976	10
DIAMOND POLISHING PAD GRAIN #400	61977	10





#

























# MIXING

Electric mixers Mixing paddles







## **RUBIMIX E-10 ENERGY**



For cementitious adhesives, resins, paints and other materials.



- Brushless motor. Maintenance-free and increases the product's lifespan. Maximum efficiency.
- 2 Powered by 18V 5Ah Li-lon battery.
- 3 Light and strong. Maximum reliability.
- Dual bi-material grip handle. Better ergonomics, comfort and stability
- · Equipped with a 2 speed gearbox.
- · Progressive switch (RPM control) to optimise the mixing of each
- · Switch safety lock. Prevents unintentional start-up.
- · LED battery-charge indicator.
- $\cdot$  Connection to mixing paddles with M14 thread and FAST-IN adapter (included).
- · Double-insulated motor.
- · Ref. 26965 Includes: Mixer, Battery Charger, 1 battery and M-120-FI mixing paddle.

	Accessories
4	Mixer Paddles FAST-IN 3HELIX
L	Liquid mixer paddle FAST-IN
	RUBIMIX buckets















	REF		5	RPM	Å		Œ
RUBIMIX E-10 ENERGY 18V CORDLESS MIXER	26965	$\checkmark$	100-240V 5A 50-60Hz 1ª 0	-420/ 2ª 0-700	19 Lb 8.6 kg	1	20
BATTERY ENERGY 18V 5AH	26966					1	





##























## **RUBIMIX-9 SUPERTORQUE**



Facilitates homogeneous mixing of the materials and prevents the creation of bubbles and/or lumps.











	REF [	Ĥ W	5	RPM	$\triangle$		Œ
RUBIMIX-9 SUPERTORQUE	26970	1800 W	230V-50/60Hz.	1ª 0-650 / 2ª 0-850	11.2 Lb 5.1 kg	2	18
RUBIMIX-9 SUPERTORQUE UK	26971	1800 W	110V-50/60Hz.	1ª 0-650 / 2ª 0-850	11.2 Lb 5.1 kg	2	18
RUBIMIX-9 SUPERTORQUE UK	26972	1800 W	220V-50/60Hz.	1ª 0-650 / 2ª 0-850	11.2 Lb 5.1 kg	2	18
RUBIMIX-9 SUPERTORQUE USA + CHUCK	26973	1800 W	120V-50/60Hz.	1ª 0-650 / 2ª 0-850	11.2 Lb 5.1 kg	2	18
RUBIMIX-9 SUPERTORQUE + CASE	26974	√ 1800 W	230V-50/60Hz.	1ª 0-650 / 2ª 0-850	19.51 Lb 8.85 kg	2	18
RUBIMIX-9 SUPERTORQUE + CHUCK	26975	1800 W	230V-50/60Hz.	1ª 0-650 / 2ª 0-850	11.2 Lb 5.1 kg	2	18

- Electric mixer with high torque.
- Progressive switch (rpm control) to OPTIMISE the mixing of each material.
- 3 Equipped with a mechanical 2 SPEED gearbox (450/780 rpm).
- 4 Better electrical SAFETY thanks to its double insulation.
- · ATTRACTIVE and FUNCTIONAL Design.
- · Connection to mixing paddles with M14 thread.
- Double handle with bi-material grip providing better ERGONOMICS, COMFORT and STABILITY.
- · Chassis in TECHNICAL, LIGHT, and STRONG plastic. Maximum RELIABILITY AND DURABILITY.
- · SAFETY on button. Prevents unintentional start-up.
- $\cdot$  Smooth start system.
- Direct access to the motor's brush housing for quick and easy maintenance.
- Includes mixing paddle with 3 helixes of 140 mm diameter for mortars and cementitious adhesives.
- Option to couple a RUBI FAST-IN adapter for paddles (NOT included).
- · Includes brushes and 19 and 22 mm spanners.
- · Version available with transport case (ref. 26974).
- · Compatible with chucks and range of mixing paddles RUBI.

	Accessories
8	Mortar Mixer 3 ZN-Zinc plated HELIX
8	Mortar Mixer M14 Thread 3 ZN-Zinc plated HELIX
ø	Mortar mixer paddle Thread M14 3HELIX
	RUBIMIX buckets































RUBI

(o)



Versatility by changing the mixing paddle. For cementitious adhesives, resins, paints and other materials.



	REF		W	5	RPM	Å		
RUBIMIX-9 N	25940		1200 W	210-240V 50-60 Hz.	1° 0-650 / 2° 0-850	12.1 Lb 5.5 kg	2	24
RUBIMIX-9 N UK	25942		1200 W	110-130V 50-60 Hz.	1ª 0-650 / 2ª 0-850	12.1 Lb 5.5 kg	2	24
RUBIMIX-9 N UK	25944		1200 W	210-240V 50-60 Hz.	1ª 0-650 / 2ª 0-850	12.1 Lb 5.5 kg	2	24
RUBIMIX-9 N + CHUCK	24986		1200 W	210-240V 50-60 Hz.	1ª 0-650 / 2ª 0-850	12.3 Lb 5.6 kg	2	24
RUBIMIX-9 N USA + CHUCK	24949		1200 W	110-130V 50-60 Hz.	1ª 0-650 / 2ª 0-850	12.3 Lb 5.6 kg	2	24
RUBIMIX-9 N + CASE	24958	$\sqrt{}$	1200 W	210-240V 50-60 Hz.	1ª 0-650 / 2ª 0-850	17.2 Lb 78 kg	2	18

- Higher mixing performance, thanks to a more efficient torque.
- 2 2 speed gearbox and progressive switch (R.P.M. regulation) to optimize the mixing of each material.
- 3 Quick and easy to change the brushes. High comfort.
- 4 Safety lock to prevent unexpected start.
- · Power: 1200 W.
- · Double insulation.
- · Direct connection M14 thread.
- · Electronic regulator (1st 0-650 r.p.m. / 2nd 0-850 r.p.m.). Ø maximum paddle: 140 mm.
- $\cdot$  0 4 3/4" (120 mm) mixing paddle included.

	Accessories
8	Mortar Mixer M14 Thread 3 ZN-Zinc plated HELIX
8	Plaster mixer paddle Thread M-14
Ø	Mortar mixer paddle Thread M14 3HELIX
	RUBIMIX buckets





XX



1200 W

## **RUBIMIX-9 DUPLEX**



Maximum performance with less effort. For cementitious adhesives and other materials.



- Bimaterial double grip handle. Improved ergonomics and comfort.
- Electronic control to optimize mixing.
- 3 Double mixing paddle to increase work performance.
- Made of lightweight and durable materials for maximum reliability.
- · Power: 1350 W.
- · Double insulation.
- · 1 Speed and electronic regulator: 0-480 r.p.m.
- · 0 maximum paddle: 120 mm. x 2
- · Mixers paddles of 0 4 3/4" included (120 mm).

Accessories
Mortar mixer paddle DUPLEX (RUBIMIX-9 DUPLEX)
RUBIMIX buckets









	REF	W	5	RPM	Å		Œ.
RUBIMIX-9 DUPLEX 230V 50/60HZ	25943	1350 W	210-240V 50-60 Hz.	0-480	15 Lb 6.8 kg	1	12
M-120 DUPLEX	25946					2	-



























## **RUBIMIX-16 ERGOMAX**



RUBI

(o)

Innovative and ergonomic For cementitious adhesives, resins, paints and other materials.



- Handle adjustable in height. Ergonomics adaptable to each user.
- 2 Powerful 1600W motor for greater mixing capacity and high reliability.
- New and improved handle. Comfort and stability.
- 4 Quick Connect System FAST-IN. Change rod without tools.
- · Electric mixer mortar powerful 1600 W.
- · Double insulation.
- $\cdot$  Gearbox with 2 speeds (1st 0-430 rpm / 2nd 0-570 rpm).
- · Progressive switch (R.P.M. regulation).
- · 0 maximum of mixer 160 mm.
- · Mixer paddle 0 140 mm. FAST-IN (5 9/16 ") included.
- · Thread Direct link for mixers with M14 finish. Weight: 4.6kg. Electrical cable: 3 m.

	Accessories
4	Ref. Mixer Paddles FAST-IN 3HELIX
N.	Ref. Liquid mixer paddle FAST-IN
	Ref. RUBIMIX buckets













	REF		W	5	Å		
RUBIMIX-16 ERGOMAX 230V 50/60HZ	24994	-	1600 W	230V 50-60Hz.	10.1 Lb 4.6 kg	2	24
RUBIMIX-16 ERGOMAX 110V 50/60HZ UK	24995	-	1600 W	110V 50-60Hz.	10.1 Lb 4.6 kg	2	18
RUBIMIX-16 ERGOMAX 230V 50/60HZ UK	24996	-	1600 W	230V 50-60Hz.	10.1 Lb 4.6 kg	2	18
RUBIMIX-16 ERGOMAX 230V 50/60HZ W/CASE	24998	√	1600 W	230V 50-60Hz.	10.1 Lb 4.6 kg	2	24





XX

#### Adapter FAST-IN thread



## Liquid mixer paddle FAST-







- · Transforms threaded connection M14x2 to quick connection system FAST-IN.
- · Adaptable to any mixer with M14x2 thread.

	REF		
FAST-IN ADAPTER	76907	1	



· Use only RUBIMIX-9 N PLUS, RUBIMIX E-10 ENERGY, RUBIMIX-16

33-88 Lb

15-25 kg 550 mm 100 mm

15-40 kg 600 mm 120 mm

24"

· For mixing liquids and low density materials.

76904

76905

· Fast connection without tools FAST-IN

ERGOMAX or FAST-IN adapter (Ref. 76907).

LIQUID MIXER PADDLE

LIQUID MIXER PADDLE

L-100-FI

L-120-FI







##













MIXING

**PADDLES FAST-**







- · To mix cement mortars.
- · Helix head with 3 paddles for better mixing. Increases performance by 15% compared to the 2-blade head.
- · Less effort in mixing.
- · Less vibrations. Greater comfort.
- · Fast connection without tools FAST-IN.
- · Compatible with RUBIMIX-9 N PLUS, RUBIMIX E-10 ENERGY, RUBIMIX-16 ERGOMAX or FAST-IN (Ref. 76907) Adaptable to any mixer with M14x2 connection.

	REF	00000	Į.	Ī		Œ
MIXER PADDLE M-100-FI 3H	76941	33-44 Lb	21 5/8"	4"	4	
	70741	15-20 kg	550 mm	100 mm	6	
MIXER PADDLE M-120-FI 3H	76942	33-55 Lb	24"	4 3/4"	ר	
MIXER PAUDLE M-120-F1 3H	70742	15-25 kg	600 mm	120 mm	2	
MIXER PADDLE M-140-FI 3H	76943	55-88 Lb	24"	5 1/2"	ז	84
MIXER PAUDLE M-140-FI 3H	70743	25-40 kg	600 mm	140 mm	2	04





















## MIXING **PADDLES**

· Adaptable to RUBI mixers and other brands.





- · For mixing cement-based mortars.
- · Mixing paddle with zinc treatment.
- · Paddle head with 3 blades for more efficient mixing. 15% performance improvement compared to heads with two blades.
- · Reduces the effort for the electric mixer during the mixing process.
- · Generates less vibration. Increased comfort.
- · Can be adapted to the portable RUBIMIX line with a chuck (Ref. 71967).

		REF	about	į.	ŧ	
	MORTAR MIXER PADDLE M-100	76974	33-44 Lb	24"	4"	
	3H ZN		15-20 kg	600 mm	100 mm	0
	MORTAR MIXER PADDLE M-120	76975	33-55 Lb	24"	4 3/4"	4
	3H ZN		15-25 kg	600 mm	120 mm	0
١						

## Mortar Mixer M14 Thread 3 **ZN-Zinc plated HELIX**



#### Plaster mixer paddle Thread M-14





- · For mixing cement-based mortars.
- · Mixing paddle with zinc treatment.
- · Paddle head with 3 blades for more efficient mixing. 15% performance improvement compared to heads with two blades.
- · Reduces the effort for the electric mixer during the mixing process.
- · Generates less vibration. Increased comfort.
- · Connection by M14 x 2 thread.
- $\cdot$  Can be adapted directly to RUBIMIX-9 N/ PLUS and other brands.

	REF	*****	¥.	ŧ	
MORTAR MIXER PADDLE M-100-R	76970	33-44 Lb	24"	4"	4
3H ZN		15-20 kg	600 mm	100 mm	6
MORTAR MIXER PADDLE M-120-R	76971	33-55 Lb	24"	4 3/4"	,
3H ZN		15-25 kg	600 mm	120 mm	6
MORTAR MIXER PADDLE M-120-R	7/077	55-88 Lb	29 15/16"	4 3/4"	,
3H LONG ZN	76972	25-40 kg	760 mm	120 mm	6
MORTAR MIXER PADDLE M-140-R	76973	66-132 Lb	24"	5 1/2"	ר
3H ZN		30-60 kg	600 mm	140 mm	2



- · For mixing between 33.1 66.1 Lb. (15 25 kg) of plaster.
- · M14 x 2 thread connection.
- · Adaptable directly RUBIMIX-9/9 PLUS and other brands.

	REF	*****	Į.	E	
DI ACTED MIVED DADDI E D 130 D	72954	33-66 Lb	24"	4 5/16"	2
PLASTER MIXER PADDLE P-120-R		15-30 kg	600 mm	110 mm	

#### Mortar mixer 3 HELIX





- · To mix cement mortars.
- · Helix head with 3 blades for higher efficient mixing.
- · Adaptable to RUBIMIX portable range by chuck (Ref. 71967).

	REF	100 A	Į.	ŧ		Ħ
MORTAR MIXER	76945	22-33 Lb	16"	3"	6	360
M-80 3H	/0743	10-15 kg	400 mm	80 mm		300
MORTAR MIXER	76946	33-44 Lb	21 5/8"	4"	,	
M-100 3H	/0940	15-20 kg	550 mm	100 mm	0	



XX




#

(o)

<u>t</u>

XX





- · Special mixing between 2.2 4.4 Lb. (1 2 kg) of epoxy resins.
- · 8 mm hexagonal finish.
- · Adaptable to RUBIMIX-9/9 PLUS by chuck (Ref. 71967).

	REF	obiotics coccoss	Į.	ł	
EPOXY MIXER PADDLE E-80	65939	2-11 Lb	16"	3"	6
		1-5 kg	400 mm	80 mm	



- · To mix all materials.
- · 10 mm. hexagonal finish.
- · Adaptable to RUBIMIX-9/9 PLUS by chuck (Ref. 71967).

	REF	obobb Secondary	ķ	Ł	
STANDARD MIXER PADDLE	65931	22-33 Lb	20 1/2"	4 5/8"	6
ML-120		10-15 kg	520 mm	118 mm	
·					

## · To mix cement mortars.

- · Helix head with 3 paddles for better mixing. Increases performance by 15% compared to the 2-blade head.
- · Less effort in mixing.
- · Less vibrations. Greater comfort.
- · M14 x 2 thread connection.
- · Adaptable directly to RUBIMIX-9/9 PLUS and other brands.

	REF		III	¥	
MORTAR MIXER PADDLE M-100-R	76917	33-44 Lb	21 5/8"	4"	
3H	/071/	15-20 kg	550 mm	100 mm	6
MORTAR MIXER PADDLE M-120-R	76918	33-55 Lb	24"	4 3/4"	י
3H		15-25 kg	600 mm	120 mm	
MORTAR MIXER PADDLE M-140-R	76919	55-88 Lb	24"	5 1/2"	ר
3H	/0919	25-40 kg	600 mm	140 mm	
MORTAR MIXER PADDLE M-160-R	76940	66-132 Lb	24"	6"	ר
3H	70740	30-60 kg	600 mm	160 mm	





- · To mix liquid and low density materials.
- · Adaptable to RUBIMIX-9/9 PLUS by chuck (Ref. 71967).

	REF	1000	¥I	ŧ		Æ
LIQUID MIXER PADDLE	65933	11-33 Lb	16"	3"	4	462
L-80		5-15 kg	400 mm	80 mm	0	
LIQUID MIXER PADDLE	/507/	33-55 Lb	21 5/8"	4"	,	
L-100	65934	15-25 kg	550 mm	100 mm	0	

#### Mortar mixer paddle DUPLEX 🖒 (RUBIMIX-9 DUPLEX)





- $\cdot$  To mix up to 66.1 110.2 Lb (30 50 kg) of glue mortar. M27 x 1,5 thread finish.
- · Fits directly to RUBIMIX-9 DUPLEX.

	REF	20000	į	ŧ		Ħ
M-120 DUPLEX	25946	66-110 Lb	22 7/16"	4 3/4"	1	72
PADDLE (2 UN.)	25946	30-50 kg	570 mm	120 mm		







## Basket Carbonera Rubimix

**RUBIMIX** buckets







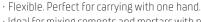








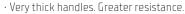




- · Ideal for mixing cements and mortars with portable electrical
- · Reinforced with polyamide nylon weave to increase the tensile strength. At 30° C the critical load is 90 MPa, and elongation at break is 45%.
- · Very thick handles. Greater resistance.
- · Handles with a rounded shape. Greater comfort.

	REF	
RUBBER BASKET "ESPUERTA" NO. 99 (33 L.)	88804	10





- · Handles with a rounded shape. Greater comfort.
- · Flexible

	REF	
RUBBER BASKET "CARBONERA" NO. 2 (30 L.)	88902	10



- · Rubber Bucket 65 I. Spare RUBIMIX-50-N and also for use with RUBIMIX-9/9 PLUS and 9 DUPLEX.
- · Rubber Bucket 40 I. Spare RUBIMIX-25-N and also for use with RUBIMIX-9/9 PLUS and 9 DUPLEX.

	REF	
BUCKET FOR RUBIMIX-50-N	60202	1
BUCKET FOR RUBIMIX-25-N	60265	1



XX



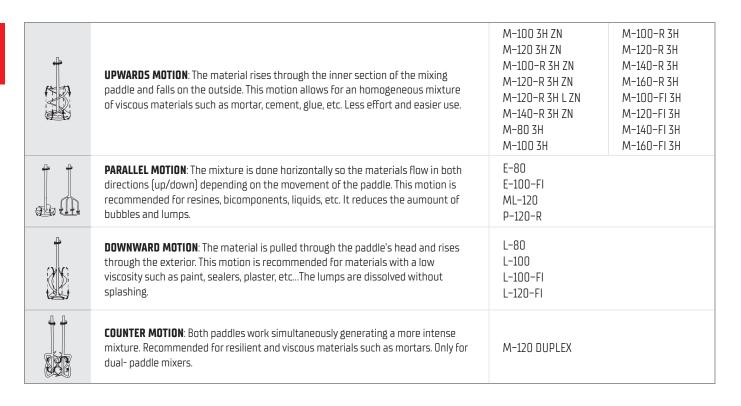






- · Chuck attachable to RUBIMIX-9. 9 PLUS and RUBIMIX 16 Ergomax to work with hexagonal and round finishing rods below 12mm.
- · Includes chuck key S2 Ref. 71969.

	REF		
СНИСК	71967	1	
CHUCK KEY	71969	10	3600



## **MIXER TABLE**

	REF	к к к к к к к к к к к к к к к к к к к	LB	RPM	w w	MM A	INCH	ММ	INCH		MM/INCH					
M-100 3H ZN	76974	15 - 20 kg	33.1 - 44.1 Lb		700			100 mm	4"		8 mm	5/16"				
M-120 3H ZN	76975	15 - 25 kg	33.1 - 55.1 Lb		950	600	23 5/8"	<sup>120</sup> mm	4 3/4"		10 mm	13/32"				
M-100-R 3H ZN	76970	15 - 20 kg	33.1 - 44.1 Lb	300 - 500	700	000	23 3/10	100 mm	4"							
M-120-R 3H ZN	76971	15 - 25 kg	33.1 - 55.1 Lb		950			<sup>120</sup> mm	4 3/4"		M14	7				
M-120-R 3H L ZN	76972	25 - 40 kg	55.1 - 88.2 Lb		950	760	29 <sup>15/16</sup> "		4 3/4		14114	X Z				
M-140-R 3H ZN	76973	30 - 60 kg	66.1 - 132.3 Lb	200 – 400	1200	600	23 5/8"	140 mm	5 9/16"							
M-80 3H	76945	10 - 15 kg	22 - 33.1 Lb		500	400	15 3/4"	80 mm	3 3/16"		8 mm	5/16"				
M-100 3H	76946	15 7014	33.1 - 44.1 Lb	300 - 500	700	550	21 11/16"	100 mm	<i>L</i> ."		10 mm	13/32"				
M-100 R 3H	76917	15 - 20 kg	55.1 - 44.1 LU	200 - 200	700	טכט	21 11/10	100 111111	4"							
M-120 R 3H	76918	15 - 25 kg	33.1 - 55.1 Lb		950			120 mm	4 3/4"		M14 x 2					
M-140 R 3H	76919	25 - 40 kg	55.1 - 88.2 Lb	200 -400	1200	600	23 5/8"	140 mm	5 9/16"							
M-160 R 3H	76940	30 - 60 kg	66.1 - 132.3 Lb	200 -400	1500			160 mm	6 5/16"							
M-100 FI 3H	76941	15 - 20 kg	33.1 - 44.1 Lb	300-500	700	550	550 21 11/16"	100 mm	4"							
M-120 FI 3H	76942	15 - 25 kg	33.1 - 55.1 Lb	300-300	950	/00	(Ou	7 5/9	23 5/8"	יי 5/8יי		120 mm	4 3/4"		FAST	-IN
M-140 FI 3H	76943	25 - 40 kg	55.1 - 88.2 Lb	200-400	1200	600	25 3/10	140 mm	5 9/16"							
E-80	65939	1 - 5 kg	2.2 - 11 Lb	300 - 500	700	400	15 <sup>3/4</sup> "	80 mm	3 3/16"		8 mm	5/16"				
ML-120	65931	10 - 15 kg	22 - 33.1 Lb		700	520	20 1/2"	118 mm	4 5/8"		10 mm	13/32"				
L-80	65933	5 - 15 kg	11 - 33.1 Lb		400	400	15 <sup>3/4</sup> "	80 mm	3 3/16"		8 mm	5/16"				
L-100	65934	15 7512	771 [[1]	300-600	EUU	EE0.	21 11/16"	100	<i>L</i> "		10 mm	13/32"				
L-100 FI	76904	15 - 25 kg	33.1 - 55.1 Lb		500	550	ZI 11/10	100 mm	4"	ر <i>ب</i>	FACT	- IM				
L-120 FI	76905	15 - 40 kg	33.1 - 88.2 Lb		950	600	23 5/8"	120 mm	4 3/4"		FAST	-IIN				
P-120 R	72954	15 - 30 kg	33.1 - 66.1 Lb	300 - 500	950	600	23 5/8"	110 mm	4 5/16"		M14	×2				
M-120 DUPLEX	25946	30 - 50 kg	66.1 - 110.2 Lb	480	1350	570	22 7/16"	120 mm	4 3/4"		M27	x 1,5				



Quantity to Recommended be mixed speed (RPM)



(W)











mixed



finish



finish







Liquids





Epoxi resin



##



























# TOOLS FOR FIXING TILES AND FINISHINGS

Trowels, notched trowels, floats, rubber trowels and spatulas Markers, chisels, templates and auxiliary tools for tiling Mallets, Nippers and Grout Mortar Applicators







(o)

## **SELECTION TABLE**

NG 3K	THIN-SET OR MASTIC		x x x
≤ <b>10 x10 cm</b> ≤ <b>4"x4</b> "			3x3 mm 1/8"x1/8" 4,5x4,5 mm 3/16"x3/16"
	9	<b>~</b>	3x3 mm 1/8"x1/8"
		<b></b>	6x6 mm 1/4"x1/4"
FROM 10x10 A 20x20 cm FROM 4"x4" A 8"x8"	9	~~~	6x5 mm 1/4"x7/32"
FROM 20x20 A 30x30 cm FROM 8"x8" A 12"x12"		.nn.	6x6 mm 1/4"x1/4" 8x8 mm 3/8"x3/8"
FROM 20x20 A 40x40 cm FROM 8"x8" A 16"x16"		<b>-</b>	R10 R13/32"
FROM 30x30 A 40x40 cm FROM 12"x12" A 16"x16"			6x10 mm 1/4"x13/32"  10x10 mm 13/32"x13/32"
* FROM 40x40 A 60x60 cm * FROM 16"x16" A 24"x24"			12x12 mm 1/2"x1/2"
* FROM 60x60 A 80x80cm * FROM 24"x4" A 32"x32"	* FROM 60x60 A 80x80cm		15x15 mm 9/16"x9/16"
* >80x80 cm"  * >32"x32"			20x20 mm 13/16"x13/16"

Basic conditions:

≥80% Adhesive coverage (dry indoor surfaces). Final layer thickness: 5 mm (3/16 °). BACK BUTTERING is not required.

\*Back buttering is mandatory when the required coverage is  $\geq$ 95% (for outdoors or damp areas) or pieces larger than 40 x 40. (16"x16"). To compensate for the bowing of the tile, add 2x\*\* to the tooth size (\*\* = deformation in the flatness of the tiles).









XX

## TROWELS AND NOTCHED TROWELS

			WOO	DEN HAN	IDLE				RUBIFLE	K		PLASTIC HANDLE		
			<b></b>		<b>-</b> _		Æ	<b>3</b> .		7			7	
			INOX		INOX			INOX		INOX	45°	•		
		65950	65960	65988	72915	71922	75950	75970	72917	72919		65951	25900	
	SHARP		74948											
	3 x 3 mm 1/8 x 1/8"	65989				71923			72906	74936		65965	25901	
	4,5 x 4,5 mm 3/16 x 3/16"								74980	74937			25902	
	6 x 6 mm 1/4 x 1/4"	65982		65958		71924	75955		72907	74938	75946	65966	25903	
1444	6 x 10 mm 1/4 x 13/32"								74981					
	8 x 8 mm 3/8 x 3/8"	65984		65959		71925	75957		72908	74940	75947	65967	25905	
	10 x 10 mm 13/32 x 13/32"	65985		65983		71926	75958		72909	74941	75948	65968	25906	
	12 x 12 mm 1/2 x 1/2"	74947		73973			75959			74942	75923		25907	
	15 x 15 mm 9/16 x 9/16"									76947				
	20 x 20 mm 13/16 x 13/16"			75962										
Ü	R <u>1</u> 0			65987					72910	74943	75924			
	3 x 3 mm 1/8 x 1/8"					71927								
	6 x 5 mm 11/4 x 7/32"								72911					
	6 x 6 mm 1/4 x 1/4"					71928								




































































- · Steel plate special high wear resistance with corrosion protection by clear coat. (STEEL).
- · Stainless steel plate special high wear resistance (INOX).

	REF	1 1		- U		Ħ
STEEL TROWEL 12" (30 CM.)	65950	0"	0"	0"	6	624
STEEL IROWEL 12 (30 CM.)	03730	- mm	- mm	- mm	0	024
INOX TROWEL 12" [30 CM.]	65960	0"	0"	0"	6	624
INDA IROWEL 12 (JUCIN.)	03700	- mm	- mm	- mm	U	024
SHARP EDGED INOX TROWEL 12" (30 CM.)	74948	0"	0"	0"	6	624
SHARP LUGED INOX I ROWLE 12 (30 CM.)	, 1740	- mm	- mm	- mm	0	024
CTEFL NOTCHED TROUVEL 11" (20 CM) 1/0 V 1/0"(7 V 7 MM)	CHED TROWEL 11" (28 CM.) 1/8 X 1/8"(3 X 3 MM.) 65989 1/8" 1/8" 0" 3 mm - mm	6	624			
STEEL NUTCHED TRUWELTT (28 CM.) 1/8 X 1/8 (5 X 5 MM.)		3 mm	3 mm	- mm	0	024
STEEL NOTCHED TROWEL 11" (28 CM.) 1/4 X 1/4" (6 X 6 MM.)	65982	1/4"	1/4"	0"	,	624
SIEEL NUICHED IKUWEL II (20 CM.) 1/4 × 1/4 (0 × 0 MIM.)	03702	6 mm	6 mm	- mm	6	024
STEEL NOTCHED TROWEL 11" (28 CM.) 3/8 X 3/8" (8 X 8 MM.)	65984	5/16"	5/16"	0"	4	624
STEEL NUTCHED TRUWEL IT (28 CM.) 5/8 A 5/8 (8 A 8 MM.)	03984	8 mm	8 mm	- mm	6	024
STEEL NOTCHED TROWEL 11" (28 CM.) 13/32 X 13/32" (10 X 10 MM.)	/ [ 0 0 [	3/8"	3/8"	0"	,	624
31EEL NUILHEU IKUWEL II (20 LM., 13/32 X 13/32 (10 X 10 MM.)	65985	10 mm	10 mm	- mm	6	024
STEEL NOTCHED TROWEL 11" [28 CM.] 1/2" X 1/2" [12 X 12 MM.]	74947	1/2"	1/2"	0"	,	624
SIEEL NUICHEU IKUWELII (20 LM., J 1/2 X 1/2 (12 X 12 MIM.)	/474/	12 mm	12 mm	- mm	6	024

## 19"(48cm) Trowels & notched t. closed wood handle





- · Steel plate special high wear resistance, corrosion-protected by clear coat (STEEL).
- · Stainless steel plate special high wear resistance (INOX)
- · Perfect flatness of the plate.
- The notches 13/16" x 13/16" (20 x 20 mm) developed for dosing of glue mortar on uneven floors. Allows more material thickness.

	REF	11		- U2		
STEEL TROWEL 19" [48 CM.]	65988	0"	0"	0"	6	312
51EEE (NOWEE 17 (40 CM.)	03700	- mm	- mm	- mm		212
INOX TROWEL 19" (48 CM.)	72915	0"	0"	0"	6	312
INDA IROWEL 17 (40 CM.)	72713	- mm	- mm	- mm	U	712
CTEEL NOTCHED TROWEL 10" (/O CM ) 1 // " V 1 // " (/ V / MAA )	/5050	1/4"	1/4"	0"	,	717
STEEL NOTCHED TROWEL 19" (48 CM.) 1/4" X 1/4" (6 X 6 MM.)	65958	6 mm	6 mm	- mm	6	312
	/5050	5/16"	5/16"	0"	,	717
STEEL NOTCHED TROWEL 19" (48 CM.) 3/8" X 3/8" (8 X 8 MM.)	65959	8 mm	8 mm	- mm	6	312
CTEEL NOTCHED TROWEL 10" (/O CM ) 17/77" V 17/77" (10 V 10 MM )	/5007	3/8"	3/8"	0"	,	717
STEEL NOTCHED TROWEL 19" (48 CM.) 13/32" X 13/32" (10 X 10 MM.)	65983	10 mm	10 mm	- mm	6	312
STEEL NOTCHED TROWEL 19" [48 CM.] 1/2" X 1/2" [12 X 12 MM.]	77.077	1/2"	1/2"	0"	,	717
STEEL NUTCHED TRUWEL 19 [48 LM.] 1/2 X 1/2 [12 X 12 MM.]	73973	12 mm	12 mm	- mm	6	312
CTTEL NOTCHED TROWEL 10" (10 CM ) 17 (1/" V 17 (1/" (20 V 20 MM )	750/2	13/16"	13/16"	0"	,	717
STEEL NOTCHED TROWEL 19" (48 CM.) 13/16" X 13/16" (20 X 20 MM.)	75962	20 mm	20 mm	- mm	6	312







 $\cdot$  7" (18 cm) wide plate. Special steel high wear resistance.

	REF	11	TIT		
STEEL NOTCHED SPATULA 7" (18 CM.)	71923	1/8"	1/8"	12	3456
1/8"X1/8"(3X3 MM.)	/1723	3 mm	3 mm	12	3430
STEEL NOTCHED SPATULA 7" (18 CM.)	71924	1/4"	1/4"	12	3456
1/4"X1/4" (6X6 MM.)	/1724	6 mm	6 mm	12	3430
STEEL NOTCHED SPATULA 7" (18 CM.)	71925	5/16"	5/16"	12	3456
5/16"X5/16"(8X8 MM.)	/1925	8 mm	8 mm	12	3430
STEEL NOTCHED SPATULA 7" (18 CM.)	71926	3/8"	3/8"	12	3456
3/8"X3/8"(10X10 MM.)	/1920	10 mm	10 mm	12	3430
STEEL NOTCHED SPATULA 7" (18 CM.)	71077	1/8"	1/8"	17	7/. Γ /
TRIAN.1/8"X1/8"(3X3 MM.)	71927	3 mm	3 mm	12	3456
					-



- · Levelling trowels wood handle.
- · Special high wear resistant steel plate.
- · Plate measures:15 3/4"x4 11/32"[40 x 11 cm]..

	REF		Œ
LEVELLING TROWEL ROUND TIP	60996	2	320
LEVELLING TROWEL POINTED TIP	60997	2	320


#### Trowels & notched T. closed RUBIFLEX handle







- $\cdot$  Stainless steel plate high wear resistance (INOX).
- · Ergonomic RUBIFLEX handle with two textures.
- · Perfect flatness of the plate.



	REF	ı		- P		
STEEL TROWEL-12" (30 CM.)	75950	0"	0"	0"	6	624
57222 M6W22 12 (50 C/M)	,,,,,,	- mm	- mm	- mm		02.
INOX TROWEL 12" (30 CM.)	75970	0"	0"	0"	6	624
INOX INOWEL 12 (30 cm.)	77770	- mm	- mm	- mm	U	024
STEEL NOTCHED TROWEL 11" (28 CM.) 1/4"X1/4" (6X6 MM.)	75955	1/4"	1/4"	0"	6	624
	7777	6 mm	6 mm	- mm	U	024
STEEL NOTCHED TROWEL 11" (28CM) 3/8"X3/8" (8X8 MM.)	75957	5/16"	5/16"	0"	6	624
שובוב אטובוובט ואטשעבוו (צטבואון ש/ט אשלט (טאט ואווא.)	12721	8 mm	8 mm	- mm	U	024
CTEEL NOTCHED TOOMEL 11" (20CM) 1/2"V1/2" (10V10 MM)	75958	3/8"	3/8"	0"	6	624
STEEL NOTCHED TROWEL 11" (28CM) 1/2"X1/2" (10X10 MM.)	/3730	10 mm	10 mm	- mm	0	024
STEEL NOTCHED TROWEL 11" ( 28 CM.) 1/2"X1/2" (12X12 MM.)	75050	1/2"	1/2"	0"	,	624
	75959	12 mm	12 mm	- mm	6	



XX

##

(o)

<u>t</u>



































- · Steel plate special high wear resistance with corrosion protection by clear coat (STEEL). · Ergonomic RUBIFLEX handle with two textures.
- · Perfect flatness of the plate.

	REF		111	- U-		
INOX TROWEL 11" [28 CM.]	72919	0"	0"	0"	6	270
MONTHOWEL IT (20 CM.)	12/1/	- mm	- mm	- mm		270
STEEL NOTCHED TROWEL 1/8"X1/8" (3X3 MM.)	72906	1/8"	1/8"	0"	6	270
		3 mm	3 mm	- mm		
INOX NOTCHED TROWEL 11" (28 CM.) 1/8"X1/8" (3X3 MM.)	74936	1/8"	1/8"	0"	6	270
		3 mm 3/16"	3 mm 3/16"	- mm O"		
STEEL NOTCHED TROWEL 11" (28 CM.) 3/16"X3/16" (4.5X4.5 MM.)	74980	3/10 4.5 mm	3/10 4.5 mm	-	6	270
		3/16"	3/16"	- mm n"		
INOX NOTCHED TROWEL 11" (28 CM.) 3/16"X3/16" (4.5X4.5 MM.)	74937	4.5 mm	4.5 mm	- mm	6	270
		1/4"	1/4"	0"		
STEEL NOTCHED TROWEL 11" (28 CM.) 1/4"X1/4" (6X6 MM.)	72907	6 mm	6 mm	- mm	6	270
INDV NOTCHED TROUGH 448 [20 CM] 47/8947/8 [47/ AMA]	7/070	1/4"	1/4"	0"	,	270
INOX NOTCHED TROWEL 11" (28 CM.) 1/4"X1/4" (6X6 MM.)	74938	6 mm	6 mm	- mm	6	270
STEEL NOTCHED TROWEL 11" [28 CM.] 1/4"X13/32" [6X10 MM.]	74981	1/4"	3/8"	0"		270
STEEL NUTCHED TRUWEL II (28 CM.) I/4 AI3/32 (OAIU MMI.)	/4981	6 mm	10 mm	- mm	6	2/0
STEEL NOTCHED TROWEL 11" (28 CM.) 3/8"X3/8" (8X8 MM.)	72908	5/16"	5/16"	0"	6	270
	72908	8 mm	8 mm	- mm	U	270
INOX NOTCHED TROWEL 11" [28 CM.] 3/8"X3/8" [8X8 MM.]	74940	5/16"	5/16"	0"	6	270
	74740	8 mm	8 mm	- mm		270
STEEL NOTCHED TROWEL 11" [28 CM.] 13/32"X13/32" [10X10 MM.]	72909	3/8"	3/8"	0"	6	270
	72707	10 mm	10 mm	- mm		
INOX NOTCHED TROWEL 11" (28 CM.) 13/32"X13/32" (10X10 MM.)	74941	3/8"	3/8"	0"	6	270
		10 mm	10 mm	- mm		
STEEL NOTCHED TROWEL 11" (28 CM.) 1/2"X1/2" (12X12 MM.)	74982	1/2"	1/2"	0"	6	270
		12 mm	12 mm	- mm		
INOX NOTCHED TROWEL 11" (28 CM.) 1/2"X1/2" (12X12 MM.)	74942	1/2"	1/2"	0"	6	270
		12 mm	12 mm	- mm		<del></del>
INOX NOTCHED TROWEL 11" (28 CM.) 9/16"X9/16" (15X15 MM.)	76947	9/16"	9/16"	0"	6	270
	70747	15 mm N"	15 mm N"	- mm 3/8"		
STEEL NOTCHED TROWEL 11" (28 CM.) R-13/32" (10 MM.)	72910	J	Ü	3/ 0 10 mm	6	270
-		- mm 1/4"	- mm 3/16"	3/16"		
	72911	6 mm	5 mm	5 mm	6	270
			5/16 / 1/4"	U		
STEEL NOTCHED TROWEL 28 CM. YW	77923		8/7 mm	- mm	6	270
SIELE NOTEFIED INOWEL 20 CM: TW		5 / 12 mm	5 / / 111111			

#### 45° Notched trowel Rubiflex open handle



##

(o)

XX



- · 45° Angled notches for comfort and less user effort.
- · Improves adherence of the mortar on to work surface.
- · Special carbon steel alloy plate of high wear resistance.
- Extremely light, high resistance aluminium reinforcement.
- · Highly rigid joint betwwen the reinforcement and the plate.
- · Ergonomic RUBIFLEX handle with two textures.
- · Clear coat for protection against corrosion.
- · Perfect flatness of the plate.

REF	- 1	111	- G-		Æ
750/16	1/4"	1/4"	0"	6	480
73740	6 mm	6 mm	- mm	U	400
75047	5/16"	5/16"	0"	4	480
/8"X3/8" (8X8) 75947	8 mm	8 mm	- mm	0	480
75040	3/8"	3/8"	0"	,	480
/3948	10 mm	10 mm	- mm	0	480
75077	1/2"	1/2"	0"	,	480
/3923	12 mm	12 mm	- mm	0	480
7507/	0"	0"	3/8"	,	480
/5924	- mm	- mm	10 mm	0	
	75946 75947 75948 75923 75924	75946 1/4" 6 mm 75947 5/16" 8 mm 75948 10 mm 75923 1/2" 12 mm 75924 0"	75946 1/4" 1/4" 6 mm 6 mm 5/16" 5/16" 8 mm 8 mm 75948 3/8" 3/8" 10 mm 10 mm 75923 1/2" 1/2" 12 mm 12 mm 75924 0" 0"	75946	75946

### Trowels & notched trowels closed plastic handle





· Steel plate special high wear resistance with corrosion protection by clear coat.

	REF	11		- U		
TEEL TROWEL 12" (30 CM.)	65951	0"	0"	0"	6	624
TELETROWLE 12 (50 CM.)	16770	- mm	- mm	- mm	U	024
OTCHED TROWEL 11" (28 CM.) 1/4"X1/4" (6X6 MM.)	65966	1/4"	1/4"	0"	6	624
		6 mm	6 mm	- mm	0	024
וחדרוובה דפחואובו 11" (כס רא ) z/o"vz/o" (סעסאא )	65967	5/16"	5/16"	0"	6	624
OTCHED TROWEL 11" (28 CM.) 3/8"X3/8" (8X8MM.)	707	8 mm	8 mm	- mm	U	024
OTCHED TROWEL 11" (28 CM.) 13/32"X13/32" (10X10 MM.)	65968	3/8"	3/8"	0"	4	624
	00708	10 mm	10 mm	- mm	6	024







- Plate trowel: 11" x 4" [28 x 12 cm].
  Plate notched trowel: 11" x 4" [28 x 12 cm].

	REF	1 1		- U		Œ
STEEL TROWEL 11" (28 CM.) OPEN PLASTIC HANDLE	25900	0"	0"	0"	6	480
	23700	- mm	- mm	- mm		
STEEL NOTCHED TROWEL 11" [28 CM.] 1/8" X 1/8" [3 X 3 MM.]	25901	1/8"	1/8"	0"	6	480
STEEL NOTCHED INOWEL II (20 CM.) I/O X I/O (3 X 3 MIN.)	23701	3 mm	3 mm	- mm	U	700
STEEL NOTCHED TROWEL 11" [28 CM.] 3/16" X 3/16" [4,5 X 4,5 MM.]	25902	3/16"	3/16"	0"	6	480
31EEL NUTLEED TRUVVEL 11 (20 CM.) 3/10 X 3/10 (4,3 X 4,3 MM.)	23902	4.5 mm	4.5 mm	- mm	U	400
STEEL NOTCHED TROWEL 11" [28 CM.] 1/4" X 1/4" [6 X 6 MM.]	CHED TROWEL 11" [28 CM.] 1/4" X 1/4" [6 X 6 MM.] 25903	1/4"	1/4"	0"	6	480
SILLE NOTCHED TROWLE II (20 CM.) 1/4 X 1/4 (0 X 0 MM.)	23703	6 mm	6 mm	- mm	U	400
STEEL NOTCHED TROWEL 11" [28 CM.] 5/16" X 5/16"[8 X 8 MM.]	25905	5/16"	5/16"	0"	6	480
STEEL NUTLIFIED TRUWEL II (20 CM.) 3/10 X 3/10 (0 X 0 MM.)	23703	8 mm	8 mm	- mm	0	400
STEEL NOTCHED TROWEL 11" [28 CM.]3/8" X 3/8"[10 X 10 MM.]	25906	3/8"	3/8"	0"	6	480
31EEL NUILHEU IKUWEL II (20 LM.)3/8 X 3/8 (10 X 10 MM.)	23700	10 mm	10 mm	- mm	0	40U
STEEL NOTCHED TROWEL 11" [28 CM.] 1/2" X 1/2" [12 X 12 MM.]	25907	1/2"	1/2"	0"	6	480
SIEEL NUILHEN IKUWEL 11 (20 LM.) 1/2 X 1/2 (12 X 12 MM.)	23907	12 mm	12 mm	- mm	0	480









XX

##

(o)

### PFP01



#### PFP05



##

**⊙** 

<u>†</u>

XX



 Perfect adaption in shapes, sizes and specific characteristics meeting the demands of each market.



#### · Ergonomic RUBIFLEX.

	REF	B	25	Å	
PFP01-120 MM. [4 3/4"]	75017	4 3/4"	2 7/8"	0.331 Lb	4
PFPU1-12U MM. (4 3/4 )	/5012	120 mm	73 mm	0.150 kg	0
PFP01-140 MM. (5 1/2")	75.017	5 1/2"	2 15/16"	0.348 Lb	,
PFPUI-14U MM. (5 1/2 )	75014	140 mm	75 mm	0.158 kg	0



#### · Ergonomic RUBIFLEX.

	REF	B	Z.	Å	
PFP05-180 MM. (7	75418	7"	4 1/8"	0.628 Lb	,
1/16"]	/5418	180 mm	105 mm	0.285 kg	0
PFP05-200 MM. (7 7/8")	75420	8"	4 5/16"	0.703 Lb	,
PFPU5-200 MM. (7 7/8 )	75420	200 mm	110 mm	0.319 kg	0

PFM06



PFP10



PFP19





· Varnished beechwood handle.

	REF	28	Z.	Å	
PFM06-180 MM. (7	35518	7"	5 1/8"	0.745 Lb	
1/16"]	22210	180 mm	130 mm	0.338 kg	0
PFM06-200 MM. (7	35520	8"	5 3/8"	0.794 Lb	,
7/8"]	33320	200 mm	137 mm	0.360 kg	0



· Ergonomic RUBIFLEX.

	REF	B	B	Å	
PFP10-130 MM. (5 1/8")	75913	5 1/8"	2 3/4"	0.278 Lb	,
PFP1U-13U MM. (3 1/8 )	/3913	130 mm	70 mm	0.126 kg	0



#### · Ergonomic RUBIFLEX.

	REF	B	Z.	Å	
PFP19- 80 MM. (4	76808	4 5/16"	3"	0.335 Lb	,
5/16")	/0808	109 mm	80 mm	0.152 kg	6
PFP19- 90 MM. (5 1/16")	7/000	5 1/16"	3 9/16"	0.37 Lb	,
PFP19- 90 MM. (5 1/16 )	/0809	128 mm	90 mm	0.168 kg	6





PFM22







	REF	B	Z.	Å	
PFM22-165 MM. [6 5/8"]	77114	6 5/8"	4 11/16"	0.791 Lb	
PFM22-100 MM. (0 0/8 )	5/110	168 mm	119 mm	0.359 kg	0
PFM22-180 MM. [7 1/4"]	77110	7 1/4"	4 7/8"	0.816 Lb	,
Privizz-100 MM. [/ 1/4 ]	3/118	184 mm	124 mm	0.370 kg	O



	REF	B	25	Å	
PFP22-165 MM. [6 5/8"]	77116	6 5/8"	4 11/16"	0.807 Lb	,
PFP22-103 MIM. (0 3/8 )	//110	168 mm	119 mm	0.366 kg	0
PFP22-180 MM. [7 1/4"]	77118	7 1/4"	4 7/8"	0.981 Lb	,
PFP22-18U MM. (7 1/4 )	//118	184 mm	124 mm	0.445 kg	0

· Varnished beechwood handle.

	REF	i B	B.	Å	
PFM23-180A MM. (7	77750	7 3/16"	4 5/8"	0.78 Lb	
3/16"]	37258	183 mm	117 mm	0.354 kg	0

PFP23


















	REF	100	Z.,		
PFM24-140 MM. [5 1/2"]	37314	5 1/2"	3 1/4"	0.322 Lb	6
*FIM24 140 MIM. (J 1/2 )	7/114	140 mm	82 mm	0.146 kg	U
PFM24-160 MM. (6	37316	6"	3 5/8"	0.335 Lb	6
5/16")	טוניונ	160 mm	92 mm	0.152 kg	U
PFM24-180 MM. (7	37318	7"	4 1/16"	0.564 Lb	6
L/16" <b>)</b>	3/310	180 mm	103 mm	0.256 kg	0
PFM24-200 MM. (7	37320	8"	4 5/16"	0.586 Lb	4
7/8"]	3/320	200 mm	110 mm	0.266 kg	6









XX





PFM26











##

(o)

t

××









· Ergonomic RUBIFLEX handle.

	REF	B	B.	Å	
PFP25-180	77/10	7"	4 5/16"	0.668 Lb	
MM. [7 1/16"]	77418	180 mm	110 mm	0.303 kg	0

· Varnished beechwood handle.

	REF	8	26	Å	
PFM26-200	37520	8"	5 3/16"	0.816 Lb	,
MM. (7 7/8")	3/320	200 mm	132 mm	0.370 kg	0

· Ergonomic RUBIFLEX handle.

RE	f 🥒	L.	$\triangle$	
PFP33-170X50 MM.	6 11/16"	1 15/16"	0.34 Lb	
[6 11/16"X1 15/16"]	<sup>20</sup> 170 mm	50 mm	0.154 kg	0

· Stainless steel plate. For interior angles.

	REF	B	B.	$\triangle$	
PFM53- 110X75 MM.	38211	4 5/16"	2 15/16"	0.496 Lb	,
[4 5/16"X2 15/16"]	50211	110 mm	75 mm	0.225 kg	0

PFM55





· Special for tile installers, sharp arrow.

	REF	B	£	Å	
PFM55-165	38416	6 1/2"	4 1/2"	0.617 Lb	4
MM. [6 1/2"]	38410	165 mm	114 mm	0.280 kg	0



- **2** Wooden handle in varnished beech.
- **3** Nickel-plated notched ring to increase handle fixation.
- 5 Fusion technique to forging temperature. Fully guaranteed for life against
- 6 Perfect flatness of the entire plate.
- 8 Fibres oriented lengthwise during plating. Specific thermal treatment on:
- 10 Total regularity of all fabrications.
- 11 Perfect adaptation of shapes, sizes and specific characteristics of





(o)

## **RUBI BRICK TROWEL RANGE**

mm 🕨	80	90	110	120	130	140	150	160	165	170	180	185	200
inch 🕨	<b>3</b> 5/32"	3 9/16"	4 11/32"	4 3/4"	5 1/8"	5 17/32"	5 24/32"	6 5/16"	6 1/2"	6 23/32"	7"	7 5/16"	7 7/8"
PFP01				75012		75014							
PFP05											75418		75420
PFM06											35518		35520
PFP10					75913		75913						
PFP19	76808	76809											
PFM20						36914							
PFM22							37115		37116		37118		
PFP22							77115		77116		77118		
PFM23											37258	37268	
PFP23											77258	77268	
PFM24						37314		37316			37318		37320
PFP24						77314		77316			37318		77320
PFP25											77418		
PFM26													37520
PFP33										79050			
PFM53			38211										
PFP53			78211										
PFM54			38311										
PFM55						38414			38416				



#### Reticulated Polyethylene **Floats**



#### **Porex floats**



#

(o)

## **FLOATS**

· Plaster floats



- · For finish floating mortar plastering.
- · Maximum ligthness and resistance to wear off.
- · Very low water absortion. Guarantees dimensional stability.

	REF	
POINT TIP POREX TROWEL 8 7/8" X 5 1/2" [24 X 14 CM]	83998	10
RECTANGULAR POREX TROWEL 8 7/8" X 5 1/2" (24 X 14 CM)	83999	10



- · For plastering walls.
- · Density and hardness permits an even finish.

	REF		Ħ
POINT TIP POREX TROWEL 9 1/2" X 5" (24 X 14 CM.)	83993	10	240
RECTANGULAR POREX TROWEL 9 1/2" X 5" (24 X 14 CM.)	83992	10	240

## Rough plastic handle floats 🚕





- · Reinforced plate of high resistance to abrasion and long durability.
- · Perfectly flat base.

	REF		
POINT TIP FLOAT 10 X 5" (27 X 14 CM.)	71941	10	360
RECTANGULAR FLOAT 10" X 7" (27 X 18 CM.)	71943	10	240
RECTANGULAR FLOAT 13" X 9" (34 X 23 CM.)	71944	10	180

## **RUBBER GROUT FLOATS**

- · Rubber floats for grouting, with ergonomic or wooden handles.
- · Available in different rubber to obtain the best finishing according to the joint width.

#### Replaceable Grout float PRO





- · Grout Float (Ref.84924) with sheet resistant to abrasion.
- · Replaceable with space (ref. 84925)

Replaceable With Spare (161: 0 1725).		
	REF	
REPLACEABLE GROUT FLOAT PRO	84924	6
SPARE GROUT FLOAT PRO	84925	15



























































- · Available in different hardnesses of rubber for best finish as the joint width.
- · Rubber float trowel, with white rubber sheet wear resistant.
- · Solid rubber float, with hard rubber abrasion resistant. Thermoflex float, medium hardness.

	REF		
RUBBER GROUT FLOAT SUPERPRO	65970	6	540
THERMOFLEX RUBBER GROUT FLOAT SUPERPRO	65976	6	540
SOLID RUBBER GROUT FLOAT SUPERPRO	65975	6	540





· Grout Float PRO 9"x4" 22.5x10cm (Ref.10607), with white rubber sheet wear resistant.

	REF		$\square$
RUBBER GROUT FLOAT 9"X4"X19/32" [22,5X10X1,5CM]	10607	6	384
GROUT FLOAT PRO 9 1/2"X4 3/4"X13/32" (24X12X1CM)	24968	10	
GROUT FLOAT PRO 11"X5"X13/32" (28X14X1CM)	24969	10	360



## **Grout Floats Superpro Plastic**

- · Plastic ergonomic handle.
- · Available in different hardnesses of rubber for best finish as the joint width.
- · Rubber float trowel, with white rubber sheet wear resistant.
- · Solid rubber float, with hard rubber abrasion resistant. Thermoflex float, medium hardness.

	REF		
RUBBER GROUT FLOAT SUPERPRO	65971	6	540
THERMOFLEX RUBBER GROUT FLOAT SUPERPRO	65973	6	540
SOLID RUBBER GROUT FLOAT SUPERPRO	65972	6	540



#### Plaster floats

## SUPERPRO

#### Flexible plaster floats



# FLOATS AND TROWELS FOR PLASTER

 Trowels for and floats for the correct aplication and smoothing of plaster.



· Flexible polyethylene and nonstick base.

	REF	
PLASTIC HANDLE FLOAT 12" X 5" (30 X 14 CM.)	71904	6



- · For multi finish and skimming plaster jobs (also compatible with microcement).
- · Ideal for vertical jobs in heights.
- · 1,2 mm thick polypropylene (PP) plate.

	REF	
FLEXIBLE FINE PLASTIC HANDLE FLOAT	72824	6

## Wall tile grout spatula









• Great variety of spatulas for multiple purposes.



· For filling joints.

	REF	
WALL TILE GROUT SPATULA 7" (18 CM.)	65954	1
WALL TILE GROUT SPATULA 13" (35 CM.)	65935	1



- Reinforced spatula for professional jobs. Replaceable strip that can be used on both sides.
- · Includes grip and aluminium holder.

	REF	
FLOOR TILE GROUT SPATULA 24" (60 CM.)	70905	1



































General purpose







	REF	
GENERAL PURPOSE SPATULA 17" [44 CM.]	65919	1
GENERAL PURPOSE SPATULA 24" (60 CM.)	70902	1

· Adaptable to floor tile grout spatula 50, 60 and 75 cm.

·	_			
			REF	
ALUMINIUM HANDLE			70904	1

· Holder for general purpose spatula of 44 cm. Ref. 65919 and 60cm. Ref. 70902.

	REF	
WOODEN HANDLE	65450	1

## Stainless steel paint spatula RUBIFLEX handle





 $\cdot$  Stainless steel plate with ergonomic RUBIFLEX handle.

	REF	
STAINLESS STEEL PAINT SPATULA 1" 5/8 (40 MM.)	73909	10
STAINLESS STEEL PAINT SPATULA 2" 1/2 (63 MM.)	73914	10
STAINLESS STEEL PAINT SPATULA 3" (75 MM.)	73911	10
STAINLESS STEEL PAINT SPATULA 4" (100 MM.)	73912	10
STAINLESS STEEL PAINT SPATULA 6" (150 MM.)	73913	10

##

0

<u>t</u>

XX

## Facade mortar scraper 16" x 2 7/8" [50x72mm]



- · Facade mortar scraper with wooden handle.
- · Plate dimensions: 6x2 7/8" (150x72mm).

	REF	
WOODEN HANDLE SCRAPER 6X2" 7/8 (150X72 MM.)	65963	6





- · Facade mortor scraper with two types of handles: Wood and plastic.
- · plate dimensions 10" x 5 3/4" (250x144mm).

	REF	
WOODEN HANDLE SCRAPER 10" X 5 3/4" (250X144 MM.)	72960	6
SPARE SCRAPER 10" X 5 3/4" [250X144 MM.]	65957	18
PLASTIC HANDLE SCRAPER 10" X 5 3/4" (250X144 MM.)	65962	6

## Aluminium plaster scraper

**SCRAPERS** 

· Mortar scrapers, single

layer, joints and plaster.



- · Completely manufactured with aluminium, with 8 blades.
- · Dimensions 18" x 3 13/32" [455 x 86 mm].

	REF	Å	
ALUMINIUM PLASTER SCRAPER	72961	2 Lb 0.9 kg	1







- · Ergonomic handle with two electroplated tungsten carbide plates with high resistance to abrasion.
- · Useable with 1, 2 or 3 plates depending on width of the joint.
- · Supplied in blister.

	REF		Œ
JOINT SCRAPER	65907	5	600
SPARE JOINT SCRAPER	71974	10	4600



































## **RUBISCRAPER-250**



For grout removal without damaging the tile.



- Ergonomic design and bi-material finishing, for greater comfort and better stability.
- Light and resistant. Maximum reliability.
- Blades made in tungsten carbide.

  Resharpenable for a greater performance.

  Patented model.
- Fast locking / unlocking system for easy assembly of blade.
- · Ideal for repair work (replacement of broken tiles).
- Equipped with 3 speeds. V1: 6500 i.p. / V2: 8000 i.p. / V3: 9500 i.p.
- · Power: 250 W.
- · Stroke length: 2 mm.
- · Double insulation.
- $\cdot$  Blades for joints of 1.5 mm (ref. 66810, use only with speed 1) and 3 mm (ref. 66812) included.
- · Includes 2 special blades (steel made) to remove rests of thinset from the back of the tiles or on the substrate.
- · With transport case.
- · Interchangeable blades for 1.5,2,3 and 4 mm joints.

## Accessories Ref. RUBISCRAPER Blades











	REF	5	W	
RUBISCRAPER-250	66940	230V-50Hz	250 W	1
RUBISCRAPER-250 UK	66941	230V-50Hz	250 W	1
RUBISCRAPER-250 USA	66942	120V-60Hz	250 W	1

































· Resharpenable and easily interchangeable blades, available for 1.5mm (use only with speed 1), 2mm, 3mm and 4mm grout sizes.

	REF	
1.5 MM (1/16") BLADE FOR RUBISCRAPER	66810	1
2 MM (3/32") BLADE FOR RUBISCRAPER	66811	1
3 MM (1/8") BLADE FOR RUBISCRAPER	66812	1
4 MM (5/32") BLADE FOR RUBISCRAPER	66813	1

## MARKERS, **SUPPORTS AND**

· Wide range of markers, supports and templates for the placement of tiles.

# **TEMPLATES**

· For easy adjustment and levelling of the rule for wall tiling. · In box of 2 units.

	REF		
RULE SUPPORT SET 12" (30 CM.)	60991	1	207
RULE SUPPORT SET 20" (50 CM.)	60998	1	

Rule holder nails









#### **Hole Marker**





· For marking the position of holes for tubing and electrical fitting, from the wall to the tile, for subsequent cutting or drilling.

· Maximum length 26" ( 65cm ).

	REF	
HOLE MARKER XL	72953	6

· Hold firmly the rulers on the walls, allowing a comfortable placement of tiles.

	REF	
RULE HOLDER NAIL 10" (250 MM.)	72941	6



	REF	
SHAPE TEMPLATE	70925	10

XX

 $\odot$ 















#### "Master-N" line marker



#### Standard line marker



#

(o)

<u>t</u>

XX



- · Ideal system to quickly draw straight lines between two points of the wall or floor.
- · Supplied with a bottle of high quality powder for line marker.

	REF	
MASTER LINE MARKER	70928	6



- $\cdot$  Ideal system to quickly draw straight lines between two points of the wall or floor.
- · Supplied with a bottle of high quality powder for line marker.
- $\cdot$  Manufactured in plastic bimaterial ( RUBIFLEX )high resistance to impact.
- · Includes auxiliary level for leveling rope before tagging.
- · Length of rope: 30 m.

	REF	
"MASTER-N" LINE MARKER	75925	6



- Ideal system to quickly draw straight lines between two points of the wall or floor.
- Supplied with a bottle of high quality powder for line marking.
- · Length of rope: 15m.

	REF	
LINE MARKER W/TRACING POWDER	70926	6

## High quality blue powder Surfor line marker













 $\cdot$  Blue powder for filling the line marker.

	REF	
SPARE BLUE POWDER FOR LINE MARKER 2.2 LB. [1 KG.]	70929	6



- Specially designed for writing on wet or glazed surfaces like ceramic tile, marble, granite, etc.
- $\cdot$  Set of 2 construction pencils supplied in blister.

	REF		
CONSTRUCTION PENCIL	65942	50	450



· High resistance polyester cord.

	REF	
LINE REEL Ø 3/8X164 FT. [1.7 MM. X 50 M]	80933	12



(o)

## **MALLETS**

 Mallets for levelling the height of the TILES through out installation.

#### Rubber mallet - 2 flat sides







· Allows to strike at any angle so as to install the tile into its correct position.

	REF		Œ.
BLACK RUBBER MALLET 8.8 OZ. (250 GR.)	65904	6	336
BLACK RUBBER MALLET 17.6 OZ. (500 GR.)	65905	6	336
BLACK RUBBER MALLET 26.4 OZ. (750 GR.)	65908	6	252

#### Rubber mallet - flat/ spherical sides





· Allows to strike at any angle. One flat surface and the other

	REF		Æ
BLACK RUBBER MALLET 26.4 OZ. (750 GR.)	66910	6	252
WHITE RUBBER MALLET 8.8 OZ. (250 GR.)	66905	6	336
WHITE RUBBER MALLET 17.6 OZ. (500 GR.)	66906	6	336
WHITE RUBBER MALLET 26.4 OZ. (750 GR.)	66907	6	252
· ·			

#### Single suction cup



## **Double suction cup**





· Suction cups to facilitate the handling of ceramics and other smooth materials.



· Maximum load capacity: 88 Lb (40 kg).

	REF	
SINGLE SUCTION CUP	65900	1



- · Body made of highly resistant aluminium. With ergonomic handle for greater comfort.
- · Maximum load capacity: 176,4Lb (80 kgs).

	REF	
DOUBLE SUCTION CUP	66900	1



XX





- · Body made of highly resistant aluminium. With ergonomic handle for greater comfort.
- · Maximum load of capacity: 220lbs (100 kg).

	REF		Ħ
TRIPLE SUCTION CUP	66904	1	80



- · Suction cups for handling tiles with rough and/or slightly structured surfaces.
- · Injected polycarbonate body. Very light.
- · Metal reinforcement in the lever base for greater tensile strength.
- · Ergonomic polypropylene handle for faster, safer handling.
- · Natural rubber.
- · Maximum load capacity: 25 kg.
- · Suction cup diameter: 120 mm.

	REF	
RM ROUGH SURFACE SUCTION CUPS	66929	1

### RM Rough Surface **Double Suction Cup**





- · Double suction cup for handling tiles with rough and/or slightly structured surfaces.
- · Injected polycarbonate body. Very light.
- · Metal reinforcement in the lever base for greater tensile
- · Ergonomic polypropylene handle for faster, safer handling.
- · Natural rubber.
- · Maximum load capacity: 55 kg.
- · Suction cup diameter: 120 mm.

	REF	
RM ROUGH SURFACE DOUBLE SUCTION CUP	66952	1

## Suction cup with Vacuum Pump 0200



- · Suction cup for handling large and heavy tiles.
- · Adapts to any surface finish.
- · Suction applied by manual vacuum pump.
- · Load loss indicator (red mark).
- · Pressure-release mechanism.
- · Maximum load capacity: 110kg.

	REF	
SUCTION CUP WITH VACUUM PUMP 0200	18919	1





##



























(o)

## TILING **ACCESSORIES**



- · Fine and coarse grit.
- · Smooths out tiles.

	REF	
ABRASIVE BLOCK	05972	5



- · Glue applicator 55 W. High performacnce.
- · 100~240V/50-60Hz
- · Compatible with bars of 011 012mm.
- · Universal glue.

	REF		Œ
GLUE GUN APPLICATOR	65940	6	432
25 GLUE BARS OF 6" (175 MM.)	65946	10	800







· Work bench for all types of jobs.



- · 4 uses in 1: Work bench, scaffold, dolly and creeper.
- · Foldable, easy to transport and storage.
- · Double sided board: MDF wood side (work bench function) and nonslippery PP plastic side (rest of functions). EASY interchangeable.
- · Reinforced stainless steel area for harder jobs. Avoids damages on wooden surface.
- · Angle conveyor and rule printed on the wooden side. Also includes a hole for small drillings (max. 25 mm) and hand tools insterts on metal frame.
- · Folded table: 80x52x12.5cm.
- · Unfolded table: 115x52x80cm.

	REF		$\square$
FOLDING 4-IN-1 WORKING TABLE	66924	1	16



XX

### **Plastic Tool Box**

### **TOOLS BOXES**

 Tool boxes for the construction professional.



- · Light and highly functional tool box. With wheels and handle for
- · Comes with 2 holders and 4 fitments for attaching objects using elastic
- · Consists of 1 tray with 14 compartments that can be configured to specific needs and 1 inside tray with 4 compartments.
- · Capacity 15 GL. (55 L).
- · Outer Dimensions: 24" x 14" x 16" (61 x 37 x 42 cm ).
- $\cdot$  Inner Dimensions: 20" x 12" x 14" (51 x 31 x 35 cm ).

	REF		Œ
PLASTIC TOOL BOX	71954	1	8



### **Professional Tool Box**



- · Large tool box. With wheels and handles for transport.
- · Lid with 2 pockets and 4 hangers to fix objects with rubber bands (Not Included).
- · It contains internal tray with 4 compartments.
- · Outer Dimensions: 31" x 19" x 20" (80 x 49 x 50 cm).
- · Inner Dimensions: 24" x 14" x 16" (62 x 35 x 41 cm).
- · Capacity: 25 GL (89 L).

	REF		Ħ
PROFESSIONAL TOOL BOX	75965	1	4





##

























# MALLETS & HAMMERS

 Mallets and hammers of great quality with two types of handles, wood and RUBIFLEX.



- · Special forged Steel head, tempered and hardened.
- SPANISH type head with electrostatic black paint coating and milled hitting ends.
- · Varnished, HICKORY wood handle.
- · Head's fixation to handle by cylindrical steel wedge and sealed by resin.
- · Weight balanced to reduce hand's kickback.

	REF	
STONING HAMMER WOOD HANDLE 700 GR.	71896	6
STONING HAMMER WOOD HANDLE 1000 GR.	71897	6

# Framer hammer RUBIFLEX SUPERPRO



- Forged, adjusted and tempered steel head of 28.2 oz ( 800gr). Double placer / remover for nails, one magnetised.
- Ergonomic handle RUBIFLEX: Unbreakable structure with resistant-section fibre-glass nucleus, optimised for shock absorption, increasing the durability of the handle.
- Security connection between handle and steel head by inverse cone.
- Grip with elastic slip-proof elastic and surface grooves for maximum hold.

	REF	
FRAMER HAMMER 20" (500 MM.)	82986	6

### **Stoning Hammer Softgrip Handle**





- · Special forged Steel head, tempered and hardened.
- $\cdot$  SPANISH type head with electrostatic black paint coating and milled hitting ends.
- PP handle with fibre glass core, optimal for shock absorption. Improves handle's long-life.
- · Bi-material SOFTGRIP handle, non-slippery and grooved for a better grip.
- · Head's fixation to handle by cylindrical steel wedge and sealed by resin.
- · Weight balanced to reduce hand's kickback.

	REF	
STONING HAMMER SOFTGRIP HANDLE 700 GR.	71898	6
STONING HAMMER SOFTGRIP HANDLE 1000 GR.	71899	6



XX



# **CHISELS**

· Wide range of chisels, point chisels and nippers.



- $\cdot$  Made of CrVa. alloy steel. Forged, hardened and tempered cutting edge.
- · Regrindable.

	REF	
CHISEL 10" X 29/32" X 17/32" (250 X 23 X 13 MM.)	70916	10
CHISEL 12" X 29/32" X 17/32" (300 X 23 X 13 MM.)	70917	10
CHISEL 14" X 29/32" X 17/32" (350 X 23 X 13 MM.)	70918	10



- · To remove tiles on renovation jobs.
- · Made of CrVa. alloy steel. Forged, hardened and tempered cutting edge.
- · Regrindable.

	REF	
WIDE CHISEL 10"/2 3/8" X 1 1/32" X 17/32" (250/60X26X13MM)	70924	10

# **MASON PICKS**

· Made of special tempered steel, highly resistant at breaking.








- · Made of special tempered steel, highly resistant at breaking
- · Normalised heat treatment and tempered tip.

	-	
MASON PICK (SPADE/PICK) 18 OZ. (500 GR.) 82980	6	

































Wooden ring handled point-tipped spade



Prop handled pointtipped spade





· Shovels and spades with varnished, wooden handle and spades highly resistant at breaking point.



- · Shovel with D finish.
- · Handle with "Y" ring shaped plastic.
- · Ergonomic grip, varnished eucalyptus.

	REF		
WOODEN RING HANDLED POINT-TIPPED	82963		7.4
SPADE	02703	0	30



- · Shovel with " D " shape finish.
- · Handle T shaped. Varnished wooden handle.

	REF		
PROP HANDLED POINT-TIPPED SPADE	82964	6	36

Wooden ring handled square shovel



Prop handled square shovel





 $\odot$ 









· Ergonomic grip. Varnished wooden handle.

rigonomic grip. varmsneu woode	ii iiaiiuie.		
	REF		Œ
WOODEN RING HANDLED SQUARE SHOVEL	82960	6	36



- $\cdot$  Squared shovel with wooden handle " T " shaped.
- · Varnished wooden handle.

	REF		
PROP HANDLED SQUARE SHOVEL	82961	6	36

## **NIPPERS**

 Range of nippers for different uses. For porcelain, mosaics and other materials.

### Carpenter's pincer



### Nippers for Porcelain Tiles SUPERPRO

### Parrot nippers



##

(o)

XX



- $\cdot$  For general use.
- · Supplied in blister.

	REF		
CARPENTER'S PINCER 8 3/4" (220 MM.)	71971	5	765



- $\cdot$  Specially for cutting narrow strips of a maximum of 7/16"
- · (1cm).
- · Replaceable scoring wheels (Ref:01953).
- Equipped with tungsten carbide scoring wheels with titanium surface treatment to last longer. With a gentle turn, the scoring wheels can be repositioned when they start getting worn.

	REF		
NIPPERS FOR PORCELAIN TILES	83942	5	765



- · Tungsten carbide edge of great hardness.
- · To rectify holes on ceramics.

	REF		Œ
PARROT NIPPERS	65925	5	765

# Nippers for hard materials





# Nippers for ceramic tiles extstyle extstyl



N

### Nippers for glass mosaic



· To rectify straight cuts on Porcelain Tiles and other hard materials.

	REF		
NIPPERS FOR HARD MATERIALS	65952	5	765

- · Tungsten carbide edge of great hardness.
- · To rectify cuts of ceramics.

	REF	
NIPPERS FOR CERAMIC TILES	65926	6

- · Tungsten Carbide edge of great hardness.
- · To cut and rectify glass mosaic tiles.

	REF	
NIPPERS FOR GLASS MOSAIC	71970	5







(o)

# **GROUT MORTAR APPLICATORS**

Joint applicator for mortar.



- · Great capacity (650 cc) grout mortat applicator.
- · Very light structure made of aluminum.
- · It allows an easy, quick and clean application.
- · Reduce consumption of grout and after grouting residue.
- · Pressure adjustable with trigger.
- · Replaceable and adjustable nozzles to the joint width.
- · Also usable for the application of silicone and PU rigid and flexible cartridges.
- · Quick and clean application.

	REF	
MANUAL GROUT MORTAR APPLICATOR 650 CC.	65990	1













- · Spare parts adaptable to Electric (Ref. 66915) and Manual (Ref. 65990) applicators.
- · Includes screw, piston and 3 nozzles.

	REF	
SET OF SPARE NOZZLES FOR GROUT MORTAR APPLICATOR	65981	9



- · Spare parts adaptable to Electric (Ref. 66915) and Manual (Ref. 65990) applicators.
- · Includes 6 nozzles.

	REF	
SPARE NOZZLES FOR GROUT MORTAR APPLICATOR	65980	1





# ACCESSORIES FOR TILE FIXING AND FINISHING

Measuring systems
Tile spacers
Fast levelling systems







 $(\circ)$ 

# CONSTRUCTION LEVELS

· Wide range of levels.





- · Level manufactured in reliable, resistant aluminium.
- · Machined base to ensure constant accuracy.
- · Accuracy: 0,5 mm/m. Three bubbles for checking horizontal, vertical and 45° levels.



	REF		
RUBILEVEL 16" (40 CM.)	76920	8	2400
RUBILEVEL 24" (60 CM.)	76922	8	1600
RUBILEVEL 32" (80 CM.)	76923	8	1120
RUBILEVEL 40" (100 CM.)	76924	8	
RUBILEVEL 59" (150 CM.)	76926	2	448
RUBILEVEL 79" (200 CM.)	76927	2	448

### **RubiLevel Magnet**





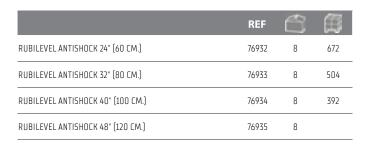
- · Level manufactured with reliable, resistant aluminium.
- · Machined base to ensure consistent accuracy and Neodymium magnets inserted to hold it on metal surfaces.
- · Accuracy: 0,5 mm/m.
- Three bubbles for checking horizontal, vertical and 45° levels.

	REF		
RUBILEVEL MAGNET 20" (50 CM.)	76929	8	1920
RUBILEVEL MAGNET 24" (60 CM.)	76930	8	1600
RUBILEVEL MAGNET 32" (80 CM.)	76931	8	1120

### **RubiLevel Antishock**



- · Levels manufacturated in reliable, resistant aluminum.
- · Double machining to ensure a constant precision in the top face and the base.
- · Accuracy: 0,5 mm/m.
- Three bubbles for checking horizontal, vertical and and 45° levels.
- · Double and ergonomic bi-material handle.
- · Rubber protector at the ends.
- $\cdot$  DUAL view vertical vial for front measurements. Eliminates parallax error.
- · MAGNIFIED horizontal vial for the CLEAREST view of the bubble.







#

(o)

t



- · Machined base to ensure constant accuracy.
- · Accuracy: 0,5 mm/m.
- · Two bubbles for checking horizontal and vertical.
- · DUAL view vertical vial for front measurements. Eliminates parallax error.

	REF		
RUBILEVEL ALUCAST 20" (50 CM.)	76937	8	1920
RUBILEVEL ALUCAST 24" (60 CM.)	76938	8	1600
RUBILEVEL ALUCAST 32" (80 CM.)	76939	8	1120



- · Includes two graduated tanks and 20 metres of hose.
- · With caps to maintain the hose correctly filled & ready for the next use.

	REF	
WATER LEVEL	70965	1

# **MEASURING TAPES**

 Homologated precision measuring tapes. Two models available.

### **RUBIFLEX Measuring** tapes





- · Ergonomic chassis made from plastic and rubber.
- · Approved precision measuring tapes: Class II
- · Magnetic tape stopper. (only available in mm).

	REF	
RUBIFLEX MEASURING TAPE 197" X 3/4" (5M X 19MM)	75901	12
RUBIFLEX MEASURING TAPE 315" X 1" (8M X 25MM)	75902	12

### **IRONBLADE** measuring tapes





- · Metal case with rubber coating to improve grip.
- · Approved precision measuring tapes: Class II
- · Automatic tape lock. (only available in mm).

	REF	
IRONBLADE MEASURING TAPE 197" X 3/4" (5M X 19MM)	75904	12
IRONBLADE MEASURING TAPE 197" X 3/4" (5M X 25MM.) DOUBLE MARKING	75909	12
IRONBLADE MEASURING TAPE 315" X 3/4" (8M X 25MM)	75905	12





XX



(o)

ġ

**SQUARES** 






### Squares





- · Length of line:16,4 ft.(5 m).
- · Includes wooden dolly.
- · Supplied in blister.

	REF		Ħ
PLUMB BOB 21.2 OZ. (600 GR.)	70964	6	480



- $\cdot$  Square 1 5/8" x 13/16" ( 40x20mm) with high dimensional stability.
- · With bichromated treatment.

	REF	
SQUARE- 24" (60 CM.)	60993	1
SQUARE- 32" (80 CM.)	60994	1

Tile spacers 1/32" [ 1mm]







# TILE SPACERS & WEDGES

 Tile Spacers, "T" Spacers and wedges for the correct placement of tiles. Quality base material.



· Quality base material, without impurities or imperfections.

	REF		Œ
TILE SPACERS 1/32" (1 MM.) - (B-300 U.)	02911	10	1200
TILE SPACERS 1/32" (1 MM.) - (B-1000 U.)	02030	1	540

- · For wall & floor tiles with minimum joint.
- · Quality base material, without impurities or imperfections.

	REF		Ħ
TILE SPACERS 1/16" (1.5 MM.) - (B-300 U.)	02912	10	960
TILE SPACERS 1/16" (1.5 MM.) - (B-1.000 U.)	02031	1	432



XX



### Long Tile Spacers 3/32" < [2 mm L]



### Tile Spacers 1/8" (3mm)





- · For wall & floor tiles with minimum joint.
- · Quality base material, without impurities or imperfections.

	REF		Ħ
TILE SPACERS 3/32" (2 MM.) - (B-300 U.)	02901	10	1680
TILE SPACERS 3/32" (2 MM.) - (B-1.000 U.)	02000	1	768

- · For large ceramic format and rectified.
- · Quality base material, without impurities or imperfections.

	REF		Ø
LONG TILE SPACERS 3/32" (2 MM.)-L - (B-300 U.)	02952	10	960
LONG TILE SPACERS 3/32" (2 MM.) -L -(B-1000 U.)	02972	1	378



- · For floor tiles with thin joint.
- · Quality base material, without impurities or imperfections.

	REF		
TILE SPACERS 1/8" (3 MM.) -(B-200 U.)	02902	10	1200
TILE SPACERS 1/8" (3 MM.) -(B-1.000 U.)	02001	1	324
TILE SPACERS 1/8" (3 MM.) -(C-15000 U.) BIG BOX	02931	1	

### Long Tile Spacers 1/8" [3mm L] "Reinforced"





- · For large ceramic format and rectified.
- · Quality base material , free from impurities and imperfections.
- · Redesigned internal geometry. High flexural strength and crushing.
- · Ideal for large format tiles in walls.

	REF	
LONG TILE SPACERS 1/8" (3 MM.)-L -(B-200 U.)	02953	10
LONG TILE SPACERS 1/8" (3 MM.)-L -(B-1000 U.)	02973	1

### Tile Spacer 5/32" (4mm) " Reinforced "



- · For floor tiles.
- · Quality base material , free from impurities and imperfections.
- · Redesigned internal geometry. High flexural strength and crushing.
- · Ideal for large formats.

	REF		Æ
TILE SPACERS 5/32" (4 MM.) -(B-200 U.)	02954	10	960
TILE SPACERS 5/32" (4 MM.) -(B-1000 U.)	02974	1	216

### Tile Spacers 3/16" (5mm)



- · For floor tiles.
- · Quality base material, without impurities or imperfections.
- · Hollow structure with internal reinforcements. Supports the tensions and allows to leave into the joint and to grout

	REF		簱
TILE SPACERS 3/16" (5 MM.) -(B-100 U.)	02903	10	960
TILE SPACERS 3/16" (5 MM.)-(B-1.000 U.)	02002	1	144





(o)

##





























# Tile Spacers 13/32" [10mm]







0

- · Quality base material, without impurities or imperfections.
- Hollow structure with internal reinforcements. Supports the tensions and allows to leave into the joint and to grout over.

	REF		
TILE SPACERS 1/4" (6 MM.) - (B-100 U.)	02036	10	540



- · For floor tiles.
- · Quality base material, without impurities or imperfections.
- Hollow structure with internal reinforcements. Supports the tensions and allows to leave into the joint and to grout over.

	REF		
TILE SPACERS 9/32" (7 MM.) -(B-100 U.)	02904	10	540



- · For inductrial or rustic tiles.
- · Quality base material, without impurities or imperfections.
- Hollow structure with internal reinforcements. Supports the tensions and allows to leave into the joint and to grout over.

	REF		Ħ
TILE SPACERS 13/32" (10 MM.) -(B-50 U.)	02905	10	540

T-spacers 1/32" (1mm)



T-spacers 1/16" [1.5mm]









- · Ideal for "Brick Bond" and perimeter joints.
- · Quality base material without impurities or imperfections.

	REF		
T-SPACERS 1/32" (1MM) (B-300 UN.)	02859	10	
T-SPACERS 1/32" (1MM) (B-1000 UN.)	02862	1	720



- · Ideal for "Brick Bond" and perimeter joints.
- · Quality base material without impurities or imperfections.

quanty base material manage impartates o	pe	
	REF	
T-SPACERS 1/16" (1.5MM) (B-300 UN.)	02860	10



- · Ideal for "Brick Bond" and perimeter joints.
- · Quality base material without impurities or imperfections.

	REF	Ø	Œ
	KEF		-
T-SPACERS 3/32" (2MM) (B-300 UN.)	02861	10	
T-SPACERS 3/32" (2MM) (B-1000 UN.)	02864	1	540





- · Ideal for "brick style" tiling and perimeters.
- Quality base material, without impurities or imperfections.

	REF		Ħ
T-SPACERS 1/8" (3 MM.) -(B-200 U.)	02923	10	1680
T-SPACERS 1/8" (3 MM.) -(B-1000 U.)	02063	1	



- · Ideal for "brick style" tiling and perimeters.
- $\cdot$  Quality base material, without impurities or imperfections.
- · Hollow structure with internal reinforcements. Supports the tensions and allows to leave into the joint and to grout over.

	REF		
T-SPACERS 3/16" (5 MM.) -(B-100 U.)	02924	10	2040



- · Ideal for "brick style" tiling and perimeters.
- · Quality base material, without impurities or imperfections.
- · Hollow structure with internal reinforcements. Supports the tensions and allows to leave into the joint and to grout over.

	REF		
T-SPACERS 13/32" (10 MM.) -(B-50 U.)	02926	10	720

### Wedges









- · Wedges for tiling.
- · Quality base material, without impurities or imperfections.

	REF		
WEDGES 3/16" (5MM.)- ( B-250 U.)	02396	10	2400
WEDGES 3/16" (5 MM.)-(B-500 U.)	02950	10	1500
WEDGES 5/16" (7.5MM.)- ( B-250 U.)	02397	10	1800
WEDGES 5/16" (7.5 MM.)- (B-500 U.)	02951	10	960



· Orders by boxes only. Contains bags.

	REF	<u> </u>	×/ 靈	
TILE SPACERS 1/32" (1 MM.) - (42 X 300 PC.) DISPLAY BOX	02123	42	300	32
TILE SPACERS 1/16" (1.5 MM.) - (36 X 300 PC.) DISPLAY BOX	02124	36	300	32
TILE SPACERS 3/32" (2 MM.) - (48 X 300 PC.) DISPLAY BOX	02125	48	300	32
TILE SPACERS 1/8" (3 MM.) - (42 X 200 PC.) DISPLAY BOX	02127	42	200	32
TILE SPACERS 3/16" (5 MM.) - (36 X 100 PC.) DISPLAY BOX	02130	36	100	32
TILE SPACERS 9/32" (7 MM.) - (16 X 100 PC.) DISPLAY BOX	02132	16	100	30
TILE SPACERS 13/32" (10 MM.) - (18 X 50 PC.) DISPLAY BOX	02135	18	50	32
WEDGES - 3/16" (5 MM.) - (48 X 500 PC.) DISPLAY BOX	02279	48	500	30





























# "TILE SPACERS" AND "T-SPACERS" NEEDED BY M<sup>2</sup> (SQ. FT.) ACCORDING TO TILE SIZE.

		SQUARE FORMATS											
	cm	10 × 10	15 x 15	20 x 20	30 x 30	33 x 33	40 x 40	45 x 45	50 x 50	60 x 60	75 x 75	80 x 80	90 x 90
	inch	4" x 4"	6" x 6"	8" x 8"	12" × 12"	13" x 13"	16" x 16"	18" x 18"	20" x 20"	24" x 24"	30" x 30"	31" x 31"	35" x 35"
X	x m <sup>2</sup> / x10 sq.ft.	100	49	25	16	13	9	9	4	4	2	2	2
一	x m <sup>2</sup> / x10 sq.ft.	200	91	50	25	21	15	13	8	6	4	4	4


			RECTANGULAR FORMATS												
	cm	15 x 60	15 x 90	15 x 120	20 x 40	20 x 60	20 x 80	20 x 100	25 x 100	30 x 60	30 x 90	30 x 120	40 x 80	40 x 120	45 x 90
	inch	6" x 24"	6" x 35"	6" x 47"	8" x 16"	8" x 24"	8" x 31"	8" x 40"	10" x 40"	12" x 24"	12" x 35"	12" x 48"	16" x 31"	16" x 48"	18" x 35"
X	x m <sup>2</sup> / x10 sq.ft.	16	10	8	18	12	9	7	6	8	5	4	4	3	3
<b>T</b>	x m <sup>2</sup> / x10 sq.ft.	26	17	13	29	19	14	12	9	16	9	6	7	5	6

		LARGE SPECIAL FORMATS									
	cm	100 x 150	100 x 300	120 x 120	120 x 360	150 x 150	150 x 300				
	inch	40" x 59"	40" x 118"	48" x 48"	48" x 142"	59" x 59"	59" x 118"				
X	x pz.	2	2	2	2	2	2				
$\top$	x pz.	4	4	4	4	4	4				



(o)

### **LEVELLING SYSTEM: CONSUMPTION**







 $(\circ)$ 

#











































# TILE LEVEL: LEVELLING SYSTEM

 System to facilitate the laying of large format tiles, avoid lippage and improving finishing.



- $\cdot$  For tile formats from 30x30 cm (12"x12") or bigger. Always with back buttering.
- · Allows fixing pieces of granite and marble avoiding rectification work.
- · Eliminates lippage during setting of the adhesive.
- · Improves resulting surface flatness.
- · Reduces installation time and improves profitability.
- · Caps can be reused up to 25 times.
- · Usable floor and wall (horizontal and vertical tile fixing).
- $\cdot$  For pieces with thickness from 1/8" (3mm) to 3/4" (20mm).
- · For minimum joint of 1/32" (0,75mm).







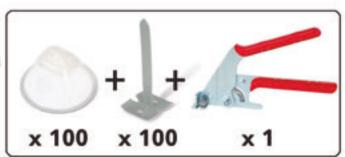




##

(o)





- $\cdot$  The set consists of pliers, 100 strips and 100 reusable caps.
- · Packaged in a handy bucket.

	REF		
TILE LEVEL SET	02992	10	60

### Tile level caps













- $\cdot$  For tiles between 1/8" and 13/16" (3mm and 20mm).
- · Thick with a grout joint of at least 1/32" (0,75mm).

	REF		
TILE LEVEL STRIPS (C-100 U.)	02981	1	
TILE LEVEL STRIPS (B-200 U.)	02948	12	96
TILE LEVEL STRIPS (B-400 U.)	02949	6	48



	REF	
TILE LEVEL PLIERS	02982	1









	REF		Œ
TILE LEVEL CAPS (C-100 U.)	02980	1	
TILE LEVEL CAPS (B-400 U.)	02947	8	64









XX





























# **TILE LEVEL** QUICK: LEVELLING **SYSTEM**

 System to facilitate the laying of large format tiles, avoid lippage and improving finishing.



- · Avoid lippage during the fixing of ceramic tiles in both floor and wall tiles.
- $\cdot$  For tile formats from 30x30 cm (12"x12") or bigger. Always with back buttering.
- · Guarantee fl atness and regularity of the fixing surface.
- · Intuitive and easy to use. Results less sensitive to the user's skill.
- · Impact removal system. Always in the direction of the grout.
- · Compatible with tiles between 3 and 16mm thickness.
- · Strip made in technical polymer. System sensitive to humidity.
- · Lightweight pliers with bimaterial handle softgrip.
- · Quick and comfortable.
- Pliers with 4 work positions. Fast thickness adjust to each tile.





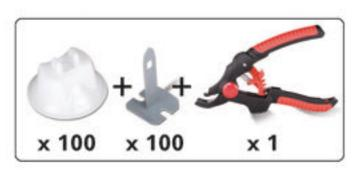














	REF		Œ
KITTILE LEVEL QUICK	02941	1	80



- · Made of technical polymer non-hygroscopic.
- · Doesn't need soaking before use.
- $\cdot$  The strip thickness guarantees minimum grout of 1 mm.
- · Ensures continuous tension between strips and capsgrrove.
- · Grooved bases to improve the wetting of ceramic tile.

arouted pages to improve the wetting or ceraime the							
	REF		Œ				
TILE LEVEL (B-100 U.) STRIP	02893	6	180				
TILE LEVEL (B-200 U.) STRIP	02894	12	180				
TILE LEVEL (B-400 U.) STRIP	02895	6	48				

### Tile level quick caps







### Tile level quick heavy duty pliers





· Reusable caps. Made of POM. Its design ensures even distribution of the contact pressure.

	REF		
TILE LEVEL CAPS (B-100 U.)	02890	10	
TILE LEVEL CAPS (B-200 U.)	02891	15	180
TILE LEVEL CAPS (B-400 U.)	02892	8	64





· Ergonomic design with bimaterial handle. Made of very light and resistant materials. Tighten regulation system depending on the thickness of the ceramic tile.

	REF	
TILE LEVEL QUICK PLIERS	02989	1





- · Made of zinc-plated carbon steel.
- · Ergonomic bi-material handle (plastic and rubber).
- · Height adjustment with regulation screw (no tools required).

	REF	
TILE LEVEL QUICK HEAVY DUTY NIPPER	03900	1





##

(o)

t





































# **DELTA LEVEL SYSTEM: LEVELLING SYSTEM**

 System to facilitate the laying of large format tiles, avoid lippage and improving finishing.



- · Avoids lippage during tile laying in both floor and walls.
- $\cdot$  For tile formats from 30x30 cm (12"x12") or bigger. Always with back buttering.
- · EASY and INTUITIVE use.
- $\cdot$  Impact removal system. ALWAYS in the direction of the grout.
- · Guarantee flatness and regularity of the laying surface.
- · Reusable wedges.
- $\cdot$  STURDY pliers with pressure adjustment according to the tile thickness.













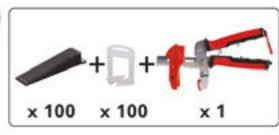




- · Different models available:
- $\cdot$  Strip 1 mm / 1,5 mm and 2 mm. For tiles from 3 to 12 mm.
- · Strip 1.5 mm and 2 mm. for tiles from 11 to 20 mm.
- · 3 mm strip for tiles from 6 to 15 mm.

		- The	A Comment
	REF		
STRIP 3-12MM 0,5MM DELTA LEVEL	03929	22	352
SYSTEM (B-100 UN)	U3727	22	332
STRIP 3-12MM 0,5MM DELTA LEVEL	03930	21	168
SYSTEM (B-200 UN)	03730	21	100
STRIP 3-12MM 0,5MM DELTA LEVEL	07071	17	107
SYSTEM (B-400 UN)	03931	13	104
STRIP 3-12MM 0,5MM DELTA LEVEL	07073		1/
SYSTEM (B-2400 UN)	03932	1	16
STRIP 3-12MM 1MM DELTA LEVEL SYSTEM	02050	22	750
(B-100 UN)	02850	22	352
STRIP 3-12MM 1MM DELTA LEVEL SYSTEM	02054	24	440
(B-200 UN)	02851	21	168
STRIP 3-12MM 1MM DELTA LEVEL SYSTEM	02070		101
(B-400 UN)	02839	13	104
STRIP 3-12MM 1MM DELTA LEVEL SYSTEM			
(B-2400 UN)	02870	1	16
STRIP 3-12MM 1,5MM DELTA LEVEL			<del></del>
SYSTEM (B-100 UN)	02840	22	352
STRIP 3-12MM 1,5MM DELTA LEVEL			<del></del>
SYSTEM (B-200 UN)	02841	21	168
STRIP 3-12MM 1,5MM DELTA LEVEL			
SYSTEM (B-400 UN)	02842	13	104
STRIP 3-12MM 1,5MM DELTA LEVEL			
SYSTEM (B-2400 UN)	02855	1	16
STRIP 3-12MM 2MM DELTA LEVEL SYSTEM			
(B-100 UN)	02852	22	352
STRIP 3-12MM 2MM DELTA LEVEL SYSTEM			
(B-200 UN)	02853	24	192
STRIP 3-12MM 2MM DELTA LEVEL SYSTEM			
(B-400 UN)	02854	13	104
STRIP 3-12MM 2MM DELTA LEVEL SYSTEM			
(B-2400 UN)	02856	1	16
STRIP 6-15MM 3MM DELTA LEVEL SYSTEM			<del></del>
(B-100 UN)	02866	20	320
STRIP 6-15MM 3MM DELTA LEVEL SYSTEM			<del></del>
(B-200 UN)	02867	21	168
STRIP 6-15MM 3MM DELTA LEVEL SYSTEM			
(B-400 UN)	02868	11	88
STRIP 6-15MM 3MM DELTA LEVEL SYSTEM			
(B-2400 UN)	02869	1	16
STRIP 11-20MM 1,5MM DELTA LEVEL			<del></del>
SYSTEM (B-100 UN)	02846	20	320
STRIP 11-20MM 2MM DELTA LEVEL	02858	20	320
SYSTEM (B-100 UN)			





- $\cdot$  The kit consists of 1 pliers, 100 strips and 100 reusable wedges.
- · Packaged in a handy bucket.

	REF		
KIT DELTA LEVEL SYSTEM 1MM (3-12MM)	03913	1	80
KIT DELTA LEVEL SYSTEM 1,5MM (3-12MM)	03914	1	80
KIT DELTA LEVEL SYSTEM 2MM (3-12MM)	03915	1	80

### **Delta Level System Wedge**













- · Made in PP.
- · Reusable.

REF		
02843	12	192
02844	13	104
02845	6	48
02857	1	16
	02843 02844 02845	02843 12 02844 13 02845 6

- · FAST-FIX regulation system. Without screws, faster and intuitive.
- · Made of steel with bi-material soft-grip handles for greater ergonomics.
- · Protective cover on the pressure cam to avoid damaging the tile.

REF	
07001	
03901	0
	<b>REF</b> 03901







XX

##

(o)





















 System to facilitate the laying of large format tiles, avoid lippage and improving finishing.













- · A tool is not required for their installation.
- · EASY, QUICK and INTUITIVE to USE. Results less dependent on the skill and experience of the user.
- · LARGE and ERGONOMIC Cap. Does not injure fingers when tightening.
- · GUARANTEES the flatness and uniformity of the installation surface.
- · System removal by IMPACT (kick or mallet). ALWAYS in the direction of the grout joint.
- · Reusable caps.
- · The base of the clip ensures continuous tension between the clip and the cap.
- · The lateral grooves at the base of the clip FACILITATE the spread of the adhesive, thus improving the adhesion of the tile.
- · Tightening adjustment system depending on the thickness of the ceramic tile.
- · Recommended for tiles with thicknesses from 3 to 18 mm.











- · Flat base clips of 1, 1.5, 2 and 3 mm.
- · Visual thickness identification by colour.

· Visual tilickiless luelitilication by	coloul.		_
	REF		$\square$
CYCLONE L.S. 1 MM FLAT BASE (B-100)	35937	36	-
CYCLONE L.S. 1 MM FLAT BASE (B-300)	35938	12	-
CYCLONE L.S. 1 MM FLAT BASE (B-2400)	35939	1	-
CYCLONE L.S. 1,5 MM FLAT BASE (B-100)	35940	36	-
CYCLONE L.S. 1,5 MM FLAT BASE (B-300)	35941	12	-
CYCLONE L.S. 1,5 MM FLAT BASE (B-2400)	35942	1	-
CYCLONE L.S. 2 MM FLAT BASE (B-100)	35943	36	-
CYCLONE L.S. 2 MM FLAT BASE (B-300)	35944	12	-
CYCLONE L.S. 2 MM FLAT BASE (C-2400)	35945	1	-
CYCLONE L.S. 3 MM FLAT BASE (B-100)	35946	36	-
CYCLONE L.S. 3 MM FLAT BASE (B-300)	35947	12	-
CYCLONE L.S. 3 MM FLAT BASE (C-2400)	35948	1	-

- · Available in various models:
- · Cross base clips of 1.5 and 3 mm.
- · Visual thickness identification by colour.

	REF		
CYCLONE L.S. 1,5 MM CROSS BASE (B-100)	35952	36	-
CYCLONE L.S. 1,5 MM CROSS BASE (B-300)	35953	12	-
CYCLONE L.S. 1,5 MM CROSS BASE (B-2400)	35954	1	-
CYCLONE L.S. 3 MM CROSS BASE (B-100)	35955	36	-
CYCLONE L.S. 3 MM CROSS BASE (B-300)	35956	12	-
CYCLONE L.S. 3 MM CROSS BASE (B-2400)	35957	1	-



- · The kit consists of 300 clips and 100 reusable caps.
- · Packaged in a practical bucket.

	REF		
KIT CYCLONE 1,5 MM	35964	3	-
KIT CYCLONE 3 MM	35965	3	-

### **Cyclone Caps**









- · Special 6 mm external thread.
- · Eccentric detail for better force concentration.
- · Crowned area for better grip.
- · Dimensions: 59x59x38 mm
- · Supplied in reusable container.

	REF		Ø
CYCLONE CAPS (B-100)	35949	5	-
CYCLONE CAPS (B-300)	35950	4	-
CYCLONE CAPS (B-1200)	35951	1	-































# RUBBER & PLASTIC PRODUCTS FOR CONSTRUCTION

Rubble chutes
Rubber products for construction
Plastic products for construction





































# RUBBER **RUBBLE CHUTES** "RUBCHUTE"

- · Rubber rubble chutes are without doubt the most economical and safest way to move rubble and other site waste from higher storeys to containers at street level. Their resistance and ease of use mean that they can be utilized to great effect in any building work over several storeys. Rubble chutes made of rubber are particularly recommendable for urban surroundings, because of their capacity for noise absorption and dust reduction and containment.
- Optimal performance at low temperatures: highly resistant to -60° C.
- · Excellent impact resistance.
- · Restricts the falling speed of rubble.
- · Reduced dust and noise.
- · Made with recycled materials.
- · Very hard and robust components, equipped with extra-reinforced 7mm thick chains. DIN 763 standard.
- · Ribbed interior protects against wear and
- · Built-in nylon reinforcement. Greater hardness and durability.
- Easy Use. Fast and easy assembly. Equipped with quick-clip system.
- · Stackable; saving space in storage and transit.
- · Wide range of accessories.

### Rubber rubble chute with top metal hopper "Rubchute"





· First segment of chute, with metal top hopper. Designed for loading waste from a wheelbarrow or shovel.



	REF		$\Box$	□:	₽	中	Å		Æ
RUBBER RUBBLE CHUTE WITH TOP	88811	20 1/16"	14 15/16"	59"	55 1/8"	3/8"	53.95 Lb	1	/1
METAL HOPPER		510 mm	380 mm	150 cm	140 cm	10 mm	24.47 kg	1	4

### Rubber rubble chute standard section "Rubchute"





· Attaches to sections with top and side hoppers and to all other chute accessories.















	REF		□:	₽	t	Å		
RUBBER RUBBLE CHUTE	00017	20 1/16" 14 15/16	" 43 5/16"	39"	3/8"	32.78 Lb	1	70
STANDARD SECTION	88814	510 mm 380 mr	n 110 cm	100 cm	10 mm	14.87 kg	1	20



### Rubber rubble chute side-entry section "Rubchute"



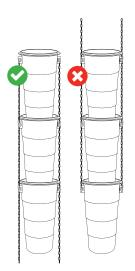


· Rubble chute with side hopper allows for unloading rubble at an intermediate section of the chute Specially adapted for unloading rubble from windows and balconies.



	REF		$\Box$		₽.	世	Å		
RUBBER RUBBLE CHUTE SIDE-	88813	20 1/16"	14 15/16"	43 5/16"	39"	3/8"	42.79 Lb	1	
ENTRY SECTION	00013	510 mm	380 mm	110 cm	100 cm	10 mm	19.41 kg	1	0

### Essential rules to follow for assembly



The chute chains should always be hanging down, never upwards.

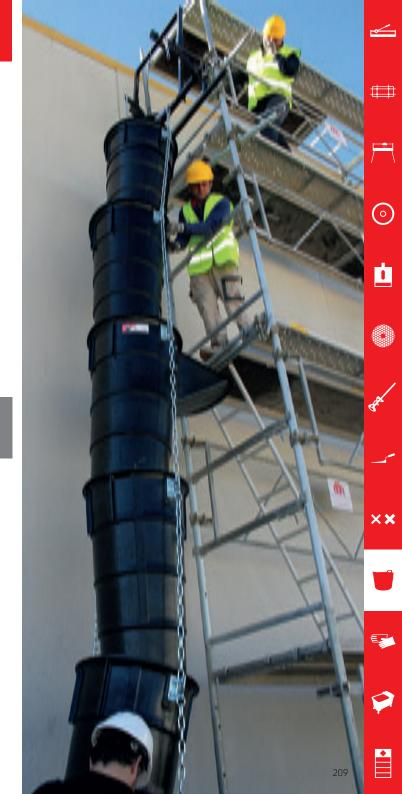


The chute column should hang free, with no bends and held only by the upper part.



You can request sets of chains with carabiners for the first chute. \* Safety Catch

✓ Recommended one support every 15 metres of chute column.































# REINFORCED **PLASTIC RUBBLE CHUTES** "LIGHTCHUTE"

- · Plastic rubble chutes are a safe and economical way to move rubble and other site waste from high storeys to containers at street level. Their ease of use means that they can be utilized to great effect in any building work over several storeys. Rubble chutes are especially recommendable in urban
- · Ribbed interior protects against wear and tear. Greater durability.
- · Fast and easy assembly. Equipped with guick-
- · Stackable; saving space in storage and
- · Wide range of accessories.

### Top Plastic rubble chute "lightchute"





- · For loading waste on LIGHTCHUTE chutes.
- · Also compatible as top Hopper or an intermediate loading point.
- EXCELLENT resistance to impact by deformation.
- · Higher DURABILITY.
- $\cdot$  6 mm THICK walls with ribbed interior that PROTECTS against wear and tear.
- Equipped with 6 mm thick chains, according to DIN 763 norm.
- · Locking chain of 3 mm for intermediate chutes.
- · FAST and EASY assembly. Equipped with quick-clip system.
- · Stackable for SAVING space.













	REF		$\Box$		₽	中	Å		Ħ
TOP PLASTIC RUBBLE CHUTE	88765	19 1/8"	17 11/16"	21 1/4"	20"	1/4"	12.6 Lb	1	28
"LIGHTCHUTE"	00/03	485 mm	450 mm	54 cm	50 cm	6 mm	5.7 kg	1	

### Plastic rubble chute standard section "Lightchute"





· Attaches to sections with top and side hoppers and all other chute accessories.





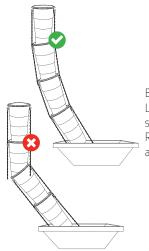




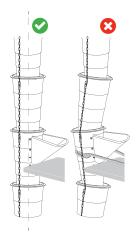




### Follow the instructions








SIDE HOPPER DO NOT force onto the wall, making the column unbalanced. DO keep the column upright



TOP HOPPER DO NOT start the column with a side hopper piece. Unsecured, loose or unscrewed hopper section







 $\odot$ 

# ACCESSORIES FOR RUBBLE CHUTES

- Wide range of accessories for rubber and plastic rubble chutes.
- They provide a faster, safer and more comfortable way of fixing the chute to a building or scaffolding.



- · To avoid dust leaks between sections of chutes.
- Suitable for all RUBI-KANGURO chutes range: Rubchute, Rubitech and Lightchute.
- · Optimal perfomance at low temperatures: Highly resistance to -60°C.
- · Built-in Nylon reinforcement for a greater hardness and durability.
- Excellent resistance to impact by deformation. Higher durability.
- Fast and easy assembly. Placed on the top of the chute as a cover, it gets fixed by the upper chute pressure.
- · Stackable for saving space.
- · 100% recyclable.

	REF	
DUST REDUCER	88715	1

### Balance beam column hook





· This accessory is compatible with the winch to balance the chute fastening.

	REF	合	
BALANCE BEAM COLUMN HOOK	88514	1	5

### Rubble chute support bracket for buildings





- · Mounting bracket for the top of the chute column.
- · Reinforced. Holds the weight of the chutes that hang from it.
- Easily attachable to any structural element of the building (floor frame, window, balcony, etc.) thanks to its two fixing positions.
- · Includes two clamps for ideal fastening.
- For greater safety and security we recommend installing this piece at intermediate sections of the chute column. Specifically, one piece every 15 metres of chute.

	REF		
RUBBLE CHUTE SUPPORT BRACKET FOR BUILDINGS	88515	1	5
GALVANIZED RUBBLE CHUTE SUPPORT BRACKET FOR BUILDINGS	88522	1	5

XX

### **Chute extension arms**



### **Chute control ring**



### **Chute scaffold fastening** system





##

(o)

t

XX



· Chute extension arms (2un)

	REF		Œ
CHUTE EXTENSION ARMS (2UN)	88513	1	2



- · This accessory fixes to the last section of the chute.
- · It allows the last section of the chute to be easily manoeuvred into the desired position.

	REF	
CHUTE CONTROL RING	88516	1



- · Mounting bracket to fix top of chute to scaffold.
- · Reinforced. Holds the weight of the chutes that hang from it.
- · Easily fixes to the scaffold.
- · For greater safety and security we recommend installing this piece at intermediate sections of the chute column. Specifically, one piece every 15 metres of chute.

	REF		Ħ
CHUTE SCAFFOLD FASTENING SYSTEM	88517	1	5
GALVANIZED CHUTE SCAFFOLD FASTENING SYSTEM	88523	1	5

### Rubble chute chain set













- · Set of chains for rubble chute (2un).
- · Extra-reinforced. 7mm thickness. DIN 763 standard.

	REF	
RUBBLE CHUTE CHAIN SET (2UN)	88519	1



- · Attaches to the chute support brackets for buildings and scaffold.
- · Manual winch with 15 metres of cable, equivalent to the length of 12 chutes.
- · Ideal for building renovation works where a tower crane is not available.

	REF	
BRACKET & WINCH FOR CHUTE	88520	1



- · Metal top hopper for loading into rubber chute
- · It transforms a straight section into the top segment.

	REF	
CHUTE TOP METAL HOPPER (ONLY RUBBER CH.)	88511	1



























# "ESPUERTA" RUBBER **BASKETS**

- · High-resistance rubber baskets, highly versatile and useful for construction **professionals.** Available in various sizes with are ideal for mixing cement and mortar, carrying building materials, disposing of waste and transporting tools. The "Espuerta" range of baskets are especially designed to combine resistance and flexibility, in order to allow the basket to be carried in one hand.
- · The common characteristics of all the
- "Espuerta" model baskets are:
- · Highly versatile product for construction professionals. Ideal for mixing cement and mortar, carrying materials, waste disposal, transporting tools, etc.
- Optimal performance at low temperatures: highly resistant to -60° C.
- Excellent resistance to impact by deformation. Greater durability.
- Made with recycled materials. 100%
- · Very hard and robust components.
- · Stackable. Saving space in storage and transit.
- · Easy to clean.

### Rubber basket Espuerta Nº 2 [11 I.]

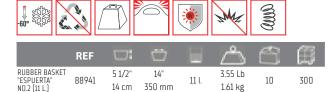


### Rubber basket Espuerta No. 2.5 [20 I.]





- · Flexible. Ideal to carry with one hand.
- · Polyamide reinforced with nylon fabric to increase tensile strength. At 30° C the tensile strength is 90 MPa, and elongation 45%.
- · Very thick handles. Increased resistance.
- · Rounded geometry handles. More comfort.





- · Flexible. Perfect for carrying with one hand.
- · Reinforced with polyamide nylon weave to increase the tensile strength. At 30° C the critical load is 90 MPa, and elongation at break is 45%.
- · Very thick handles. Greater resistance.
- · Handles with a rounded shape. Greater comfort.



	REF				$\triangle$		Ħ
RUBBER BASKET "ESPUERTA" NO.	88922	6 11/16"	16"	20.1	6.2 Lb	10	חחכ
2.5 (20 L.)	00722	17 cm	400 mm	20 I. 0 mm		10	200

### Rubber basket Espuerta No. 99 (33 I.)





- · Flexible. Perfect for carrying with one hand.
- · Ideal for mixing cements and mortars with portable electrical mixers.
- · Reinforced with polyamide nylon weave to increase the tensile strength. At 30° C the critical load is 90 MPa, and elongation at break is 45%.
- · Very thick handles. Greater resistance.
- · Handles with a rounded shape. Greater comfort.



	REF	□:			Å		
RUBBER BASKET	88804	13 3/8"	16"	77.1	5.18 Lb	10	120
"ESPUERTA" NO. 99 (33 L.)	88804	34 cm	400 mm	33 I.	2.35 kg	10	120





Rubber basket "espuerta" <a href="https://no.104">no.104</a> (85 I.)





- · 4 handles. Ideal to be carried between 2 people or by mechanical lifting equipment.
- Reinforced with polyamide nylon weave to increase the tensile strength. At 30° C the critical load is 90 MPa, and elongation at break is 45%.
- · Very thick handles. Greater resistance.
- · Handles with a rounded shape. Greater comfort.



	REF	□:			Å		Ħ
RUBBER BASKET "ESPUERTA" 4 HDL NO. 5 (37 L.)	88924	12 3/16" 31 cm	18 1/2" 470 mm	37 I.	9.5 Lb 4.3 kg	10	150



Rubber basket "espuerta" no. 103 (60 l.)





- · Polyamide reinforced with nylon to increase tensile strength. At 30°C the tensile strength is 90 MPa, and elongation 45%.
- · Handles very thick. Increased resistance.



	REF	□:			$\triangle$		
RUBBER BASKET "ESPUERTA" NO. 103 (60 L.)	88927	17 5/16" 44 cm	21 5/8" 550 mm	60 I.	11.9 Lb 5.40 kg	5	150

- · 4 handles. Ideal for carrying between 2 people.
- $\cdot$  Reinforced with polyamide nylon weave to increase the tensile strength. At 30° C the critical load is 90 MPa, and elongation at break is 45%.
- · Very thick handles. Greater resistance.



	REF	$\Box$ :			$\triangle$		$\square$
RUBBER BASKET "ESPUERTA" 4 HDL NO. 104 (85 L.)	88928	16" 40 cm	22 13/16" 580 mm	85 I.	15.7 Lb 7.1 kg	5	100



















































## "SPART" RUBBER **BASKETS**

- · Rubber baskets with two handles for great comfort and strength. Available in capacities of 9, 12 and 17 litres, with an asymmetrical shape that enables user to carry more tools. These baskets are suitable for mixing cement and mortar, for loading material, waste features of the model baskets "Spart" are:
- · Versatile for various building products. Ideal for mixing cement and mortar, loading material, waste disposal, transportation, tools, etc.
- Optimal behaviour at low temperatures: unchanged until -60 C.
- · Excellent impact resistance. Durability.
- Made from recycled materials. 100% recyclable.
- · Components of high hardness and strength.
- · Stackable. Space saving storage and transport.





Rubber basket Spart №. 00 (9 I.)

- · Flexible. Ideal to carry with one hand.
- · Very thick handles. Increased resistance.
- · Rounded geometry handles. Comfort.















	REF		□:		Å		Ħ
RUBBER BASKET	88937	13 3/8"	6"	9 I.	3.31 Lb	10	200
"SPART" NO. 00 (9 L.)		340 mm	16 cm	, 1,	1.50 kg	10	

### Rubber basket Spart Nº. 000 (12 I.)





- · Very thick handles. Increased resistance.
- · Rounded handles geometry. Comfort.
- · Flexible.











	REF	Ö	□:	H	A	4	Æ
				_			(September 1987)
RUBBER BASKET	88938	15 3/8"	7"	12.1	3.86 Lb	10	200
"SPART" NO. 000 (12 L.)		390 mm	18 cm	12 1.	1.75 kg		



# "CARBONERA" RUBBER BASKETS

- Rubber baskets with 2 handles providing great comfort and resistance. Available with capacities of 18, 24 and 30 litres, these baskets are used for different purposes by construction industry professionals in their day-to-day work. Thanks to their highly engineered design and manufacturing, the "Espuerta" model baskets and trugs combine resistance and flexibility and can be carried in one hand.
- The common characteristics of all the "Carbonera" range of baskets and tubs are:
- Highly versatile product for construction professionals. Ideal for mixing cement and mortar, carrying materials, waste disposal, transporting tools, etc.
- $\cdot$  Optimal performance at low temperatures: highly resistant to –60° C.
- Excellent resistance to impact. Greate durability.
- · Made with recycled materials. 100% recyclable.
- · Very hard and robust components.
- Stackable. Saving space in storage and transit.
- Easy to clean.

# Rubber basket "carbonera" no. 0 (18 l.)



# Rubber basket "carbonera" no. 1 (26 l.)





- · Very thick handles. Greater resistance.
- · Handles with a rounded shape. Greater comfort.
- · Flexible.



	REF	□:			Å		
RUBBER BASKET "CARBONERA"	88900	8"	16"	18 I.	5.18 Lb	10	200
NO. 0 (18 L.)	00700	20 cm	400 mm	10 1.	2.35 kg	10	200



- · Very thick handles. Greater resistance.
- · Handles with a rounded shape. Greater comfort.
- · Flexible.



	REF		$\Box$		Å		
RUBBER BASKET "CARBONERA"	88901	8 11/16"	16 1/8"	26 I.	7.61 Lb	10	100
NO. 1 [26 L.]	00701	22 cm	410 mm	20 1.	3.45 kg	10	100

#### Rubber basket "carbonera" no. 2 [30 I.]





- · Very thick handles. Greater resistance.
- $\cdot$  Handles with a rounded shape. Greater comfort.
- Flexible.











	REF	□:			Å		(#
RUBBER BASKET	88902	10 1/4"	17 11/16"	30 I.	8.27 Lb	10	100
"CARBONERA" NO. 2 (30 L.)	00702	26 cm	450 mm	3U I.	3.75 kg	10	100



























































# **OTHER RUBBER BASKETS** "RUBTUB"

- · The higher capacity baskets, models 105 and 106 (with 45 and 80 litres of capacity respectively) are specially designed for mixing large amounts of cement and mortar, both by hand and with an electric mixer These baskets are designed to maintain great structural rigidity and at the same time, superb impact and abrasion resistance. To facilitate use with electric mixers, these basket handles are built into the body of the basket.
- The common characteristics of these baskets
- · Highly versatile product for construction professionals. Ideal for mixing cement and mortar, carrying materials, waste disposal, transporting tools, etc.
- Optimal performance at low temperatures: highly resistant to -60° C.
- Excellent resistance to impact. Greater durability.
- · Made with recycled materials. 100% recyclable.
- · Very hard and robust components.
- · Stackable. Saving space in storage and transit.

## Rubber basket Norteño "Rubtub" [13 I.]



#### Rubber basket Nº. 105 [45 1.]





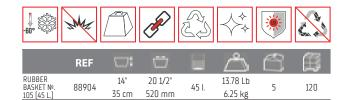
- · Square base and circular mouth
- · Polyamide reinforced with nylon fabric to increase the tensile strength
- Thick walls and mouth. Increased resistance.



	REF		$\Box$ :		Å		
RUBBER BASKET "NORTEÑO"	88907	13 3/8"	7 1/2"	13 I.	6.17 Lb	10	200
NURTENU (13 L.)	88907	340 mm	19 cm	15 1.	2.80 kg	10	200



- · Large capacity. For mixing large amounts of cement or mortar.
- · Reinforced with polyamide nylon weave to increase the tensile
- · Walls are reinforced with ribbing.



#### Rubber basket Nº. 106 [80 I.]





- · Large capacity. For mixing large amounts of cement or mortar.
- · Reinforced with polyamide nylon weave to increase the tensile strength.
- · With reinforced rim for greater resistance.
- · Walls are reinforced with ribbing.

















	REF	<u></u>			Å		Œ
RUBBER BASKET №. 106	88903	15 3/8"	22 13/16"	80 I.	17.2 Lb	Е	EU
(80 L.)	00703	39 cm	580 mm	OU I.	7.8 kg	כ	50



# "GAVETA" RUBBER **DRAWERS**

- · The rubber are designed to be used for tiling work and for jobs with cement or mortar. Their rectangular base, low centre of gravity and high structural rigidity give them great stability, avoiding any spillages. The handles parallel to the ground mean the tray can be easily dragged around whilst in the middle of tiling work. The inner shape is specially designed for use with grout floats, tiling combs and notched trowels.
- The common characteristics of all the trays are:
- Highly versatile product for construction professionals. Ideal for mixing cement and
- Optimal performance at low temperatures: highly resistant to -60° C.
- Greater durability.
- · Made with recycled materials. 100% recyclable.
- · Very hard and robust components.
- · Stackable. Saving space in storage and transit.

### Rubber tray "gaveta" no. 1 (8 I.)



## Rubber tray "gaveta" no. 1'5 [12 l.]







- · Very thick handles. Greater resistance.
- · Handles with a rounded shape. Greater comfort.



	REF	$\Box$ :			Å			
RUBBER TRAY	00071	4 3/4"	13x13"	0.1	4 Lb	10	140	
1 (8 L.)	GAVETA" NO. 88931 (8 L.)		330 x 330 mm	8 I.	2 kg	10	100	



- · Very thick handles. Greater resistance.
- · Handles with a rounded shape. Greater comfort.



	REF				$\triangle$		
RUBBER TRAY "GAVETA" NO.	88932	4 3/4"	14 3/16x15 3/8"	17.1	6.2 Lb	10	160
1'5 (12 L.)	00732	12 cm	360 x 390 mm	12 1.	2.8 kg	10	100

#### Rubber tray "gaveta" no. 2 [14 I.]





- · Very thick handles. Greater resistance.
- · Handles with a rounded shape. Greater comfort.



	REF	□:			Å		
RUBBER TRAY	88929	5 7/8"	16 15/16x15 3/8"	14 I.	7.7 Lb	10	120
"GAVETA" NO. 2 (14 L.)	00727	15 cm	430 x 390 mm	14 1.	3.5 kg	10	120























































## **RUBBER TRAYS** "RUBTRAY"

- · With capacities ranging from 2 to 40 litres, the rigidity and resistance of these rubber trays, means they can be used for various purposes depending on your specific professional requirements. The trays stand out because of their excellent stability, owing to their low centre of gravity once they are filled.
- The common characteristics of all the trays
- Highly versatile product for construction professionals. Ideal for mixing cement and mortar, carrying materials, waste disposal, etc.
- Optimal performance at low temperatures: highly resistant to -60° C.
- · Excellent resistance. Greater durability.
- · Made with recycled materials. 100% recyclable.
- · Very hard and robust components.
- · Stackable. Saving space in storage and transit.

## Rubber tray no. 1 "Rubtray" [2 I.]









· Light pail



	REF	□:			Å	
RUBBER TRAY NO.	88570	2 13/16"	11 1/4x8 7/16"	7.1	1.3 Lb	חר
1 (2 L.)	003/0	7.1 cm	286 x 215 mm	Ζ Ι.	0.6 kg	20



- · Suitable for all types of construction industry professionals.
- · With reinforced rim for greater resistance.
- · Walls and base reinforced with ribbing.



	REF			Ш	Å		Œ
RUBBER TRAY NO.0	88936	4 1/2" 1	5 15/16x12 1/16"	7.1	3.3 Lb	10	חקר
[7].]	00730	11.5 cm	405 x 305 mm	/ I.	1.5 kg	10	2/0

### Rubber tray no. 3 "Rubtray" (28 I.)





- · Suitable for all types of construction industry professionals.
- · With reinforced rim for greater resistance.
- · Walls and base reinforced with ribbing.



	REF	□:			Å		Œ
RUBBER TRAY NO. 3 (28 L.)	88934	6 11/16" 17 cm	24 1/4x18 1/8" 616 x 461 mm	24 I.	9.7 Lb 4.4 kg	10	120



# RUBBER **BUCKETS** "RUBBERBUCK"

- These rubber buckets are ideal for use in construction work thanks to their great **strength and ease of cleaning.** The range that combine features such as spouts, interior scales, handles with excellent load-bearing capacity and, in some models, wooden handles. When they are used occasionally for mixing cement, construction professionals particularly value how easy they are to clean, even when the cement-like material has completely dried. · The common characteristics of all the rubber
- Highly versatile product for construction professionals. Ideal for mixing cement and mortar, carrying materials, waste disposal, etc.
- · Optimal performance at low temperatures: highly resistant to -60° C.
- durability.
- · Made with recycled materials. 100% recyclable.
- · Very hard and robust components.
- · Stackable. Saving space in storage and transit.

buckets are:

#### Rubber bucket with graduation no.4 "Rubberbuck" [10 I.]





- · Embossed scale.
- · With spout to prevent spillages when pouring.
- · With reinforced rim for greater resistance.
- · Highly resistant metal handle.
- · Greater wall thickness (14mm). Greater resistance.
- · Walls are reinforced with ribbing.















曲

 $(\circ)$ 

ġ

XX

	REF				$\triangle$		
RUBBER BUCKET WITH	88912	10 5/8"	11 1/16"	10 I.	4 Lb	10	100
GRADUATION & SPOUT NO.4 (10 L.)	88912	27 cm	280 mm	10 1.	2 kg	10	180

## Rubber bucket with graduation no.50 "Rubberbuck" (10 I.)





· With spout to prevent spillages when pouring.



1.65 kg

25 cm 290 mm

## Rubber bucket with spout Superpro no. 51 "Rubberbuck" (12 I.)





- · With spout to prevent spillages when pouring.
- · With reinforced rim for greater resistance.
- · Highly resistant metal handle.
- · Walls are reinforced with ribbing.



	REF				$\triangle$		Ħ
RUBBER BUCKET WITH SPOUT NO.	88914	11 7/16"	11 1/16"	17.1	4.2 Lb	10	180
51 (12 L.)	00714	29 cm	280 mm	12 1.	1.9 kg	10	100



### Rubber bucket with graduation no.3 "Rubberbuck" [15 I.]





























- · Highly resistant metal handle.
- · Walls are reinforced with ribbing.













	REF	□:		Ш	Å		
RUBBER BUCKET WITH	00011	12"	12"	15.1	5.7 Lb	10	100
GRADUATION NO.3 (15 L.)	88911	30 cm	300 mm	15 I.	2.6 kg	10	180

## Canarian rubber bucket "Rubberbuck" (18 I.)





- · Rounded geometry handles. Comfort.
- · Wall with reinforcing ribs

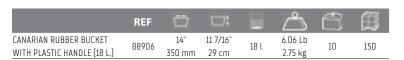














# "ITALIANO" **RUBBER BUCKETS**

- · The "Italian" model rubber buckets are particularly valued for their stability, compact size and ease of transport. In addition, their super-sized upper diameter and limited height make these models very versatile and functional buckets.
- · The common characteristics of the "Italian" model buckets are:
- Optimal performance at low temperatures: highly resistant to -60° C.
- durability.
- · Made with recycled materials. 100% recyclable.
- · Very hard and robust components.
- Stackable. Saving space in storage and transit.

#### "Italiano" Rubber bucket [10 I.]





- · Greater comfort during ransport. Easy waste collection.
- · Heavy duty metal handle.
- · Wall with reinforcing ribs.

"ITALIANO" RUBBER BUCKET



[10 L.]







13"









#### Rubber bucket "italiano" with handle (10 l.)





- · Greater comfort during transport. For easy waste collection.
- · Plastic handle grip. Greater comfort.
- · Highly resistant metal handle.
- · Walls are reinforced with ribbing.













	REF	□:		Н	Å		Œ
RUBBER BUCKET "ITALIANO" WITH HANDLE (10 L.)	88915	6 11/16" 17 cm	13" 330 mm	10 I.	4.2 Lb 1.9 kg	10	200























































# **PLASTIC BUCKETS** "LIGHTBUCK"

- · High quality plastic buckets are an outstanding option due to their competitive **price and light weight**. The range of plastic buckets includes models with capacities of 10, 12. 15 and 22 litres.
- The common characteristics of all the plastic buckets are:
- · Made with high quality polyethylene. Greater
- Suitable for all types of work in the construction industry as well as other industries.
- · Very thick walls for maximum strength and resistance.

## Italiano plastic bucket "Lightbuck" [10 I.]










- · Greater comfort during transport. For easy waste collection.
- · Highly resistant metal handle.
- · Walls are reinforced with ribbing.







- · Greater comfort during transport. For easy waste collection.
- · Fmhossed scale.
- · Highly resistant metal handle.
- · Walls are reinforced with ribbing.



	REF		$\Box$		Å			
PLASTIC BUCKET WITH GRADUATION	88776	0"	0"	17.1	2 Lb	10	480	
[12 L.]	00770	- cm	- mm	12 1.	1 kg	10	480	

### Plastic bucket with graduation & spout "Lightbuck" [15 I.]



- · Greater comfort during transport. For easy waste collection.
- · Embossed scale.
- · With spout to prevent spillages when pouring.
- · With reinforced rim for greater resistance.
- · Highly resistant metal handle.
- · Walls are reinforced with ribbing.



	REF	□:			Å		<b>(</b>
PLASTIC BUCKET WITH GRADUATION	88775	0"	0"	16.1	2.6 Lb	10	740
& SPOUT (15 L.)	00//3	- cm	- mm	10 1.	1.2 kg	10	360

### Plastic bucket model 2 "Lightbuck" (20 I.)





- · Greater comfort during transport. Easy waste collection.
- · Heavy duty metal handle
- · Plastic handle. Comfort.



	REF		$\Box$ :		Å		餫
PLASTIC BUCKET MODEL 2 WITH PLASTIC	88772	14 9/16"	10 5/8"	20.1	2 Lb	10	450
HANDLE (20 L.)	00//2	370 mm	27 cm	20 1.	1 kg	10	430



## **PLASTIC TUBS** "FLEXTUB"

- The high quality plastic tubs are suitable for use in various industries, combine optimal resistance with good flexibility and are very lightweight. Their shape and the design of their handles means that any of the plastic tubs in this range can be carried in one hand with no risk of breakage or fatigue.
- The common characteristics of all the plastic baskets are:
- · Made with high quality polyethylene. Greater
- · Suitable for all types of work in the construction industry as well as other industries.
- · Very thick walls for maximum strength and resistance.

## Plastic tubs №. 1 "Flextub" [25 I.]







#

(o)

XX



· Greater comfort during transport. For easy waste collection.



	REF	□:			Å		
PLASTIC TUB BLACK COLOR №.	88771	12"	14 3/16"	25 I.	1.8 Lb	10	4E0
1 (25 L.)	00//1	30 cm	360 mm	Z ) I.	0.8 kg	10	450



- · Greater comfort during transport. For easy waste collection.
- · Reinforced handles. Greater resistance.
- · Lightweight.



BLACK PLASTIC 13" 17 5/16" 2.4 Lb		
	BLACK PLASTIC BUCKET NO.3 (40	300
BUCKET NO.3 (40 88778 10 3 L.) HEAVY DUTY 33 CM 440 mm 1.1 kg		300

## Plastic tub №. 3 "Flextub" (40 l.)





- · Reinforced handles. Greater resistance.
- · Lightweight.

		REF	$\Box$ :			Å		$\square$	
PLASTIC TUB BLACK	COLOR №.	88773	13"	17 5/16"	40 I.	2.9 Lb	10	300	
3 (40 L.)		88//5	33 cm	440 mm	40 1.	1.3 kg	10	300	
PLASTIC TUB CREAM	4 COLOR №.	88723	13"	17 5/16"	40 I.	2.9 Lb	10	300	
3 (40 L.)		UU/2J	33 cm	440 mm	4U I.	1.3 kg	10	000	
PLASTIC TUB RED C	OLOR №.	88726	13"	17 5/16"	40 I.	2.9 Lb	10	300	
3 (40 L.)		00720	33 cm	440 mm	4U I.	1.3 kg	10	000	
PLASTIC TUB YELLO	W COLOR	88720	13"	17 5/16"	40 I.	2.9 Lb	10	300	
№. 3 (40 L.)		00720	33 cm	440 mm	4U I.	1.3 kg	10	000	
PLASTIC TUB BLUE	OLOR №.	88721	13"	17 5/16"	40 I.	2.9 Lb	10	300	
3 (40 L.)		00/21	33 cm	440 mm	40 1.	1.3 kg	10	300	
PLASTIC TUB GREEN	I COLOR №.	88728	13"	17 5/16"	40 I.	2.9 Lb	10	300	
3 (40 L.)		00720	33 cm	440 mm	40 1.	1.3 kg	10	000	
PLASTIC TUB PURPL	LE COLOR	88729	13"	17 5/16"	40 I.	2.9 Lb	10	300	
№. 3 (40 L.)		00727	33 cm	440 mm	40 1.	1.3 kg	10	000	
PLASTIC TUB PISTAC	HIO COLOR	88725	13"	17 5/16"	40 I.	2.9 Lb	10	300	
№. 3 (40 L.)		00723	33 cm	440 mm	₩ I.	1.3 kg	10	טטר	
PLASTIC TUB ORANG	GE COLOR	88724	13"	17 5/16"	4N I	2.9 Lb	10	3በበ	

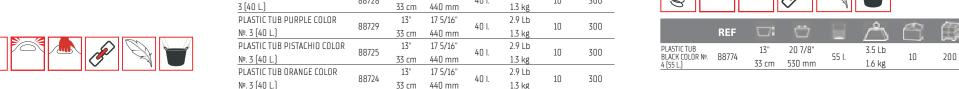
#### Plastic tub Nº. 4 "Flextub" [55 I.]





- · Greater comfort during transport. For easy waste collection.
- · Lightweight.







# SAFETY EQUIPMENT

Personal equipment for construction professionals



































# KNEE PADS, **ERGONOMIC SEAT AND CUSHION**

· Range of knee pads and ergonomic seat.











- · Useful for any task that requires kneeling for prolonged periods of time.
- · Ideal for much more comfortable installation of tiles and flooring in general in different phases of the installation: substrate preparation, installation, grouting and cleaning.
- · LARGE SUPPORT surface area for optimal STABILITY and COMFORT.
- · Double strap for keeping the knee pad tightly fitted to the leg at all times.
- · Avoids blocking of blood flow at the back of the knee.
- · Quick strap fastening.
- · In accordance with EN14404.
- · Performance level: 1.

	REF		Ħ
SET OF PROFESSIONAL KNEE PADS N	66957	6	192

#### **Knee cushion**





· Polyurethane cushion for protecting the knees.

· Its wide surface allows its use as a seat.

· Makes it easy to work on the floor without using knee pads.

65943

# Flex knee pads





- · Protection ergonomic flexible. Adjustable elastic band fastener.
- · Professional knee pads of high comfort.
- · Inner body soft materials suitable to the user,
- · Flexible and resistant outer shell.
- · Conforms to EN14404.
- · Protection level: 1

	REF	
FLEX KNEE PADS	81994	6

KNEE CUSHION



曲

 $\odot$ 

XX



- · Professional knee pads with ergonomic design. Highly comfortable.
- · Their design combines the use of hard materials to protect against impacts and uneven floors and soft materials adaptable to the user's anatomy on the inside.
- · Besides protecting the user's knees thanks to the silicone gel in their inside, their studied ergonomics gives them great stability, preventing ligaments and tendons fatigue.
- · Wide range of uses thanks to their design " two in one ":
- · Can be used together with the external rubber protection of great stability and resistance.
- $\cdot$  With the main body only, less bulky, which allows the knee to slide without problem over smooth surfaces.
- · They incorporate a double fastener, inferior and superior, easy adjustable.
- · Conforms to EN14404.
- · Protection level: 1.

	REF		Ħ
GEL DUPLEX KNEE PADS	81989	6	96









- · Ergonomic design professional and high comfort knee pads.
- · Its design combines the use of hard materials against impacts and uneven floors and soft materials therein, adapted to the user's anatomy.
- · In addition to protecting the user's knees through the use of silicone gel inside, its studied ergonomics provide them with great stability, preventing ligaments and tendons fatigue.
- · They incorporate two bands Neoprene closure.
- · Conforms to EN14404.
- · Protection level: 1.

	REF		
GEL COMFORT KNEE PADS	81998	6	96



- · Aluminum chassis high strength and stability.
- · Allows an ergonomic position of comfort.
- · Prevents injuries in knees and back.
- · Adjustable seat height and angle for optimum adaptation to each use.
- · Robust construction with 7 heavy duty wheels.
- · Includes tray for tools and accessories.
- · Ideal for flooring, parquet installation, cleaning and other operations on pavements tasks.
- · Replaceable ergonomic kneepads.
- · Maximum weight: 286 lb. (130 kg).

	REF		Ħ
SR-1 ERGONOMIC SEAT	81999	1	18





 $\odot$ 

XX

## White lens goggles



#### Ear protector



# SAFETY **EQUIPMENT**

 Safety equipment for building professionals.



- · Field of use: basic.
- · Mechanical resistance to high speed particles, low energy.
- · Extendable in length and vertically adjustable side pieces.
- · Anti-scratch and anti-fog.
- · UV Filter.
- · Comfortable and light.
- · Conforms to EN166 and EN170

	REF		
WHITE LENS GOGGLES	80918	12	1200



- · Comfortable and effective protection for high noise environments.
- · Conforms to EN352-1.

	REF	
EAR PROTECTOR	80903	6

## **Lumbar protector**
















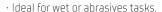




- · With vertical reinforcement in the lower-back area.
- · Side devices to adjust the pressure at the time of stress.
- · Available in 3 sizes: M, L and XL







- · For minimal risks only.
- · Made of 100% latex.
- · Conforms to EN420.

	REF	
LATEX GLOVES	20907	12



· Increases contact by 100% approx.

	REF	
SET OF SMOOTH SOLES	05985	18







# ACCESSORIES FOR CLEANUP AND MAINTENANCE

Products and accessories for cleaning and installing ceramic tile Cleaners and polishers









 $\odot$ 

# PRODUCTS FOR CLEANING

· 25 I. and 200 I. packages available on request, minimum order applies (400 I.)



 Product specially made for cleaning cement, mortar, tile cement and any limestone base substance. Also suitable for spot cleaning of efflorescence (salt) on brick walls, terraces or baked tiles etc...

	REF		
RC-10 CEMENT REMOVER 5 L. (ONLY AVAILABLE FOR SPAIN, FRANCE, UK, ITALY & CUBA)	22950	2	
RC-10 CEMENT REMOVER 200 L. CONT. (MINIMUM ORDER QUANTITIES 400L.)	22906	1	2





RC-20 General Purpose Cleaner





 Product for spot cleaning cement, mortar and any kind of chalky substance based on those materials having metallic elements incorporated. For cleaning areas which have metallic elements in the vicinity (shower screens, taps, etc.) It's special formulation is designed to minimise the risk of damage to metals and prevent the formation of corrosive vapours.

	REF	
RC-11 CEMENT REMOVER (METAL SAFE) 5 L. (ONLY AVAILABLE FOR SPAIN, FRANCE, UK, ITALY & CUBA)	22951	2



 Product for cleaning the most common surfaces (ceramic tiles, porcelain tiles, terracotta, brick, etc.) It's specially designed formula provides high effectiveness on cleaning grease and oil stains from both animal and vegetable origin. It is also effective for removing remains of old wax.

	REF	
RC-20 GENERAL PURPOSE CLEANER 200 L. (MINIMUM ORDER QUANTITIES 400L.)	22970	1



XX









· High quality water & oil repellent product, suitable for protection against all types of stains (both water and oil based) on surfaces of medium to high porosity such as baked clay, brick, concrete, natural porous unpolished stone, etc. Can be applied both indoors and outdoors.

	REF		Ħ
RP-50 STAIN PROTECTOR POROUS SURFACES 25 L. (MINIMUM ORDER QUANTITIES 400L.)	22967	1	12



· High quality water & oil repellent product, suitable for protection against all types of stains (both water and oil-based) on low porosity surfaces such as porcelain tiles, glazed tiles, polished marble, polished granite & polished terrazzo etc. It can be applied both indoors and outdoors.

	REF		
RP-51 STAIN PROTECTOR 25 L. (MINIMUM ORDER QUANTITIES 400L.)	22987	1	12

RW-71 Low Porous Surface Wax



**RO-81** Cristallizer





· Self-shining, water based liquid wax designed to create a high gloss look on low porosity surfaces such as polished marble, travertine, polished terrazzo & slate etc. Once applied, it provides high resistance to traffic and polishing isn't required.

	REF		Æ
RW-71 LOW POROUS SURFACE WAX 25 L. (MINIMUM ORDER QUANTITIES 400L.)	22989	1	12



· For use to crystallize natural and polished artificial stone surfaces(marble, terrazzo, hydraulic mosaic). For use with rotary machine which helps to achieve the ideal conditions of temperature and pressure. Its special formulation gives this type of flooring a spectacular shine.

	REF		
RO-81 CRISTALLIZER 5 L. (ONLY AVAILABLE FOR SPAIN, FRANCE, UK, ITALY & CUBA)	22957	2	-
RO-81 CRISTALLIZER 25 L. (MINIMUM ORDER QUANTITIES 400L.)	22965	1	12
RO-81 CRISTALLIZER 200 L. (MINIMUM ORDER QUANTITIES 400L.)	22972	1	2



#





























##



















# SPONGES, FLOATS AND **PADS**

 Complete range of sponges and grout floats for cleaning and protection of tiles.





- · PLUS models have cuts for increased drag on the dirt.
- · Ref. 20905 and 20906 available in Palbox.


	REF	₽	<b>(A)</b>	•		
SUPERPRO SPONGE	20905	8x5 1/8x2 3/4" 20x13x7 cm	1	2	24	384
SUPERPRO SPONGE PLUS	20917	8x5 1/8x2 3/4" 20x13x7 cm	1	2	24	288
SWEEPEX SUPERPRO SPONGE	20928	7x4x2 3/4" 18x10x7 cm	3	3	24	384
SWEEPEX SUPERPRO SPONGE PLUS	20932	7x4x2 3/4" 18x10x7 cm	3	3	24	384
MIXED SUPERPRO SPONGE	20906	8x5 1/8x2 3/4" 20x13x7 cm	4	2	24	288
MIXED SUPERPRO SPONGE PLUS	20918	8x5 1/8x2 3/4" 20x13x7 cm	4	2	24	288
MIXED SWEEPEX SUPERPRO SPONGE SPECIAL FOR JOINTS	20992	7x4x2 3/4" 18x10x7 cm	4	3	24	288
EPOXY CELLULOSE SUPERPRO SPONGE	22928	6 11/16x4x1 9/16" 17x10x4 cm	4	4	12	792
MIXED EPOXY CELLULOSE SUPERPRO SPONGE	22929	6 11/16x4x1 15/16" 17x10x5 cm	4	4	10	640



Ref. 22928







- · Polyurethane sponges.
- · HIDRO models are highly absorbent.

	REF	$\Leftrightarrow$	á	҈		Æ
STANDARD PRO	24966	6 11/16x4x2 3/4"	٦.	1	74	720
SPONGE	24700	17x10x7 cm	2	1	24	720
HIGH ABSORPTION	24967	6 11/16x4x2 3/4"	7	7	74	720
HIDRO PRO SPONGE	2470/	17x10x7 cm	3	٥	24	120

## **Sponge Float SUPERPRO**





- $\cdot$  Floats with SUPERPRO sponge for grout cleaning and finishing.
- · PLUS model has cuts for increased performance in wiping away dirt.

	REF		҈	á		餫
SPONGE FLOAT	20924	11 1/16x7 11/16x1"	1	2	10	180
SUPERPRO	20724	28x19.5x2.5 cm	1		10	100
SPONGE FLOAT	20908	11 1/16x7 11/16x1"	1	7	10	180
SUPERPRO PLUS	20908	28x19.5x2.5 cm	1	2	10	180

### Replaceable Superpro Sponges 12" x 5 11/32" (30x13,5cm)



##

(o)

XX







- · Float sponges for cleaning and finishing tile and grout jobs. Interchangeable sponges adaptable to the ergonomic handle. (Ref 22912) and secure attachement to other brands.
- · Sponges available with different levels of absorption and resistance to abrasion. Comfortable and secure attachement system.
- · PLUS models have cuts for increased drag on the dirt.

	REF	\$	<b></b>	á		Æ
FLOAT WITH REPLACEABLE SUPERPRO SPONGE	22900	12x5 5/16x1 9/16" 30x13.5x4 cm	1	2	10	180
FLOAT WITH REPLACEABLE SWEEPEX SUPERPRO SPONGE	22916	12x5 5/16x1 9/16" 30x13.5x4 cm	3	3	10	180
REPLACEABLE SUPERPRO SPONGE	22910	12x5 5/16x1 9/16" 30x13.5x4 cm	1	2	10	320
REPLACEABLE SUPERPRO SPONGE PLUS	22918	12x5 5/16x1 9/16" 30x13.5x4 cm	1	2	10	320
REPLACEABLE EPOXY CELLULOSE SUPERPRO SPONGE	22932	12x5 5/16x1 3/16" 30x13.5x3 cm	4	4	10	
REPLACEABLE SWEEPEX SUPERPRO SPONGE	22922	12x5 5/16x1 3/16" 30x13.5x3 cm	3	3	10	320
REPLACEABLE SWEEPEX SUPERPRO SPONGE PLUS	22914	12x5 5/16x1 9/16" 30x13.5x4 cm	3	3	10	320

## **Sponge Float PRO**







### **CELLULOSE**

#### **ABRASIVE**





- · Polyurethane foam floats with high absorption.
- The PLUS model has slits for increased performance drag dirt.

	REF		á	<b></b>		簱
SPONGE FLOAT PRO	24974	11 1/16x5 1/2x1 3/16" 28x14x3 cm	3	3	10	240
SPONGE FLOAT PRO PLUS	24988	11 1/16x5 1/2x1 3/16" 28x14x3 cm	3	3	10	240












Absorption level



Resistance to abrasion.

SWEEPEX® is a registered trade mark.



# Handle for interchangeable Superprosponges and foams

# Rubber foam SUPERPRO float replacements





- · Adaptable to 12" x 5 11/32" (30 x 13.5 cm).
- $\cdot$  And 13 13/32" x 6 3/4" (34 x 17 cm). SUPERPRO sponges and foam replacements.

	REF	
HANDLE FOR INTERCHANGEABLE SPONGES AND FOAMS	22912	10



- · Rubber foam sponges basis for finishing and final cleanings, adaptable to ergonomic handle (Ref. 22912).
- · Available with different hardness and abrasiveness rubberfoam.

	REF	₽		
REPLACEMENT RUBBER FOAM BIG CELL	77974	12x5 5/16x3/8"	10	
SOFT-L SUPERPRO	22724	30x13.5x1 cm	10	

### Rubber foam plastic handle SUPERPRO floats







- · For surface finishing and final cleaning.
- · Ergonomic plastic handle.
- Different types of rubber foam and hardness, depending on the type of finish.

	REF			
RUBBER FOAM BIG CELL SOFT-L SUPERPRO	0 72985 10x4 5/16x9/16"		6	540
FLOAT	72703	25x11x1.5 cm	0	340
RUBBER FOAM MEDIUM CELL SOFT-M	72986	10x4 5/16x9/16"	6	540
SUPERPRO FLOAT	72700	25x11x1.5 cm	0	340
RUBBER FOAM SMALL CELL HARD-S	72988	10x4 5/16x9/16"	4	540
SUPERPRO FLOAT	12700	25x11x1.5 cm	6	340



##

(o)

××





	REF			Æ
COARSE RUBBER FOAM PRO FLOAT 11 1/32" X 5 1/2" (28 X 14 CM.)	24971	11 1/16x5 1/2x13/16" 28x14x2 cm	10	360
FINE RUBBER FOAM PRO FLOAT 11 1/32" X 5 1/2" (28 X 14 CM.)	24973	11 1/16x4 3/4x13/16" 28x12x2 cm	10	360



- · Large area reinforced base.
- · Especially for use with PLUS RUBICLEAN SUPERPRO washboy.
- · Handle included (Ref.70904).
- · Polyurethane Sponge.

	REF	₽		Ó		Ħ	
SWEEPEX SUPERPRO SPONGE WITH BASE FOR WASHBOY	20914	13 3/8x6 11/16x1 15/16" 34x17x5 cm	3	3	1	168	
REPLACEMENT SWEEPEX SUPERPRO SPONGE WITH BASE FOR WASHBOY	20919	13 3/8x6 11/16x1 15/16" 34x17x5 cm	3	3	1		

### Float with 10" (25 cm.) SUPERPRO pads





- Float with three different roughness replaceable pads; soft (red), medium (blue) and hard (brown).
- · Float with three very stuff pads (white).
- · 3 sets of pads: very soft (white), soft (red), medium (blue) and hard (brown)
- · Available set of 3 pads of different roughness: soft (red), medium (blue) and hard (brown).

	REF	<b>₽</b>	
FLOAT + 3 MIXED PADS	20900	10x4x1" 25x10x2.5 cm	1
FLOAT + 3 VERY SOFT PADS	20944	10x4x1" 25x10x2.5 cm	1
3 PADS REPLACEMENT SET - VERY SOFT	20971	10x4x1" 25x10x2.5 cm	1
3 PADS REPLACEMENT SET - MEDIUM	20973	10x4x1" 25x10x2.5 cm	1
3 PADS REPLACEMENT SET - HARD	20974	10x4x1" 25x10x2.5 cm	1
3 PADS REPLACEMENT SET - SOFT/MEDIUM/HARD	20902	10x4x1" 25x10x2.5 cm	1







· To clean ceramic surfaces and other materials.

REF		
24975	9 7/16x4 3/4x3/8"	10
	IVE	9 7/16x4 3/4x3/8"







**(** 





- · Plastic washboy, lightweight and high resistance.
- · Equipped with 3 spiral rollers for further draining.
- · Includes wheels and carrying handle.
- · Capacity: 5.3 gl (24 I).
- · Useful capacity: 2.2 gl (10 l).
- Dimensions: 20 7/8" x 11 1/32" x 14 9/16" [53 x 28 x 37 cm].
- $\cdot$  Supplied assembled and in 1 unit box.

	REF		
RUBICLEAN TRIPLE SUPERPRO WASHBOY	21995	1	18



- · Lightweight, strong plastic bucket.
- · Lower grate level. Requires less water. More lightweight.
- · Removable rollers. Easier cleaning.
- · Metal reinforcement on the rollers. Greater resistance.
- · Capacity 24 litres.

	REF		$\square$
RUBICLEAN EASYPRO WASHBOY	21945	4	24

## **RUBICLEAN SUPERPRO**











- · Plastic washboy, light and heavy duty, with two squeeze rollers and separation-decantation system of sewage.
- · Includes wheels and carrying handle.
- · Capacity: 5.3 gl. (24 I).
- · Useful capacity: 4.2 gl (19 l).
- · Dimensions: 20 1/2" x 10 5/8" x 12" (52 x 27 x 30 cm).
- · Supplied assembled and in 1 unit case.
- · Available in Palbox of 10 units (Ref. 69964).

	REF		
RUBICLEAN SUPERPRO WASHBOY	21998	1	18



- · Plastic washboy with two squeeze rollers.
- · Wheels built into the base.
- · Capacity: 5.3 gl. (24 I).
- · Useful capacity: 3.7 gl. (17 l).
- · Dimensions: 20 1/2" x 10 5/8" x 10 1/4" (52 x 27 x 26 cm).
- · Supplied assembled and in 1 unit case.
- · Available in Palbox of 12 units (Ref. 69948).

	REF		Ħ
RUBICLEAN PRO WASHBOY	25949	1	18



XX



##

<u></u>

Ċ



- · Consisting of:
- · RUBICLEAN SUPERPRO washboy (Ref. 21998).
- · Sponge float SUPERPRO (Ref. 20924).
- · Termoflex rubber grout float SUPERPRO (Ref. 65976).

	REF		
RUBICLEAN SUPERPRO 2 SET	69915	1	18



- · Consisting of:
- · RUBICLEAN PRO washboy (Ref. 25949).
- Sponge float PRO (Ref. 24974).
   Grout float PRO 11"x5"x13/32" (28x14x1cm) (Ref. 24969).

	REF	8	
RUBICLEAN PRO 1 SET	68902	1	18



- · Consisting of:
- · RUBICLEAN PRO washboy (Ref. 25949).
- · Float with replaceable SWEEPEX SUPERPRO sponge (Ref.
- Rubber grout float SUPERPRO (Ref. 65971).
  45° Notched trowel 11" (28 cm) 13/32"x13/32" (10x10) (Ref.

	REF		
RUBICLEAN PRO 2 SET	69949	1	18



# **RUBILIM**



RUBI

##

(o)

Powerful and versatile Cleans, polishes, brightens, grout, crystallizes, and waxing by changing the accessory.



 $\epsilon$ 





- · 3 working speeds: 60, 120, 180 r.p.m.
- · IP
- · Handles high strength aluminum with rubber coating.
- · With instant soft start and stop, maintains a large performance cleaning, polishing floors and crystallized.
- · Handlebar locking system.
- · Rubber wheels placed in external position for stability.
- Band incorporates neutral color bumpers to avoid staining the walls.
- · Electric cord; 33 ft. (10 m.).
- $\cdot$  Includes Polypropylene brush (Ref. 60970) and liquid tank of 2.9 gl. (13 l.).





XX

2 cv/hp

# **ACCESSORIES FOR ROTARY CLEANING**

· Rotating machines with a wide range of accessories for cleaning and paving treatments.



· General cleaning.

	REF	
POLYPROPYLENE BRUSH 20" (50 CM.)	60970	1



· For cleaning delicate surfaces and shining of waxes.

	REF	
NATURAL FIBRE BRUSH 20" (50 CM.)	60979	1

Carborundum brush





· Special carborundum & polyamide brush for very aggressive cleaning.

	REF	
CARBORUNDUM BRUSH 20" (50 CM.)	61921	1

Weight set for RUBILIM-N



- · Two weights of 28.6 lb. (13 kg) in total, adaptable to RUBILIM-40-NDS and RUBILIM 50-NDS.
- To maximise efficiency for polishing and crystallisation.

	REF	
WEIGHT SET FOR RUBILIM-N	61969	1





##



















































 $\cdot$  Best performance 10,750 Sq. ft. (1000 m2) recommended the simultaneous use of 4 units. Use with support 60954 or 60974. 60 [green/ very abrasive), 120 (black/abrasive), 220 (orange/medium), 400 (brown/ soft), 800 (white/very soft)

	REF	
DIAMONDIZED STRIP - GRAIN 60	61902	4
DIAMONDIZED STRIP - GRAIN 120	61903	4
DIAMONDIZED STRIP - GRAIN 220	61904	4
DIAMONDIZED STRIP - GRAIN 400	61905	4
DIAMONDIZED STRIP - GRAIN 800	61906	4



· Base to adapt pads, diamond strips and steel wool.

	REF	
PAD HOLDER 20" (50 CM.)	60974	1

## Very abrasive pad






















· For standard floors and deep cleaning.

	REF	
ABRASIVE PAD 20" (50 CM.)	60976	5



· To be used in marble and other soft surfaces.

	REF	
SOFT PAD 20" (50 CM.)	60977	5



#### Steel wool



## Frankfurt abrasive stone Superpro support





· For wax applying and cleaning delicate floors.

	REF	
VERY SOFT PAD 20" (50 CM.)	60978	5



- · To crystallize surfaces of natural stone and terrazzo.
- · No.1 for delicate surfaces.
- · No. 2 for normal surfaces.
- Packaging: Bag of 4 coils of 5.5 lb. (2.5 kg).Necessary to use CRYSTALLIZER liquid.

	REF	
STEEL WOOL №1	61916	1
STEEL WOOL №2	61914	1



· Support that allows the setting of 4 stones to polish type "Frankfurt".

	REF	
FRANKFURT ABRASIVE STONE SUPPORT 20" (50 CM.)	60965	1



























# PAL BOX AND DISPLAYS

Index by references







# **PAL BOX AND DISPLAYS**

 Product display units for placement of product at selling point.







· Dimensions: 23" x 15" x 47" [60 x 40 x 120 cm].

	REF		Œ
SUPERPRO SPONGE PALBOX	69955	1	4



- · Contains x135 units or ref. 20906.
- · Dimensions: 23" x 15" x 47" [60 x 40 x 120 cm].

	REF	
MIXED SUPERPRO SPONGE PALBOX	69957	1





##
























- · Contains x160 units of ref. 24967.
- $\cdot$  Dimensions: 23" x 15" x 42" (60 x 40 x 105 cm).

	REF	
HIDRO PRO SPONGE PALBOX	69979	1





- · It contains:
- · 20 DELTA Levelling System kits.
- · Measurements: 60 x 40 x 105 cm.

	REF		Œ
DELTA LEVELLING SYSTEM 1MM PAL BOX (20 UN.)	03917	1	2
DELTA LEVELLING SYSTEM 1,5MM PAL BOX (20 UN.)	03918	1	2
DELTA LEVELLING SYSTEM 2MM PAL BOX (20 UN.)	03919	1	2





- · Washboys are NOT supplied assembled.
- · Dimensions: 22" x 12" x 42" (56 x 31 x 109 cm).

	REF	
RUBICLEAN SUPERPRO TRAY PALBOX	69964	1



























## **General Display Stand**








mays and sherves are optional.		
	REF	
GENERAL DISPLAY 40" X 89" (100CM X 225CM)	90311	1
GENERAL DISPLAY 25" X 89" (65CM X 225CM)	90312	1
GENERAL DISPLAY 40" X 89" (100CM X 40CM) SHELF	90570	1
GENERAL DISPLAY 40" (100 CM.) TRAY	90606	1
GENERAL DISPLAY 25" X 89" (65CM X 40CM) SHELF	90571	1
GENERAL DISPLAY 25" (65 CM.) TRAY	90607	1

# **DISPLAYS**

 Various display units to show RUBI products, optimizing space available and helping to promote sales.





##




















· Contains x12 units of ref. 25949 · Washboys are NOT supplied assembled.





Rubiclean Pro

Washboy

RUBI

### **Display for Manual Tile Cutters**



• Display stand to hold two mixers and various mixing paddles.

9 1		
	REF	
DISPLAY FOR MIXERS	90301	1



· Capacity to display 3 manual tile cutters.

	REF		
DISPLAY FOR MANUAL	90305	1	4
CUTTERS.	70303	1	0

## **Display for 4DRILL bits**



- Desktop dispenser display with six hooks for hanging 4DRILL bits of different diameters.
- · With front bar and key locking for anti-theft security.

	REF	
DISPLAY FOR 4DRILL BITS	91907	1

## Display for EasyGres drill bits



· Table top display for Easy Gres sets and drill bits of various diameters.

	REF	
DISPLAY STAND FOR EASYGRES DRILL BITS	90176	1

## Display for Rubi scoring wheels



· Table top display for various scoring wheels.

	REF	
DISPLAY STAND FOR SCORING WHEELS	90177	1

##

(o)

XX



(o)

# **INDEX BY REFERENCE**

REF	PAG
01900	57
01901	58
01903	57
01906	55
01907	56
01945	55
01946	55
01947	56
01948	56
01949	55
01950	56
01958	55
01750	56
01960	60
01900	57
01992	57
01993	57
01995	58
01996	58
02000	193
02001	193
02002	193
02030	192
02031	192
02036	194
02063	195
02123	195
02124	195
02125	195
02127	195
02130	195
02132	195
02135	195
02279	195
02396	195
02397	195
02839	203
02840	203
02841	203
02842	203
02843	203
02844	203
02845	203
02846	203
02850	203
02851	203
02852	203
02853	203
02854	203
02855	203

REF	PAG
02856	203
02857	203
02858	203
02859	194
02860	194
02861	194
02862	194
02864	194
02866	203
02867	203
02868	203
02869	203
02870	203
02890	201
02891	201
02892	201
02893	201
02894	201
02895	201
02901	193
02902	193
02903	193
02904	194
02905	194
02703	192
02912	192
02923	195
02725	195
02724	195
02720	193
02731	201
02947	199
02947	199
02949	199
02950	195
02951	195
02952	193
02953	193
02954	193
02972	193
02973	193
02974	193
02980	199
02981	199
02982	199
02989	201
02992	199
03900	201
03901	203

03913

203

REF	PAG
03914	203
03915	203
03917	249
03918	249
03919	249
03929	203
03930	203
03931	203
03932	203
04904	130
04909	130
04910	127
04911	127
04912	127
04913	127
04914	127
04915	127
04916	127
04917	127
04918	129
04919	130
04920	129
04720	129
04721	129
04722	129
04723	129
04724	130
04727	130
04929	130
04929	126
04963	129
04964	126
04965	126
04968	126
04970	129
04971	129
04972	129
04973	129
04974	129
04975	129
04976	129
04977	129
04981	129
04992	126
04995	126
05917	136
05918	136
05919	136
05920	136
05921	137

PAG
137
128
128
128
128
128
128
128
130
130
130
130
130
130
130
130
180
100
100
131
130
130
130
130
230
127
127
127
127
127
127
170
35
37
35
37
60
60
35
37
35
37
50
45
45
45
33
33
33

REF	PAG
14944	49
14945	49
14946	49
14947	49
14948	49
14975	43
14976	43
14977	43
14980	41
14981	41
14982	41
14985	43
14986	43
14987	43
14988	41
14989	41
14990	41
15749	61
15901	47
15902	47
15903	47
15904	47
16946	107
16956	106
16957	107
16958	107
16984	107
16985	107
17905	31
17906	31
17909	29
17915	29
17921	29
17951	27
17952	27
17953	27
17954	27
18819	76
18827	76
18841	76
18910	76
18913	70
18914	58
18917	70
18919	78
18920	39
18921	39
18922	39
18923	39
18934	77
10/51	,,

REF	PAG
18935	77
18936	75
18948	79
18959	69
18972	39
18974	39
18975	39
18980	61
20900	239
20902	239
20905	236
20906	236
20907	230
20908	236
20914	239
20917	236
20918	236
20919	239
20924	236
20928	236
20932	236
20944	239
20971	239
20973	239
20974	239
20774	236
21945	240
21995	240
21998	240
22900	237
22906	
	234
22910	237
22912	238
22914	237
22916	237
22918	237
22922	237
22924	238
22928	236
22929	236
22932	237
22950	234
22951	234
22957	235
22965	235
22967	235
22970	234
22972	235
22987	235
חחחבר	775



XX

# **INDEX BY REFERENCE**

REF	PAG
24949	148
24956	97
24958	148
24966	236
24967	236
24968	170
24969	170
24971	239
24973	239
24974	237
24975	239
24984	51
24985	51
24986	148
24988	237
24994	150
24995	150
24996	150
24998	150
25900	164
25901	164
25902	164
25903	164
25905	164
25906	164
25907	164
25910	113
25912	118
25913	118
25915	112
25916	112
25917	113
25918	113
25925	97
25926	97
25927	97
25934	118
25938	112
25940	148
25942 25943	148
	149
25944	148
25945	97
25946	153
25949	240
25955	52
25956	52
25963	97
26965	145
26966	145

31939

REF	PAG	REF
31964	116	37258
31965	116	37314
31966	120	37316
31967	120	37318
31969	120	37320
31972	115	37520
31973	115	38211
31974	138	38416
31975	115	45910
31978	115	45911
31979	138	45915
31980	113	45916
31982	113	50903
32908	115	50917
32932	115	50921
32933	115	50936
32934	117	50937
32935	117	50938
32936	117	50939
32940	112	50944
32971	117	50947
32972	117	50953
32974	117	50956
35518	165	50957
35520	165	50958
35937	205	50959
35938	205	50962
35939	205	50964
35940	205	50994
35941	205	50996
35942	205	50998
35943	205	50999
35944	205	51901
35945	205	51902
35946	205	51903
35947	205	51904
35948	205	51908
35949	205	51910
35950	205	51914
35951	205	51915
35952	205	51916
35953	205	51927
35954	205	51957
35955	205	51959
35956	205	51961
35957	205	52905
35964	205	52906
35965	205	52915
37116	166	52916
Z7110	166	F2017

REF	PAG
37258	166
37314	166
37316	166
37318	166
	166
37320	
37520	167
38211	167
38416	167
45910	96
45911	96
45915	96
45916	96
50903	129
50917	127
50921	131
50936	127
50937	131
50938	127
50939	104
50944	131
50947	131
50953	71
50956	105
50957	105
50958	105
50959	105
50962	108
50964	109
50994	105
50996	127
50998	109
50999	109
51901	73
51902	73
51903	73
51904	73
51908	131
51910	101
51710	100
51915	100
51916	100
	100
51927	
51957	71
51959	71
51961	71
52905	85
52906	85
52915	85
L 1014	UE

REF	DAC
52918	<b>PAG</b> 85
52919	85
52920	87
52922	87
52930	
52934	87
	87
52940 52942	87
	87
52944	87
52945	87
52960	89
52961	89
52962	89
52970	89
52971	89
52972	89
54822	101
54844	101
54911	93
54913	93
54914	93
54918	70
54933	91
54934	91
54935	91
54974	95
54975	95
54976	95
54977	95
54991	100
54993	100
54994	101
54998	91
54999	101
55903	95
55905	95
55906	95
55907	95
55938	95
55939	95
55941	91
55942	91
55943	91
56940	99
56948	99
57991	100
58850	102
58851	102
58852	102
50052	102

DEE	DAC
<b>REF</b> 58854	<b>PAG</b> 102
58856	102
58863	102
60202	154
60265	154
60965	245
60970	243
60974	244
60975	244
60976	244
60977	244
60978	245
60979	243
60991	176
60993	192
60994	192
60996	161
60997	161
60998	176
61902	244
61903	244
61904	244
61905	244
61906	244
61914	245 245
61921	243
61969	243
61974	141
61975	141
61976	141
61977	141
62969	242
62970	140
62971	140
62972	140
62973	140
62974	140
62975	140
62976	140
62977	141
62986	141
65450	172
65900	178
65904	178
65905	178
65907	173
65908	178
65919	172
65925	61
UJ72J	UI



#

























# **INDEX BY REFERENCE**

REF	PAG
65926	62
65931	153
65933	153
65934	153
65935	171
65939	153
65940	180
65942	177
65943	228
65946	180
65950	160
65951	163
65952	62
65954	171
65957	173
65958	160
65959	160
65960	160
65962	173
65963	173
65966	163
65967	163
65968	163
65970	170
65971	170
65972	170
65973	170
65975	170
65976	170
65980	186
65981	186
65982	160
65983	160
65984	160
65985	160
65988	160
65989	160
65990	186
66810	176
66811	176
66812	176
66813	176
66900	178
66904	179
66905	178
66906	178
66907	178
66910	178
66924	180
11000	70

PAG	REF
175	7290
175	7290
175	72910
78	7291
228	7291
241	72919
127	7294
241	7295.
250	7295
241	7296
248	7296
248	7298
249	7298
249	7298
172	7298
172	7390
171	7391
183	73912
183	7391
183	7391
183	7397
176	7493
177	7493
177	74938
177	74941
62	7494
192	7494
191	7494
182	7494
182	7498
182	7498
182	7498
171	7501
161	7501
161	75418
161	75421
161	7590
161	7590
169	7590
169	7590
169	7590
181	7591
154 154	7592 7592
	7592
62	7592
185	
173	7594 7594
171	7595
162	7595
162	/595


PAG	REF	PAG
162	75957	161
162	75958	161
162	75959	161
162	75962	160
160	75965	181
162	75970	161
176	76808	165
176	76809	165
152	76904	151
173	76905	151
173	76907	151
78	76917	153
238	76918	153
238	76919	153
238	76920	190
172	76922	190
172	76923	190
172	76924	190
172	76926	190
172	76927	190
160	76929	190
162	76930	190
162	76931	190
162	76932	190
162	76933	190
	76934	190
162 162	76935	190
		191
160 160	76937 76938	191
162	76939	191
162	76940	153
162	76941	151
165	76942	151
165	76943	151
165	76945	152
165	76946	152
191	76947	162
191	76970	152
191	76971	152
191	76972	152
191	76973	152
165	76974	152
163	76975	152
163	77116	166
177	77118	166
163	77258	166
163	77268	166
163	77314	166
161	77316	166
161	77318	166

REF	PAG
77320	166
77418	167
77923	162
79050	167
80903	230
80913	230
80914	230
80918	230
80933	177
81989	229
81994	228
81998	229
81999	229
82960	184
82961	184
82963	184
82964	184
82980	183
82986	182
83942	61
83992	169
83993	169
83998	169
83999	169
84924	169
84925	169
88511	213
88513	213
88514	212
88515	212
88516	213
88517	213
88519	213
88520	213
88522	212
88523	213
88570	220
88715	212
88720	212
88721	225
88723	225
88724	225
88725	225
88726	225
88728	225
88729	225
88760	210
88765	210
88770	224

REF	PAG
88772	224
88773	225
88774	225
88775	224
88776	224
88778	225
88804	214
88811	208
88813	209
88814	208
88900	217
88901	217
88902	217
88903	218
88904	218
88906	222
88907	218
88911	222
88912	221
88913	221
88914	221
88915	223
88916	223
88922	214
88924	215
88927	215
88928	215
88929	219
88931	219
88932	219
88934	220
88936	220
88937	216
88938	216
88941	214
90176	251
90177	251
90301	251
90305	251
90311	250
90312	250
90570	250
90571	250
90606	250
90607	250
91907	250
7170/	7.31

XX

## SYMBOLOGY AND CERTIFICATIONS



Ergonomic

**O**nergy

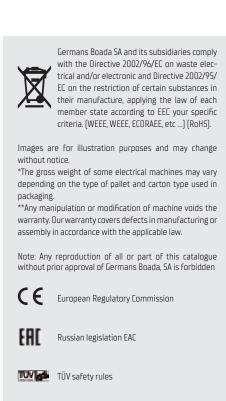
Energy

strokes Length Width Height

[machine overall

dimensions)

Bottom diameter









TNO innovation

SRT: Ref. 92295



# RUBIC BENTER AND DISCOVER ALL OF THE ADVANTAGES



FREE EXTENDED WARRANTY



**TURN YOUR TOOLS INTO MONEY** 



**EXCLUSIVE PROMOTIONS AND NEWS** 



FREE PASSES TO TRADE EXHIBITIONS AND EVENTS



RUBI PRODUCTS CERTIFIED TRAINING



**EXCLUSIVE CONTESTS AND DRAWS FOR MEMBERS** 

#### **GERMANS BOADA S.A.**

#### **Barcelona**

Pol. Can Rosés, Avda, Olimpíades 89-91, P.O. BOX 14 08191 Rubí (Barcelona) SPAIN

T. 34 936 80 65 00

F. 34 936 80 65 01

gboada@rubi.com

#### Madrid

c/Thomas Edison, 4 Bloque 2 Planta 1 Oficina 2110 28521 Rivas Vaciamadrid SPAIN T. 34 914 99 48 63

F. 34 914 99 48 70

gboada.madrid@rubi.com

#### Servicio Postventa

aftersales@rubi.com

rubi.com f 🕞 🍏 🧿 in















#### **RUBI PORTUGAL**

Rua da Ribeira de Eiras, S/N, Armazém B Ponte de Eiras 3020-324 Coimbra - PORTUGAL T. 351 239 492 430 F. 351 239 492 431

#### **RUBI FRANCE S.A.R.L.**

Immeuble Oslo 19 Avenue de Norvège 91953 LES ULIS - FRANCE T. 33 1 69 18 17 85 F. 33 1 69 18 17 89 rubifrance@rubi.com

#### **RUBI TOOLS USA Inc.**

3980 W 104th St Suite 6, Hialeah, FLORIDA 33018 USA P.13057159892 F. 1 305 715 9898 rubitools.usa@rubi.com

#### **RUBI CANADA**

Anjou, QC H1J 2T4 P. 1866 898 7924 F. 1305 715 9898

#### **RUBI ROSSIA**

моб. +7 903 153 30 46 тел.: +34 936806500 факс: +34 936806501 rubirossia@rubi.com

#### **RUBI TÜRKIYE**

Demir Makine Ticaret Ve Sanayi Ltd. Sti. Emekyemez Mah. Tersane Cd. No.114 Karaköy / İstanbul - Türkiye - Turkey T. (212) 237-2224 F. (212) 237-2252

#### **RUBI DEUTSCHLAND GmbH**

Krahnendonk 89 41066 Mönchengladbach T. 49 (0) 2161 478 12 60 F. 49 (0) 2161 478 12 69

#### **RUBI BENELUX BV.**

Weidehek, 70 LU 4824 AS BREDA NEDERLAND F. 31 (0) 76 57 20 190

#### Suzhou Rubi Technologies Co., Ltd.

rubibenelux@rubi.com

Block 2, No.86, Tinghe Road, SIP, Suzhou City, Jiangsu Province, China Zip Code: 215121 中国江苏省苏州工业园区亭和路86号2号厂房 苏州瑞比机电科技有限公司 邮政编码: 215121 Tel: 86 512 66626100

#### ITALIA

T. 800 788278 F. 800 788279 commerciale@rubi.com

#### **RUBI INDIA**

Andheri Kurla Road, Andheri (East) Mumbai-400059, India. T. +91 22 67587457 60

#### **RUBI MAROC**

Indusmat S.A.R.L 1075, Bd. Mohamed VI Rés, Fath Zhar MAGASIN: 103 - Casablanca Maroc - Morocco T. +212 22.37.80.22 F. +212 22.97.80.49 rubimaroc@rubi.com

#### RUBI UK LTD.

Ferry Lane Rainham, Essex RM13 9BP - UNITED KINGDOM P. 44 (0) 1708559609 F. 44 (0) 1708553813

#### RUBI POLSKA Sp. z o.o.

ul. Karczunkowska 43 02-871 Warszawa POLSKA T. +48 (0) 226 44 51 61 F. +48 (O) 226 44 58 45 rubipolska@rubi.com

#### GERMANS BOADA MEXICO SA DE CV.

Av. Industria Moderna #2001 Bodega 82, El Cerrito, CP 76240 El marqués, QRO T: +52 55 5592 5386 mexico@rubi.com

#### **RUBI COLOMBIA**

#### RUBI CHILE

Los Militares # 5620, Oficina 1503

#### **RUBI MIDDLE EAST**

P.O. Box 507070, Unit 08A, Level 7, Al Fattan Currency House-Tower 1, Dubai IFC, Dubai, United Arab Emirates

